



## **FEATURES**

- All-welded stainless steel construction
- Glass sealed, MS type connector (MIL-C-5015)
- Shock and vibration tolerant
- Captive core eases installation (optional)
- High temperature version available (200°C)
- Calibration certificate supplied with each unit
- Right angle (HCA-RA) version available

## **APPLICATIONS**

- Harsh industrial environments
- Submersible (with appropriate connector)
- Pressure vessels
- Corrosive liquid and vapor areas (check materials)
- Mild radiation areas
- Turbine valve

# **HCA & HCA-RA SERIES**

# Hermetically Sealed AC LVDT

#### **SPECIFICATIONS**

- ◆ Hermetically sealed, all welded
- Stainless steel housing
- MS type connector, glass sealed
- Axial or radial electrical connection
- IEC IP68 rating to 1,000 PSI [70 bars]
- Stroke ranges from ± 0.05 to ±10 inches
- AC operation from 400Hz to 10kHz
- Double magnetic shielding
- Through bore design (HCA-RA version)

The HCA and HCA-RA Series hermetically sealed LVDTs provide premium performance in harsh industrial environments. Impervious to dirt, water, steam, and corrosive liquids/vapors compatible with its materials, the HCA/HCA-RA all-welded stainless steel construction withstands external pressures up to 1,000 PSI [70 bars]. Double magnetic shielding offers excellent protection from external electromagnetic fields.

The HCA/HCA-RA Series can be configured with a number of standard options. A high temperature operation (200°C) model, HCA-T is also available. The HCA/HCA-RA is compatible with the full line of Measurement Specialties LVDT signal conditioners.

The HCA-RA version adds the convenience of a radial connector termination. This feature decreases the required installation space, while also allowing debris to harmlessly pass through the 'open-ended' bore.

Like in most of our LVDTs, the HCA/HCA-RA windings are vacuum impregnated with a specially formulated, high temperature, flexible resin, and the coil assembly is potted inside its housing with a two-component epoxy. This provides excellent protection against hostile environments such as high vibration and shock.

<u>Captive core option:</u> The HCA/HCA-RA features an optional captive core design that greatly simplifies installation. The core rod and bearing assembly includes a Bronze bearing on the front end for self-alignment, while a PTFE sleeve allows low-friction travel through the stainless steel boreliner (spool tube).

Also see our other hermetically sealed LVDT models with built-in signal conditioning: **HCD** (DC voltage), **HCT** (4-20mA, 2-wire loop) and **HC-485** (RS-485 Digital Series).

## PERFORMANCE SPECIFICATIONS

ELECTRICAL SPECIFICATIONS										
Parameter	HCA HCA-RA 050	HCA HCA-RA 125	HCA HCA-RA 250	HCA HCA-RA 500	HCA HCA-RA 1000	HCA HCA-RA 2000	HCA HCA-RA 3000	HCA HCA-RA 4000	HCA HCA -RA 5000	HCA HCA-RA 10000
Stroke range	±0.050 [±1.27]	±0.125 [±3.17]	±0.25 [±6.35]	±0.5 [±12.7]	±1 [±25.4]	±2 [±50.8]	±3 [±76.2]	±4 [±101.6]	±5 [±127]	±10 [±254]
Sensitivity V/V/inch mV/V/mm	4.2 [165]	2.4 [94.5]	1.6 [63.0]	1.1 [43.3]	0.84 [33.1]	0.32 [12.6]	0.20 [7.9]	0.18 [4.6]	0.16 [6.3]	0.13 [5.1]
Output at stroke ends, mV/V (*)	210	300	400	550	840	640	600	720	800	1,300
Phase shift	+6°	+5°	+5°	+2°	+1°	-1°	+1°	+3°	-5°	-6°
Input impedance (PRIMARY)	430Ω	1710Ω	800Ω	900Ω	900Ω	525Ω	930Ω	1000Ω	1200Ω	930Ω
Output impedance (SECONDARY)	950Ω	1820Ω	940Ω	1150Ω	2100Ω	535Ω	1040Ω	580Ω	1640Ω	3000Ω
Non-linearity			•	•	±%	of FR	•	•		•
@100% stroke (maximum)	0.25	0.25	0.25	0.25	0.25	0.25	0.25	0.25	0.25	0.25
@125% stroke	0.25	0.25	0.30	0.30	0.35	0 .40 (**)	0 .50	/	0 .80	0.90 (**)
@150% stroke	0.50	0.50	0.50	0.55 (**)	0 .55 <i>(**)</i>	0 .70 (**)	1.00 (**)	/	/	/
Input voltage	3 VRMS sine wave									
Input frequency	400Hz to 10kHz									
Test frequency	2.5kHz	2.5kHz								
Null voltage	0.5% of FRO, maximum									

ENVIRONMENTAL SPECIFICATIONS & MATERIALS				
Operating temperature	-65°F to +300°F [-55°C to 150°C]			
Shock survival	1,000 g (11ms half-sine)			
Vibration tolerance	20 g up to 2kHz			
Housing material	AISI 400 Series stainless steel			
Electrical connector	6-pin MS type connector (MIL-C-5015)			
IEC 60529 rating	IP68 to 1,000 PSI [70 bars] with use of proper mating connector plug			

#### Notes

All values are nominal unless otherwise noted

Electrical specifications are for the test frequency indicated in the table

Dimensions are in inch [mm] unless otherwise noted

FR: Full Range is the stroke range, end to end; FR=2xS for ±S stroke range

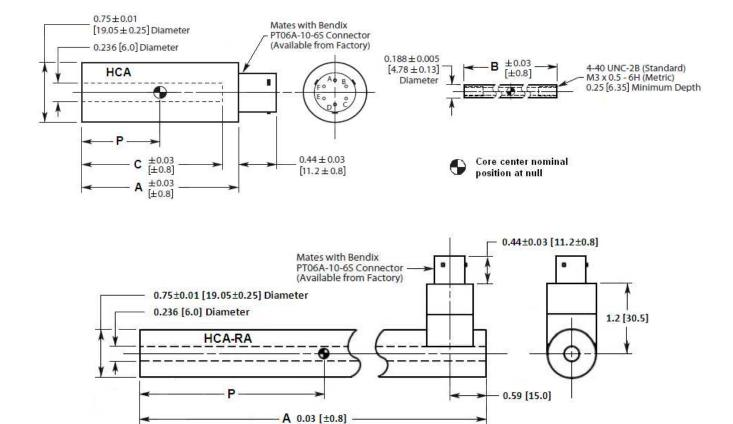
FRO (Full Range Output): Algebraic difference in outputs measured at the ends of the range

(\*) Unit for output at stroke ends is millivolt per volt of excitation (input voltage)

(\*\*) Requires special reduced core length

## MECHANICAL SPECIFICATIONS – NON CAPTIVE CORE (STANDARD)

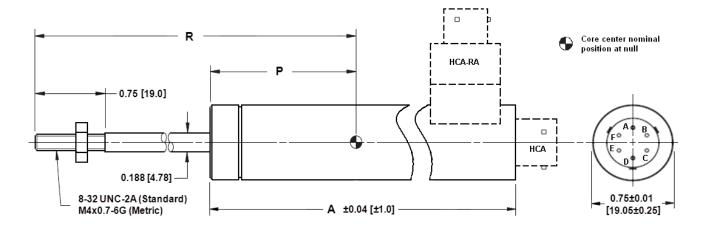
Parameter	HCA	HCA	HCA	HCA	HCA	HCA	HCA	HCA	HCA	HCA
	HCA-RA 050	HCA-RA 125	HCA-RA 250	HCA-RA 500	HCA-RA 1000	HCA-RA 2000	HCA-RA 3000	HCA-RA 4000	HCA-RA 5000	HCA-RA 10000
Body length "A"	1.66	2.50	3.36	5.05	7.29	10.68	15.76	16.17	19.70	33.82
	[42.2]	[63.5]	[85.3]	[128.3]	[185.2]	[271.3]	[400.3]	[410.7]	[500.4]	[859.0]
Core length "B"	0.59	1.10	1.80	3.00	3.80	5.30	6.20	6.20	6.20	12.00
	[15.0]	[27.9]	[45.7]	[76.2]	[96.5]	[134.6]	[157.5]	[157.5]	[157.5]	[304.8]
Bore depth "C"	1.07	1.91	2.77	4.46	6.72	10.20	15.17		19.12	33.23
HCA only	[27.2]	[48.5]	[70.4]	[113.3]	[170.7]	[259.1]	[385.3]		[485.6]	[844.0]
Core center	0.55	0.96	1.39	2.23	3.32	4.91	7.59	7.87	9.56	16.61
at null "P"	[14.0]	[24.4]	[35.3]	[56.6]	[84.3]	[124.7]	[192.8]	[199.9]	[242.8]	[421.9]
HCA body weight	1.20	1.73	2.22	2.93	5.22	5.65	8.33	8.50	10.31	18.57
oz [g]	[34]	[49]	[63]	[83]	[148]	[160]	[236]	[241]	[292]	[526]
HCA-RA body	2.26	2.79	3.28	3.98	6.28	6.70	9.38	9.60	11.35	19.61
weight, oz [g]	[64]	[79]	[93]	[113]	[178]	[190]	[266]	[272]	[322]	[556]
Core weight oz	0.07	0.11	0.14	0.28	0.39	0.46	0.60	0.60	0.60	0.85
[g]	[2]	[3]	[4]	[8]	[11]	[13]	[17]	[17]	[17]	[24]



Dimensions are in inch [mm]

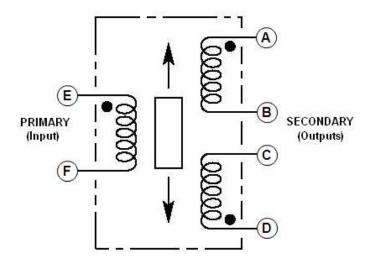
## MECHANICAL SPECIFICATIONS - CAPTIVE CORE OPTION

Parameter	HCA/HCA- RA 050	HCA/HCA- RA 125	HCA/HCA- RA 250	HCA/HCA- RA 500	HCA/HCA-RA 1000	HCA/HCA- RA 2000	HCA/HCA- RA 3000
Body length "A"	2.00	2.84	3.70	5.39	7.63	11.02	16.10
	[50.8]	[72.1]	[94.0]	[136.9]	[193.8]	[279.9]	[408.9]
Core center at null "P"	0.89	1.30	1.73	2.57	3.66	5.39	7.93
	[22.6]	[33.0]	[43.9]	[65.3]	[93.0]	[136.9]	[201.4]
Core rod position at null "R"	3.70	4.28	4.75	6.04	7.90	10.52	15.27
	[94.0]	[108.7]	[120.6]	[153.4]	[200.7]	[267.2]	[387.9]
Weight, oz [grams]	1.98 [56]	2.61[74]	3.14 [89]	4.06 [115]	6.63 [188]	7.37 [209]	10.62 [301]



Dimensions are in inch [mm]

## WIRING INFORMATION



A through F: Connector pin assignments Connect B to C for differential output

## **ORDERING INFORMATION**

Description	HCA Model	Part Number
±0.050 inch LVDT	HCA 050	02560413-000
±0.125 inch LVDT	HCA 125	02560414-000
±0.25 inch LVDT	HCA 250	02560415-000
±0.5 inch LVDT	HCA 500	02560416-000
±1 inch LVDT	HCA 1000	02560417-000
±2 inch LVDT	HCA 2000	02560418-000
±3 inch LVDT	HCA 3000	02560419-000
±4 inch LVDT	HCA 4000	72560000-000
±5 inch LVDT	HCA 5000	02560420-000
±10 inch LVDT	HCA 10000	02560421-000

Description	HCA-RA Model	Part Number
±0.050 inch LVDT	HCA-RA 050	02560413-500
±0.125 inch LVDT	HCA-RA 125	02560414-500
±0.25 inch LVDT	HCA-RA 250	02560415-500
±0.5 inch LVDT	HCA-RA 500	02560416-500
±1 inch LVDT	HCA-RA 1000	02560417-500
±2 inch LVDT	HCA-RA 2000	02560418-500
±3 inch LVDT	HCA-RA 3000	02560419-500
±4 inch LVDT	HCA-RA 4000	72560000-500
±5 inch LVDT	HCA-RA 5000	02560420-500
±10 inch LVDT	HCA-RA 10000	02560421-500

OPTIONS					
Description	Comments	Part Number			
5.0 kHz calibration	HCA/HCA-RA 050 through	XXXXXXXXX-002			
10 kHz calibration	HCA/HCA-RA 500 only	xxxxxxxx-003			
Metric threaded core (Non-captive) or connecting rod (Captive core)	All	XXXXXXXX-006			
Guided core	Available on	XXXXXXXX-010			
Small-diameter/low-mass core (consult factory for mass and dimensions)	non-captive core models only	XXXXXXXX-020			
Captive core	HCA/HCA-RA 050 through	xxxxxxxx-200			
Captive core	HCA-RA 3000 only	**************************************			

Note: Add multiple option dash numbers together to determine proper ordering suffix Example: HCA-RA 1000,  $\pm 1$  inch, right angle connector model, with captive core and 5 kHz calibration, P/N 0256417-702

ACCESSORIES FOR HCA AND HCA-RA						
Description	Comments	Part Number				
Core connecting rod, 6 inches long, 4-40 threads		05282946-006				
Core connecting rod, 12 inches long, 4-40 threads		05282946-012				
Core connecting rod, 24 inches long, 4-40 threads		05282946-024				
Core connecting rod, 36 inches long, 4-40 threads		05282946-036				
Core connecting rod, 6 inches long, M3x0.5 metric threads		05282977-006				
Core connecting rod, 12 inches long, M3x0.5 metric threads		05282977-012				
Mounting block		04560950-000				
Mating connector kit	PT06A-10-6S(SR)	62101011-000				
Interconnect cable for LVM-110 and LiM 4-20 Signal Conditioners (1)	HCA/HCA-RA to Stripped/Tinned	04290417-000				
Interconnect cable for IEM-422 Signal Conditioner (1)	HCA/HCA-RA to PTO6A-10-6P	04290133-000				
Interconnect cable for ATA-2001 Signal Conditioner (1)	HCA/HCA-RA to DB-9P	04290457-000				
Interconnect cable for MP-2000 Series Set-Point Controller (1)	HCA/HCA-RA to 05BL5M	04290560-000				
Interconnect cable for LDM/PML-1000 Signal Conditioners, 200°C (1)	HCA/HCA-RA to Stripped/Tinned	04290595-000				

<sup>(1)</sup> All cables are shielded, 10 foot long, and rated 80°C [176°F] operating unless otherwise noted. Consult factory for other lengths.

### **HCA & HCA-RA SERIES**

Hermetically Sealed AC LVDT

#### **NORTH AMERICA**

Measurement Specialties, Inc., a TE Connectivity company Tel: 800-522-6752 Email: customercare.frmt@te.com

#### **EUROPE**

Measurement Specialties (Europe), Ltd., a TE Connectivity Company
Tel: 800-440-5100
Email: customercare.bevx@te.com

#### **ASIA**

Measurement Specialties (China) Ltd., a TE Connectivity company Tel: 0400-820-6015 Email: customercare.shzn@te.com

#### TE.com/sensorsolutions

Measurement Specialties, Inc., a TE Connectivity company.

Measurement Specialties, TE Connectivity, TE Connectivity (logo) and EVERY CONNECTION COUNTS are trademarks. All other logos, products and/or company names referred to herein might be trademarks of their respective owners.

The information given herein, including drawings, illustrations and schematics which are intended for illustration purposes only, is believed to be reliable. However, TE Connectivity makes no warranties as to its accuracy or completeness and disclaims any liability in connection with its use. TE Connectivity's obligations shall only be as set forth in TE Connectivity's Standard Terms and Conditions of Sale for this product and in no case will TE Connectivity be liable for any incidental, indirect or consequential damages arising out of the sale, resale, use or misuse of the product. Users of TE Connectivity products should make their own evaluation to determine the suitability of each such product for the specific application.

© 2015 TE Connectivity Ltd. family of companies All Rights Reserved.

# **X-ON Electronics**

Largest Supplier of Electrical and Electronic Components

Click to view similar products for Linear Displacement Sensors category:

Click to view products by TE Connectivity manufacturer:

Other Similar products are found below:

9810405 9810421 Z4D-F04A 05282945-012 67010001-000 ZG-RPD11 9810907 9810908 04-0760-0006 LCPL Wiper-01 04-0882-0237 02560412-006 04-0847-0023 02560618-000 RP12250L223BWB RP12300L223BWB 02560390-000 02350512-000 02560394-000 HMC1512-TR E3S-DBP21 E3FC-RN21 E3FC-DP23 E3FC-DP13 2M LCPL400-10K 060-3613-02 F38000100 F38000105 F38000205 F38000206 SPS-L035-LATS SPS-L075-HALS SPS-L225-HALS SPS-L225-HDLS 02560407-000 02560409-000 02560405-000 02560408-000 02560406-000 02560542-000 02560541-000 02560545-000 02560992-000 05282946-006 02560395-000 02560389-000 02560391-000 05282947-012 02560398-000 04560950-000