

SCE Series, Specification Grade Discrete Plug-in, True Off-Delay Time Delay Relay



Product Facts

- True Off-Delay timing modes
- Six time delays from 0.1 sec. to 10 min.
- 10A SPDT or 5A DPDT output contacts
- **■** Excellent repeat accuracy — typically better than ±1%
- 8-pin octal plug.
- File E15631, File LR51332







CAUTION: If unit has not been energized for several months, apply operating voltage for 20 minutes prior to initial time delay.

Timing Specifications Timing Modes -

True Off-Delay — Upon application of operating voltage (min. 100ms), output relay contacts transfer. When operating voltage is removed, the time delay period is initiated. At the end of the delay period, output relay contacts release. If operating voltage is reapplied prior to expiration of the delay period, the delay will be cancelled and output relay contacts will remain transferred.

Timing Ranges -

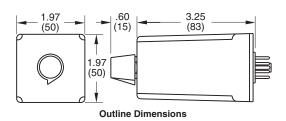
0.1 to 3 / 0.5 to 15 / 1 to 30 / 4 to 120 / 10 to 300 sec.; 0.33 to 10 min.

Timina Adiustment -

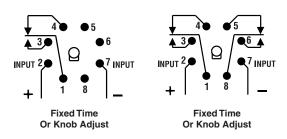
Knob adjustment — Internal potentiometer with external knob adjustment. Maximum time calibrated with +10%. -0% of values shown below at rated voltage, at 68°F.

Fixed time — internal fixed resistor.

Users should thoroughly review the technical data before selecting a product part number. It is recommended that user also seek out the pertinent approvals files of the agencies/laboratories and review them to ensure the product meets the requirements for a given application.



Wiring Diagrams (Bottom Views)



Accuracy -

Repeat Accuracy — ±1 Overall Accuracy — ±5%

Reset Time — 30 ms. min.

Relay Operate Time — 30 ms.

Contact Data @ 25°C

Arrangements — 1 Form C (SPDT) and 2 Form C (DPDT)

Rating

1 Form C — 10A @ 120/240VAC. resistive; 1/3 HP @ 120VAC; 345VA @ 120VAC; 1/4 HP @ 240VAC; 275VA @ 240VAC. Same polarity. 2 Form C — 5A @ 28VDC or 120/240VAC, resistive; 1/6 HP @ 120/240VAC; 200VA @ 120/240VAC. Same polarity.

Expected Mechanical Life —

10 million operations

Expected Electrical Life — 200,000 operations, min., at rated resistive load

Initial Dielectric Strength -

Between Terminals and Case and relay contacts and active circuitry -1,480VAC for one minute

Input Data @ 25°C

Voltage — See Ordering Information section for details

Power Requirement — 750mW

Transient Protection — 1.000V plus twice rated voltage for 0.1 ms

Environmental Data

Temperature Range

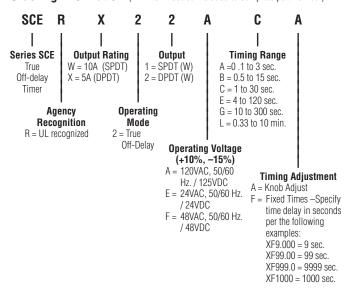
Storage — -40°C to +85°C Operating — -30°C to +65°C

Mechanical Data

Mounting/Termination — 8-pin octal plug fits either 27E122 or 27E891 (snap-on) socket (order separately)

Weight — 4 oz. (112g) approximately

Ordering Information (All "X's" must be included to complete part number)



Authorized distributors are likely to stock the following:

None at present.

www.te.com

X-ON Electronics

Largest Supplier of Electrical and Electronic Components

Click to view similar products for te connectivity manufacturer:

Other Similar products are found below:

570416-000 CLTEQ-M81CE-SSRELAY-4-20V 4-1633138-8 D38999/24FJ4AN 4-1195131-0 650069-000 SMD100-2 2EDL4CM
DTS20W19-11PD-3028 DTS20W19-11PD-3028-LC DTS20W19-32SD-3028-LC DTS20W19-32SD-3028 NC6-P104-06 TXR64AB903616AI DTS26F21-41HE DTS26F21-41AE DTS26F21-41PE-LC DTS26F21-11SE-3028-LC D38999/24WF32JE D38999/24WF32SE-LC
DTS24W19-32HE D38999/20JB35HA D38999/24WJ20PA 164-8033-08 D38999/24FF32JE D38999/24FF32SE-LC D38999/24WF32JB
D38999/24WG11HA D38999/24WG11HN MS27467T21F11H DJT16E21-11HA DTS24F19-32HE DTS20W19-32SA-3028-LC DTS24F1911SC-3028-LC DTS24F19-11SC-3028 DJT14E13-98HB D38999/20WC8BB 1-330599-5 DTS24F21-41HN-LC DTS24F21-41HN
DTS24F21-41AN DTS24F21-39HN DTS24F21-41PN-LC AFD50-10-6SN-1A-LC DJT10F17-26HC DTS24W19-32HB ACT20JE99HA
DJT10E17-26HC DJT10E17-26HN DJT10F17-26HA