



Model 98 - 3100 series

Definite Purpose Contactor 3-pole, 20-40 FLA AC Coil

c**Al**us File E75492

C € S File EN60947-4-1:1991

IEC 947-4-1

Users should thoroughly review the technical data before selecting a product part number. It is recommended that users also seek out the pertinent approvals files of the agencies/laboratories and review them to ensure the product meets the requirements for a given application.

Environmental Data

Temperature Range: Storage and Operating: -40°C - +65°C

Flammability: UL 94-HB housing.

Features

- · 3-pole contactors.
- · Industry-standard mounting plate.
- Optional interlock/auxiliary switches available.
- · Manual test button is standard.
- · Coil dust cover helps keep dust and dirt away from magnet and coil area.
- Double E magnet system provides optimal performance.

Contact Data @ 25°C

Arrangements: 3 Form X (3PST-NO-DM). Maximum Ratings: See Contact Ratings Table.

Material: Silver Cadmium Oxide.

Coil Data @ 25°C

Voltage: 24 - 480 VAC, 50/60 Hz. See Coil Data Table below.

Insulation Class: UL Class B (130°C).

Duty Cycle: Continuous.

Mechanical Data Contact Termination:

20, 25, 30 FLA Models

Type: #10-32 Screw with quad 0.250" (6.35 mm) quick connects. Wire Size: 16-8 AWG (Stranding must be split for 8 AWG wire.) Tightening Torque: 25 in.-lbs.

40 FLA Models

Type: Box Lug with dual 0.250" (6.35 mm) quick connects.

Wire Size: 14-4 Cu/Al AWG Tightening Torque: 40 in.-lbs

Coil Termination: Dual 0.250" (6.35 mm) quick connects, standard.

A 0.250" quick connect and a #6-32 screw, optional.

Arc Cover: Optional on 20-30 FLA models, standard on 40 FLA models. Weight: 16 oz. (455 g) approximately

Contact Ratings

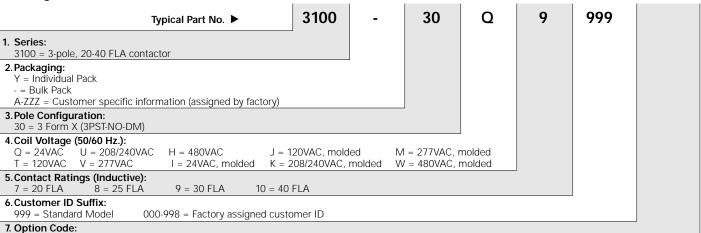
Full	Number	Line			laximum Horsepowe	Horsepower	
Load Amps	of Poles	Voltage	Rotor Amps	Amps Rating	Voltage	Single Phase	Three Phase
20	3	240/277 480 600	120 100 80	30 30 30	110/120 200/240 480/600	1.5 3 -	- 7.5 7.5
25	3	240/277 480 600	150 125 100	35 35 35	110/120 200/208 240/277 480 600	2 - 5 -	7.5 10 15 20
30	3	240/277 480 600	180 150 120	40 40 40	110/120 200/208 240/277 480 600	2 - 5 -	- 10 10 15 20
40	3	240/277 480 600	240 200 160	50 50 50	110/120 200/208 240/277 480 600	3 - 7.5 - -	- 10 10 20 25

Coil Data

Nominal Coil Voltage	24	120	208/240	277	480
Maximum Pickup Volts	18	88	177	220	384
Drop-Out Volts Range	6 -15	20 - 70	40 - 140	65 - 185	150 - 270
Nominal Inrush VA @ 50 Hz	60	60	60	60	65
Nominal Inrush VA @ 60 Hz	53	53	53	53	53
Nominal Sealed VA @ 50 Hz	6.0	6.0	6.0	6.0	6.0
Nominal Sealed VA @ 60 Hz	5	5	5	5	5
Nominal DC Resistance - Ohms	7	180	720	950	3100

Electronics

Ordering Information



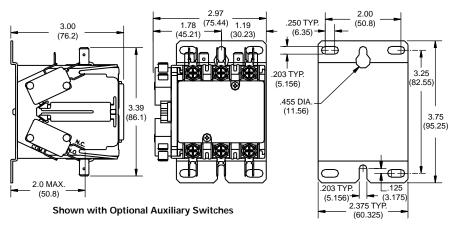
A - ZZ = Factory assigned customer-specific options.

Standard part numbers listed below are more likely to be available from stock.

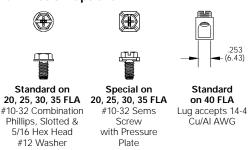
3100-30O9999CY 3100-30U9999CY 3100-30T10999CG 3100-30T9999CY 3100-30Q10999CG 3100-30U10999CG

Leave Blank = No customer-specific options

Outline Dimensions



Termination Options

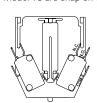


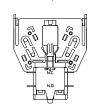
ORDERING NOTE: "Standard" terminals need not be specified in the "Ordering Information" chart above. "Special" terminals are offered on a special order basis. Special order items may be subject to extended leadtimes and significant minimum order quantities. Your Tyco Electronics sales engineer must consult with the factory before providing price and availability information regarding items with these options

Auxiliary Switches

Various interlock / auxiliary switches are available for the Model 98 contactor. All auxiliary switches for the Model 98 are snap-on design, no tools required.







ONE SPDT TWO SPDT **SWITCH SWITCHES** PER SIDE PER SIDE

1 N/O / 1 N/C

Footnotes: Ratings of Auxiliary Interlocks / Switches

(1) Contact Rating Single Circuit NO or NC and two circuit NO/NC:

	120V	240V	480V	600V
Amperes - Break	3.0	1.5	0.75	0.6
Amperes - Make	30	15	7.5	6
Amperes - Continuous	10	10	10	10

(2) Contact Rating SPDT (337): 10A, 1/3 HP, 125 or 250 VAC 1/2A, 125 VDC; 1/4A, 250 VDC: 4A 120 VAC on Lamp Load

Equipped with 0.250" (6.35) Quick Connect Terminals

Factory M	Factory Modifications			Field Added Kits		
Description	Contact Config.		Kit Catalog	Number of		
	NO	NC	Number	Kits Required		
Single unit interlock	1	0	98220-303	1		
configurations listed.	0	1	98220-331	1		
Maximum of two.	1	1	98220-332	1		
(One on each side.)	2	0	98220-303	2		
	0	2	98220-331	2		
See footnote (1) for ratings.	2	2	98220-332	2		
SPDT Circuit	1	1	98220-337	1		
(Either one or two	2	2	98220-338	1		
switches per side.)	2	2	98220-337	2		
See footnote (2) for ratings.	4	4	98220-338	2		
SPDT Dry Circuit	1	1	98220-341	1		
0.1 amp max.	2	2	98220-340	1		
Gold Flashed Contacts	4	4	98220-340	2		

Equipped with #6-32 Screw Terminals & Saddle Clamps

			•		
Factory Modifications			Field Added Kits		
Description	Contact Config.		Kit Catalog	Number of	
	NO	NC	Number	Kits Required	
Single unit interlock	1	0	98220-303	1	
configurations listed.	0	1	98220-331	1	
Maximum of two.	1	1	98220-332	1	
(One on each side.)	2	0	98220-303	2	
	0	2	98220-331	2	
See footnote (1) for ratings.	2	2	98220-332	2	

X-ON Electronics

Largest Supplier of Electrical and Electronic Components

Click to view similar products for Industrial Relays category:

Click to view products by TE Connectivity manufacturer:

Other Similar products are found below:

6-1618400-7 686-117111 686-120111 EV250-6A-01 FCA-125-CX8 FCA-410-138 8-1618393-1 GCA32A208VAC60HZ
GCA32A220VAC50/60HZ GCA32A240VAC50/60HZ GCA32A48VAC60HZ GCA63A120VAC50/60HZ GCA63A208VAC60HZ
GCA63A230VAC50/60HZ GCA63A240VAC50/60HZ GCA63A277VAC60HZ GCA63A48VAC60HZ GCA63A500VAC50/60HZ
GCA800A200VACDC GCA95A110VAC50/60HZ GCA95A120VAC50/60HZ GCA95A12VDC GCA95A240VAC50/60HZ
GCA95A24VAC50/60HZ GCA95A48VAC60HZ ACC530U20 ACC730U30 1395832-1 RM699BV-3011-85-1005 RMIA210230AC
RMIA45024AC 1423675-8 B07B032AC1-0329 B329 1617807-1 N417 P25-E5019-1 P30C42A12D1-120 2-1618398-1 PBO-18A1218
2307497 RPYA00324LT RPYA003A120LT KR-4539-1 RT334012WG S160156115 2944795 ACC1230U20 ACC530U10 ACC730-8025B