#### **3-phase Delta External Power Line Filter for Frequency Converters**

FCD Series

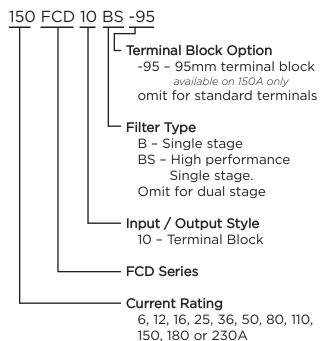




# **FCD Series**

- Suitable to meet the latest EMC standards
- Insulated safety terminals
- Suitable for EMC troubleshooting in the field
- Very high attenuation
- High insertion loss
- BS models optimized for very high insertion loss
- BS models suitable for infeed/regenerative (ER) applications
- Touch safe terminals provide easy connections and prevent inadvertent contact for safety in the most demanding applications

# **Ordering Information**



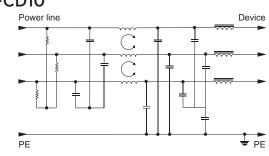
# Specifications

•	
Maximum leakage current voltage drop to virtual N to PE/V:	
6FCD10:	.26 mA/V
12 & 16FCD10:	.45 mA/V
25, 36 & 50FCD10:	.52 mA/V
12 & 16FCD10B:	.46 mA/V
25& 36FCD10B:	.52 mA/V
50FCD10B:	.57 mA/V
80 & 110FCD10B:	.62 mA/V
150FCD10B:	.63 mA/V
180 & 230FCD10B:	.92 mA/V
FCD10BS:	3.25 mA/V
Hipot rating (one minute):	
Line to Ground:	2250 VDC
Line to Line:	1450 VDC
Rated Voltage (max):	
Phase to Phase:	480 VAC
Phase to Neutral / Ground:	277 VAC
Operating Frequency:	50/60 Hz
Rated Current:	6 to 230A

#### **Operating Ambient Temperature Range**

(at rated current I<sub>r</sub>): -10°C to +40°C In an ambient temperature (T<sub>a</sub>) higher than +40°C the maximum operating current (I<sub>0</sub>) is calculated as follows: I<sub>0</sub> = I<sub>r</sub>  $\sqrt{(85-Ta)/45}$ 

# Electrical Schematics 6FCD10



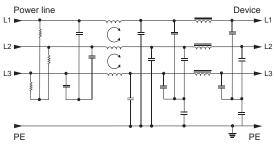
Dimensions are in inches and millimeters unless otherwise specified. Values in italics are metric equivalents. Dimensions are shown for reference purposes only. Specifications subject to change.



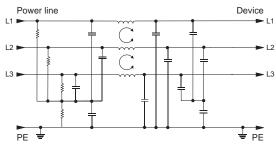
# **FCD Series**

#### Electrical Schematics (continued)

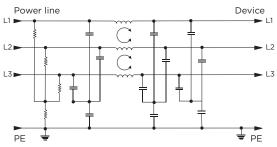
# 12 to 50A FCD10



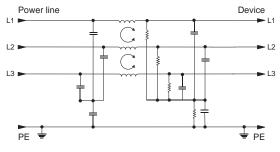
# 12 to 50A FCD10B



# 80 to 230A FCD10B



# FCD10BS

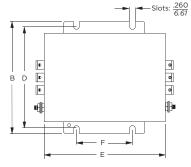


# **Available Part Numbers**

6FCD10	12FCD10B	50FCD10BS
12FCD10	16FCD10B	80FCD10BS
16FCD10	25FCD10B	110FCD10BS
25FCD10	36FCD10B	150FCD10BS
36FCD10	50FCD10B	150FCD10BS-95
50FCD10	80FCD10B	180FCD10BS
	110FCD10B	230FCD10BS
	150FCD10B	
	150FCD10B-95	
	180FCD10B	
	230FCD10B	

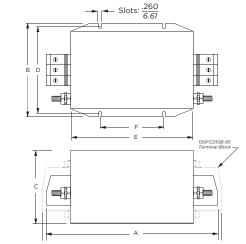
Case Styles

# 6 to 50A FCD10 & FCD10B





# 80 to 150A FCD10B 50 to 150A FCD10BS



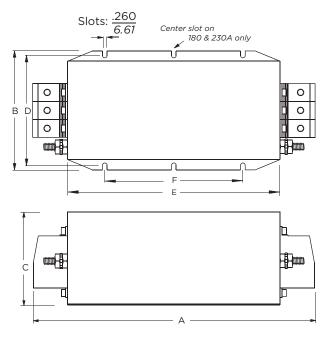
Dimensions are in inches and millimeters unless otherwise specified. Values in italics are metric equivalents. Dimensions are shown for reference purposes only. Specifications subject to change.

**Three Phase Filters** 



# **FCD Series**

### Case Styles (continued) 180 to 230FCD10B\BS



### Terminals

Part No.	Terminal	Size	Torque max. lbf-in [N-m]			
	Ground	8-32	20.7 [ <i>2.34</i> ]			
6FCD10	Line/Load	4mm <sup>2</sup> terminal block	7.08 [ <i>0.8</i> ]			
12FCD10/10B	Ground	M5	26.58 [ <i>3.0</i> ]			
16FCD10/10B	Line/Load	4mm <sup>2</sup> terminal block	7.08 [ <i>0.8</i> ]			
25FCD10/10B	Ground	M5	26.58 [ <i>3.0</i> ]			
36FCD10/10B	Line/Load	6mm <sup>2</sup> terminal block	15.93 [ <i>1.8</i> ]			
	Ground	M5	26.58 [ <i>3.0</i> ]			
50FCD10/10B	Line/Load	10mm <sup>2</sup> terminal block	15.93 [ <i>1.8</i> ]			
	Ground	M10	88.5 [ <i>10.0</i> ]			
50FCD10BS	Line/Load	16mm <sup>2</sup> terminal block	20.36 [ <i>2.3</i> ]			
80 to 150FCD10B	Ground	M10	88.5 [ <i>10.0</i> ]			
80 to 150FCD10BS	Line/Load	50mm <sup>2</sup> terminal block	70.80 [ <i>8.0</i> ]			
150FCD10B/BS-95	Ground	M10	88.5 [ <i>10.0</i> ]			
180FCD10B/BS 230FCD10B/BS	Line/Load	95mm <sup>2</sup> terminal block	177.0 [ <i>20.0</i> ]			

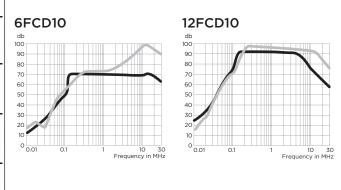
# **Case Dimensions**

	•	<b>D</b>	С	-	_	F	
Part No.	Α	В	C	D	Е		
	(max.)	(max.)	(max.)	<u>± .02</u> ± .5	(max.)	<u>±.02</u> ±.5	
050510	6.18	4.33	2.32	3.74	5.16	2.76	
6FCD10	157.0	110.0	59.0	95.0	131.0	70.0	
12FCD10/10B	6.97	5.51	2.56	4.92	5.94	2.76	
16FCD10/10B	177.0	140.0	65.0	125.0	151.0	70.0	
25FCD10/10B	9.69	6.26	2.52	5.71	8.43	4.53	
36FCD10/10B 50FCD10/10B	246.0	159.0	64.0	145.0	214.0	115.0	
	11.41	6.61	3.54	6.10	8.70	4.53	
50FCD10BS	290.0	168.0	90.0	155.0	221.0	115.0	
80FCD10B/BS	12.09	6.61	5.55	6.10	8.70	4.53	
110FCD10B/BS 150FCD10B/BS	307.0	168.0	141.0	155.0	221.0	115.0	
150FCD10B-95	12.6	6.61	5.55	6.10	8.70	4.53	
150FCD10BS-95	320.0	168.0	141.0	155.0	221.0	115.0	
180FCD10B/BS	15.71	6.61	5.55	6.10	11.81	6.50	
230FCD10B/BS	399.0	168.0	141.0	155.0	300.0	165.0	

## **Performance Data**

# Typical Insertion Loss

Measured in closed 50 Ohm system



Common Mode / Asymmetrical (L-G) Differential Mode / Symmetrical (L-L)

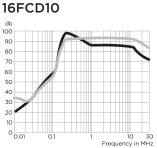
Dimensions are in inches and millimeters unless otherwise specified. Values in italics are metric equivalents. Dimensions are shown for reference purposes only. Specifications subject to change.

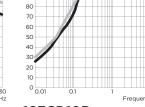


# **FCD Series**

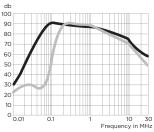
### Performance Data (continued)

Typical Insertion Loss (continued) Measured in closed 50 Ohm system

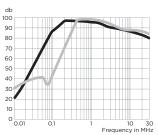




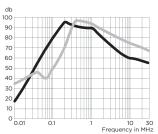
### 12FCD10B



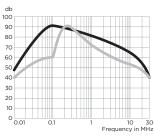
#### 50FCD10B

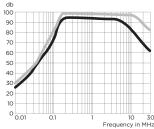


#### 180FCD10B



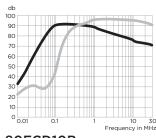
#### 180FCD10BS



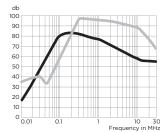


# 16FCD10B

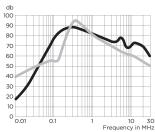
25FCD10



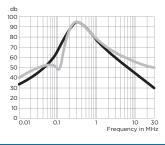
## 80FCD10B



# 230FCD10B



#### 230FCD10BS



# 36FCD10

25FCD10B

db 100

90

80

70

60

50

30

20

10

db 100

90

80

70

60

50

40

30

20

10

db 100

90

80

70

60

50

40

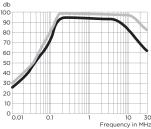
30

20

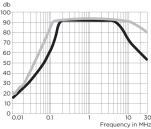
10

0 0.01

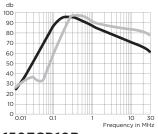
110FCD10B



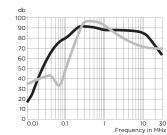
### 50FCD10

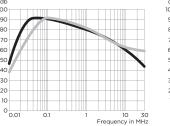


### 36FCD10B



#### 150FCD10B





50/80/110FCD10BS

10

Frequ

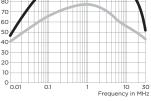
30

cy in MH7

10

Freque

150FCD10BS db 100 90 80 70 60



Common Mode / Asymmetrical (L-G) Differential Mode / Symmetrical (L-L) 30

2

Dimensions are in inches and millimeters unless otherwise specified. Values in italics are metric equivalents. Dimensions are shown for reference purposes only. Specifications subject to change.



Differential Mode / Symmetrical (Line to Line)

# **FCD Series**

Performance Data (continued)

#### **Minimum Insertion Loss**

Measured in closed 50 Ohm system

Common Mode / Asymmetrical (Line to Ground)

Frequency –MHz							•	Frequency –MHz												
Part No.	.01	.03	.05	.1	.5	1	5	10	30		Part No.	.01	.03	.05	.1	.5	1	5	10	30
6FCD10	2	14	23	39	56	52	48	45	33	•	6FCD10	9	8	24	40	62	57	50	48	38
12 & 16FCD10	13	30	36	45	75	75	52	45	35		12 & 16FCD10	9	13	24	55	75	75	75	65	60
25FCD10	13	30	36	45	75	75	52	45	35		25FCD10	9	13	26	55	75	75	75	65	60
36FCD10	9	26	32	40	75	75	52	45	35		36FCD10	9	13	26	46	75	75	75	65	60
50FCD10	9	26	32	40	75	75	52	45	35		50FCD10	9	13	26	46	75	75	75	65	60
12FCD10B	18	45	59	75	73	65	49	47	26		12FCD10B	6	13	9	37	90	86	74	78	34
16FCD10B	18	45	59	75	73	65	49	47	26		16FCD10B	6	13	9	37	60	86	74	78	34
25FCD10B	18	45	60	49	83	75	58	56	28		25FCD10B	10	16	12	41	89	87	69	86	43
36FCD10B	8	38	52	70	77	70	54	50	47		36FCD10B	17	24	24	38	87	81	63	66	24
50FCD10B	3	34	49	67	76	70	59	58	37		50FCD10B	15	24	27	21	88	74	51	69	52
80FCD10B	2	35	49	67	74	67	59	58	27		80FCD10B	17	25	28	23	87	71	50	62	45
110FCD10B	2	35	49	66	72	65	59	58	18		110FCD10B	18	27	30	25	86	69	49	56	39
150FCD10B	1	36	50	66	69	63	59	58	9		150FCD10B	19	28	31	28	85	66	49	49	32
180FCD10B	-	36	50	66	67	60	59	58	-		180FCD10B	21	29	33	30	84	63	48	43	26
230FCD10B	-	25	40	58	73	66	58	52	21		230FCD10B	22	31	35	36	78	60	46	41	26
50FCD10BS	40	66	70	69	65	60	53	51	24		50FCD10BS	25	31	26	59	73	64	50	45	19
80FCD10BS	35	63	67	66	63	58	52	49	23		80FCD10BS	25	31	26	59	73	64	50	45	19
110FCD10BS	30	61	69	69	66	60	53	53	25		110FCD10BS	24	31	24	55	72	65	51	46	26
150FCD10BS	32	61	67	67	62	56	48	46	16		150FCD10BS	25	33	32	51	71	61	47	42	22
180FCD10BS	30	60	65	65	61	55	47	46	16		180FCD10BS	25	33	32	51	71	61	47	42	22
230FCD10BS	27	58	62	63	59	54	46	45	15		230FCD10BS	25	33	32	51	71	61	47	42	22

# **X-ON Electronics**

Largest Supplier of Electrical and Electronic Components

Click to view similar products for Power Line Filters category:

Click to view products by TE Connectivity manufacturer:

Other Similar products are found below :

6609019-3 6609026-5 6609030-6 6609973-2 D30A 7-1609090-5 F2810 F4456A F7382Z F7863Z FAHAV3100ZC000 806276 FN2020B-1-06 FN2080B-10-06 FN2410H-32-33 FN2410H-80-34 FP144 FS4153-20-06 FS4353-500-99 12-MMB-030-11-D DB4-393 15811T200 20B1 LC630 2B1 1609080-2 1609993-8 1-6609070-1 F1100AA02 F1150CC10 F1500CA10 F1500CA15 F4041Z F7585E 1B1 FN2070A-16-06 FN2090A-20-06 FN2090B-12-06 FN2090Z-1-06 FN2410H-25-33 FN2410H-60-34 FN2410H-8-44 FN2412H-8-44 FN323B-6-01 FN610R-3-06 20EHQ7 20EHZ7 20K1 30B6 3K1