

Quick Reference Guide AW Series Switches

The AW Series toggle switch features many circuit configurations, including SPST, SPDT, DPST, DPDT and 4PDT, with a choice of momentary or maintained circuits. The switch provides superior switching power through brass silver alloy contacts. Electrical life is 20,000 cycles at full load. Other electrical parameters include contact resistance of 10 milliohms max., insulation resistance of 1,000 megohms and actuation force of 29.4 N max.

The AW Series switches have .250 quick connect terminals and all are panel mountable with 12 mm threaded bushing which is brass with chrome plating. The series mounting design conforms to standard panel cut outs, easing the task of installation.

Features

- IP67 panel mounting seal
- Sleeve and Frame perfect sealed
- Fixed contact molded-inserting construction
- Wide range switch functions available
- Meets requirements of industrial and outdoor environments

Applications

These devices are ideal for any design requiring human interface via toggle-style switch in harsh environments, including:

- · Industrial equipment
- Heavy machinery
- · Construction equipment
- Transportation vehicles
- Outdoor concert and lighting equipment
- Portable power tools



TE Connectivity AW Series Switches

Typical Performance Characteristics

Number of Poles: 1, 2 and 4 pole

Switch Functions: ON-OFF, ON-ON, ON-(ON, ON-OFF-ON,

ON-OFF-(ON, (ON-OFF-(ON

Contact Rating: 20 A @250 VAC, 20 A @125 VAC, 20 A @30 VDC

Electrical Life: 20,000 cycles Mechanical Life: 40,000 cycles

Contact Resistance: Max. 10 mOhm at 2-4 VDC 1 A

Insulation Resistance: Min. 1,000 MOhm Dielectric Strength: 1,500 VAC for 1 min.

Actuation Force: Max. 29.4 N Panel Cut-out: D-cut, 12.5 mm

Environmental Specification

Operating Temperature : -20 to +70°C Storage Temperature : -20 to +70°C Vibration Resistance: 1.5 mm 10-55 Hz Shock Resistance: 50 g for 11±1 msec

Terminal Strength: 24.5 N

Material Specifications

Contacts: Brass silver alloy finish Toggle: Brass chromium plated

Terminals: Brass plate Case: Phenol resin Cover: Steel zinc plated

Seal: Rubber "o" ring panel seal, insert molded internal toggle seal

Other Characteristics

Contact Timing: Break before Make

Right Angle Versions: No

Standard Number of Positions: 2 or 3 Terminals / Mounting Style: Quick connect

Actuator Style: Standard toggle

Dimensions Case (LxWxH): 33 x 19.5 36.5 x 24.5 mm

Packaging: Bulk

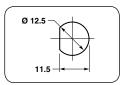
Choice of momentary or maintained circuits





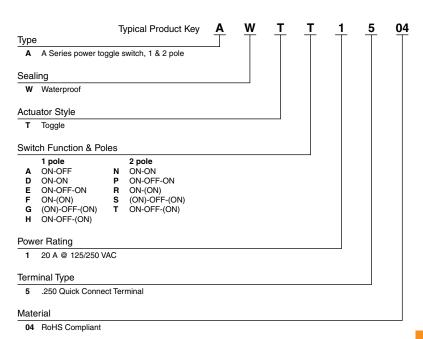


2 Pole



Panel Mounting Hole

Product Key



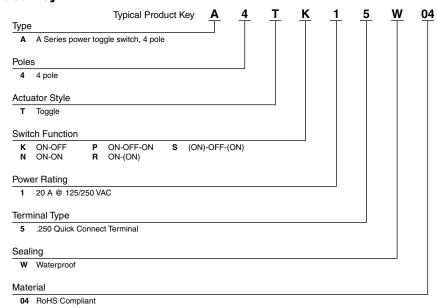


TE Connectivity

AW Series Switches

PART NUMBERS								
Product Key	Sealing	Poles	Switch Function	Terminal	Rating	Part Number		
AWTA1504	Waterproof	1 pole	ON-OFF	0.250 Quick Connect Terminal	20 A at 125/250 VAC	7-6437630-3		
AWTD1504	Waterproof	1 pole	ON-ON	0.250 Quick Connect Terminal	20 A at 125/250 VAC	7-6437630-0		
AWTE1504	Waterproof	1 pole	ON-OFF-ON	0.250 Quick Connect Terminal	20 A at 125/250 VAC	7-6437630-1		
AWTF1504	Waterproof	1 pole	ON-(ON)	0.250 Quick Connect Terminal	20 A at 125/250 VAC	7-6437630-4		
AWTG1504	Waterproof	1 pole	(ON)-OFF-(ON)	0.250 Quick Connect Terminal	20 A at 125/250 VAC	7-6437630-5		
AWTH1504	Waterproof	1 pole	ON-OFF-(ON)	0.250 Quick Connect Terminal	20 A at 125/250 VAC	7-6437630-6		
AWTN1504	Waterproof	2 poles	ON-ON	0.250 Quick Connect Terminal	20 A at 125/250 VAC	7-6437630-2		
AWTP1504	Waterproof	2 poles	ON-OFF-ON	0.250 Quick Connect Terminal	20 A at 125/250 VAC	3-6437592-9		
AWTR1504	Waterproof	2 poles	ON-(ON)	0.250 Quick Connect Terminal	20 A at 125/250 VAC	5-6437630-0		
AWTS1504	Waterproof	2 poles	(ON)-OFF-(ON)	0.250 Quick Connect Terminal	20 A at 125/250 VAC	1-6437630-1		
AWTT1504	Waterproof	2 poles	ON-OFF-(ON)	0.250 Quick Connect Terminal	20 A at 125/250 VAC	1-6437630-0		

Product Key





4 Pole

PART NUMBERS								
Product Key	Sealing	Poles	Switch Function	Terminal	Rating	Part Number		
A4TK15W04	Waterproof	4 poles	ON-OFF	0.250 Quick Connect Terminal	20 A at 125/250 VAC	8-6437630-0		
A4TN15W04	Waterproof	4 poles	ON-ON	0.250 Quick Connect Terminal	20 A at 125/250 VAC	8-6437630-1		
A4TP15W04	Waterproof	4 poles	ON-OFF-ON	0.250 Quick Connect Terminal	20 A at 125/250 VAC	8-6437630-2		
A4TR15W04	Waterproof	4 poles	ON-(ON)	0.250 Quick Connect Terminal	20 A at 125/250 VAC	8-6437630-3		
A4TS15W04	Waterproof	4 poles	(ON)-OFF-(ON)	0.250 Quick Connect Terminal	20 A at 125/250 VAC	8-6437630-4		



How to Specify in a Switch

Electrical Considerations

Voltage of Applications:		Current	of Applicati	on:		
Circuitry Configuration: Number of Pol	Number of Throws:					
Number of Operations anticipated:						
Agency Approvals or Listings Desired:						
Mechanical Considerations						
Type of Switch (Actuator Type):	Toggle	Pushbutton	Ro	otary	Rocker _	Other
Switch Function (On/Off/On):		On/Off: Momentary:		ntary:		
Termination:Thru-Hole (PC)	Sur	face Mount	Wire Lug	Qu	ick Connect _	Other
Sealing Contamination Requirements:						
Product Processing Considerations						
Anticipated Soldering Process:	_Hand	Wave	SMT	Other		

FOR MORE INFORMATION

TE Technical Support Center

USA: +1 (800) 522-6752 +1 (905) 475-6222 Canada: +52 (0) 55-1106-0800 Mexico: Latin/S. America: +54 (0) 11-4733-2200 Germany: +49 (0) 6251-133-1999 UK: +44 (0) 800-267666 France: +33 (0) 1-3420-8686 Netherlands: +31 (0) 73-6246-999 +86 (0) 400-820-6015 China:

Part numbers in this brochure are RoHS Compliant*, unless marked otherwise.

*as defined www.te.com/leadfree

te.com

© 2019 TE Connectivity. All Rights Reserved. 1-1773458-8 CIS LUG FP 1M 05/2019 JN

ALCO, TE Connectivity, TE connectivity (logo) and TE (logo) are trademarks. Other logos, product and/or company names might be trademarks of their respective owners.

While TE has made every reasonable effort to ensure the accuracy of the information in this brochure, TE does not guarantee that it is error-free, nor does TE make any other representation, warranty or guarantee that the information is accurate, correct, reliable or current. TE reserves the right to make any adjustments to the information contained herein at any time without notice. TE expressly disclaims all implied warranties regarding the information contained herein, including, but not limited to, any implied warranties of merchantability or fitness for a particular purpose. The dimensions in this catalog are for reference purposes only and are subject to change without notice. Specifications are subject to change without notice. Consult TE for the latest dimensions and design specifications.



X-ON Electronics

Largest Supplier of Electrical and Electronic Components

Click to view similar products for Toggle Switches category:

Click to view products by TE Connectivity manufacturer:

Other Similar products are found below:

8A1-C-222 60012L 6006L 6663 7101MD9V30GE 7101SPDV30BE 7103SDV30BE 7105D 7108P3YAV2BE 71YY50282

7201MD9AVBE 7301K38 7306K36 7310K36 7314K36 7506K4 7660K12 7691K14 7700K1 FA75A-CBL 8396K108 8824K14 8828K13

G2VX G3VX PS83-121G A101MD9AB04 A101SD9AB04 A101SDCQ04 A103SD9AQ04 A107TZB04 A123P32YZQ A123S1YZG

A127S1YCQ 1-1825192-0 A131S1YZQ A201SCWZB04 A207SYCB04 A208J61ZQ0004 A221K12KAG A221S1YZQ A221T1TCQ

A232K12KZQ A232M1YCQ A323S1CWZQ A423S1CWZG-M8 A423S1YZQ 12149A-3V 12156AX408 12147AGKX679