



TS318-11C55

Thermopile Sensor

SPECIFICATIONS

Thermopile IR-Sensor For Contactless Temperature Measurement Single Element Small Package for Ear Thermometer High Signal Flat Filter Accurate Reference Sensor

Thermopiles are mainly used for contactless temperature measurement in many applications. Their function is to transfer the heat radiation emitted from the objects into a voltage output.

FEATURES

High Signal NTC Reference Sensor Small TO-18 Package 5.5µm Long Wave Pass Filter

APPLICATIONS

Medical Ear Thermometer

ABSOLUTE MAXIMUM RATINGS

Parameter	Symbol	Min	Typical	Max	Unit	Description
Storage Temperature	Ts	-20	+20	+85	°C	permanent
Storage Temperature	Ts	-20	+20	+100	°C	non permanent

PERFORMANCE SPECS

Parameter	Symbol	Value	Unit	Condition
Operating Ambient Temperature	T _{Amb}	-20 to +85	°C	permanent
Operating Ambient Temperature	T _{Amb}	-20 to +100	°C	non permanent
Package		TO-18		
Absorber Area	А	0.8 × 0.8	mm ²	
Thermopile Resistance	RTP	70 ± 30	kΩ	$T_{Amb} = +25^{\circ}C$
Temperature Coefficient of Thermopile Resistance	TCRTP	-0.06 ± 0.04	%/K	$T_{Amb} = +25^{\circ}C \text{ to } +75^{\circ}C$
Voltage Response	VTP	8.4 ± 2.1	mV	$T_{Amb} = +25^{\circ}C, T_{Obj} = +100^{\circ}C,$ DC, totally filled field of view
Temperature Coefficient of Voltage Response	TCV _{TP}	-0.45 ± 0.08	%/K	$T_{Amb} = +25^{\circ}C \text{ to } +75^{\circ}C$
Noise Equivalent Voltage	NEV	34	nV/Hz ¹ /2	$T_{Amb} = +25^{\circ}C$
Rise Time	τ63	12 ± 5	ms	
Ambient Temperature Sensor		NTC		
Ambient Temperature Sensor Resistance	RNTC	100 ± 5	kΩ	T _{Amb} = +25°C
Beta Value of NTC	β-Value	3955 ±0.3%	К	$T_{Amb} = 0^{\circ}C \text{ to } +50^{\circ}C$

TYPICAL PERFORMANCE CURVES

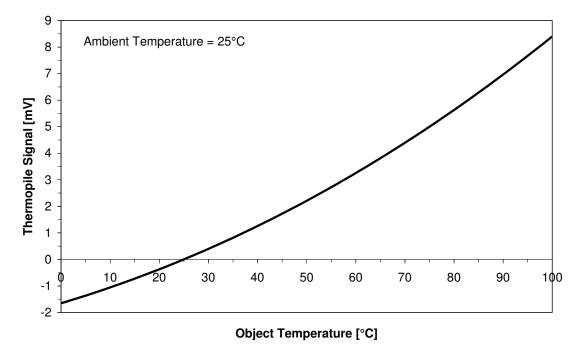
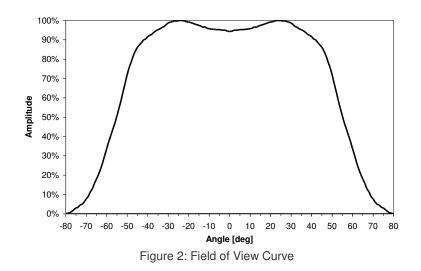


Figure 1: Thermopile signal versus object temperature at 25°C ambient temperature

OPTICAL CHARACTERISTICS

Parameter	Symbol	Value	Unit	Description
Field of View	FOV	110	deg	at 50% of maximum signal



FILTER CHARACTERISTICS

Parameter	Symbol	Value	Unit	Description
Transmission Range	LWP	≥ 5.5	μm	Long Wave Pass
Transmission	T 7.5 13.5μm	≥ 77.0	%	at 7.5 13.5µm
Transmission	Tavg ≤4.0µm	<0.1	%	Average ≤4.0µm
Blocking Average	Tavg 4.0 5.0 μm	<0.5	%	Average 4.0 5.0 μm
Transmission Blocking Absolute	Tabs ≤4.0µm	<1.0	%	Absolute ≤4.0µm

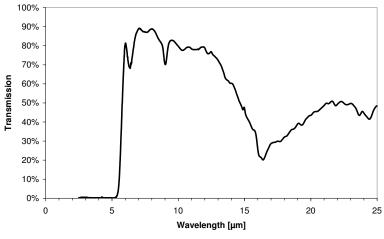


Figure 3: Filter transmission curve

ELECTRICAL CONNECTIONS

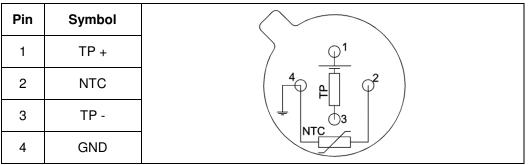


Figure 4: Electrical connections - bottom view of thermopile

MECHANICAL DIMENSIONS

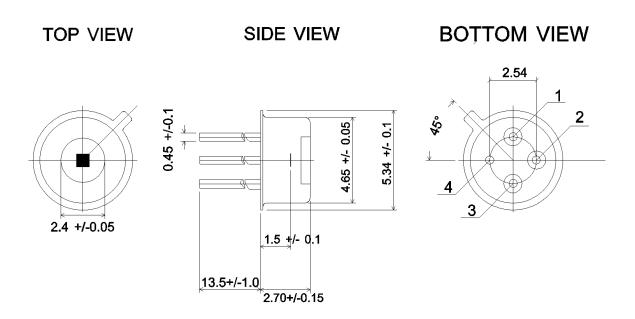


Figure 5: Mechanical dimensions of thermopile

ORDERING INFORMATION

Part Descripton	TS318-11C55
Part No.	G-TPCO-032

NORTH AMERICA

Measurement Specialties, Inc., a TE Connectivity Company 1000 Lucas Way Hampton, VA 23666 United States Phone: +1-800-745-8008 Fax: +1-757-766-4297 Email: sales@meas-spec.com Web: www.meas-spec.com

TE.com/sensorsolutions

Measurement Specialties, Inc., a TE Connectivity company.

EUROPE

Measurement Specialties (Europe), Ltd., a TE Connectivity Company Deutschland GmbH Hauert 13 D-44227 Dortmund Germany Phone: +49-(0)231-9740-0 Fax: +49-(0)231-9740-20 Email: info.de@meas-spec.com Web: www.meas-spec.com

ASIA

Measurement Specialties (China), Ltd., a TE Connectivity Company No. 26 Langshan Road Shenzhen High-Tech Park (North) Nanshan District, Shenzhen 518057 China Tel: +86 755 3330 5088 Fax: +86 755 3330 5099 Email: info.cn@meas-spec.com Web: www.meas-spec.com

Measurement Specialties, TE Connectivity, TE Connectivity (logo) and EVERY CONNECTION COUNTS are trademarks. All other logos, products and/or company names referred to herein might be trademarks of their respective owners.

The information given herein, including drawings, illustrations and schematics which are intended for illustration purposes only, is believed to be reliable. However, TE Connectivity makes no warranties as to its accuracy or completeness and disclaims any liability in connection with its use. TE Connectivity's obligations shall only be as set forth in TE Connectivity's Standard Terms and Conditions of Sale for this product and in no case will TE Connectivity be liable for any incidental, indirect or consequential damages arising out of the sale, resale, use or misuse of the product. Users of TE Connectivity products should make their own evaluation to determine the suitability of each such product for the specific application.

© 2015 TE Connectivity Ltd. family of companies All Rights Reserved.

X-ON Electronics

Largest Supplier of Electrical and Electronic Components

Click to view similar products for Infrared Detectors category:

Click to view products by TE Connectivity manufacturer:

Other Similar products are found below :

HOA6517-001 HOA6540-001 HOA6542-001 HOA6571-001 HOA6572-001 HOA6489-050 HOA6531-001 HOA6532-001 HOA6546-001 HOA6570-001 HOA6573-001 HOA6536-001 HOA6548-001 HOA6544-001 G-TPCO-035 ZTP-135L ZTP-135BS ZTP-101T ZTP-115M ZTP-115-Std ZTP-135 ZTP-135SR ZTP-148SR ZTP-148SRC1 USEQFCEA500100 USEQFCEA455100 USEQFCEA391100 USEQFCEA448100 USEQFCSA448100 USEQFCSA500100 USEQFCSA435100 USEQFCSA550100 USEQFCSA455100 USEQFCSA391100 USEQFCSA38100 U054 IML-0687 IRA-S200ST01A01 IRA-S20ST01A01 IRA-S400ST01A01 EPR44112 EPR44212 ePR44282 EPY12111 EPY12121 EPY12221 EPY12251 EPY12261 EPY21114 EPY22111