

Type HH Series



The HH type resistors offers a very stable high voltage resistor in a compact package with excellent pulse withstand capability.

These are used mainly in physical and chemical measuring instruments, X-ray apparatus, electron microscopes and other high voltage industrial applications.

Key Features

- Low TCR's
- Low Resistance Tolerances
- Small compact size
- Up to 6 Watts Dissipation
- High Reliability
- Excellent long-term stability
- High resistance to pulse voltages
- High thermal shock resistance when mounted to PCB

High Voltage Resistors



Type HH Series

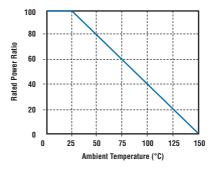
Characteristics - Electrical

Туре	Power Rating @ 25°C (W)	Max. Working Voltage DC (kV)	Impulse Voltage (kV) 1.2 x 50 Microseconds	Resistance Range (Ohms)	Resistance Tolerance (%)	Temperature Coefficient (ppm)
				100K-50M		±25
HH55	0.5W	1.5	3.0	100K-100M	1.0, 2.0, 5.0, 10	±50
				100K-1G0		±100
				100K-100M		±25
HH60	1.0W	2.0	4.0	100K-500M	1.0, 2.0, 5.0, 10	±50
				100K-2G0		±100
				100K-100M		±25
HH65	2.0W	5.0	10.0	100K-500M	1.0, 2.0, 5.0, 10	±50
				100K-2G0		±100
				100K-100M		±25
HH70	3.0W	10.0	20.0	100K-500M	1.0, 2.0, 5.0, 10	±50
				100K-2G0		±100
HH80	4.0W	15.0	30.0	100K-500M	1.0, 2.0, 5.0, 10	±50
111100	4.000	13.0	50.0	100K-2G0	1.0, 2.0, 3.0, 10	±100
HH120	6.0W	20.0	40.0	100K-500M	1.0, 2.0, 5.0, 10	±50
NN 120	0.000	20.0	40.0	100K-2G0	1.0, 2.0, 3.0, 10	±100

Characteristics -Environmental

Test Item	Characteristics	Test Method
Operating Temperature Range:	-55°C to +150°C	
Short Term Overload:	$\Delta R \leq \pm 0.5\%$	Rated Voltage x 2.5 applied for 5 seconds
Resistance to Soldering Heat:	$\Delta R \leq \pm 0.2\%$	350°C for 3 seconds
Long Term Stability:	$\Delta R \leq \pm 0.5\%$	At normal temperature and humidity for 10,000 hours without load
Moisture Load Life:	$\Delta R \leq \pm 0.5\%$	40°C 90 ~ 95%RH for 1,000 hours
Load Life:	$\Delta R \leq \pm 0.5\%$	25°C Rated power x _ for 3,000 hours
Temperature Coefficient:	"D" ±25ppm	The test data is based on a temperature
	"C" ±50ppm	difference of 100°C (reference temperature
	"Z" ±100ppm	25°C; measurement temperature, 125°C)

Derating Curve



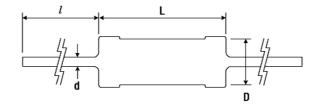


High Voltage Resistors



Type HH Series


Dimensions

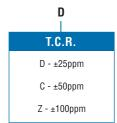


Style	D-mm	L-mm	d-mm	I-mm
HH55	4.5±1.0	13.0±1.0	0.8±0.05	38.0
HH60	4.5±1.0	14.5±1.0	0.8±0.05	38.0
HH65	5.5±1.0	26.5±1.0	1.0±0.05	38.0
HH70	5.5±1.0	42.0±1.0	1.0±0.05	38.0
HH80	8.5±1.0	52.0±1.0	1.0±0.05	38.0
HH120	8.5±1.0	77.0±1.0	1.0±0.05	38.0

How to Order

HH55 | Common Part | HH55 | HH60 | HH65 | HH70 | HH80 | HH120





X-ON Electronics

Largest Supplier of Electrical and Electronic Components

Click to view similar products for Thick Film Resistors - Through Hole category:

Click to view products by TE Connectivity manufacturer:

Other Similar products are found below:

```
M8340104M4701GCD03 M8340105K3300GGD03 M8340105K3922FGD03 M8340106K1002JCD03 M8340107K1002GGD03 M8340107K1152FGD03 M8340107K2701GCD03 M8340107M2002GCD03 M8340108K1000GCD03 M8340108K5601GCD03 M8340108M2203GCD03 M8340109K1002JCD03 M8340109K2001GCD03 M8340109K5101GGD03 FHV05010M0FKRB MOX-2-125005F MP850-3.00-1% MS220-1K-1% hte24511kf SM-SP093 ARC3.11 2M J A M8340105K1001GCD03 M8340105K3002GGD03 M8340105M1002JGD03 M8340107K2001GGD03 M8340107K4701GGD03 M8340107K5101GGD03 M8340107K5600GGD03 M8340108K4990FGD03 M8340108K49R9FGD03 M8340108M10R0GGD03 M8340109K2202GGD03 M8340109K5601GCD03 MOX-GRD-001 MOX-SP020 MOX-SP025E M8340107K2001GCD03 M8340102M4701GBD04 M8340102K1002GBD04 M8340102K1002GAD04 M8340109K2002GGD03 M8340108K22R0GGD03 M8340107M5100GGD03 OE1305 WMHP100-R22J M8340104K39R2FCD03 M8340106MA012JHD03 M8340107K1003GGD03 MS126-9.09K-0.1% MS126-249K-0.1%
```