

RAYCHEM AS85049 ADAPTERS AND BAND STRAPS

THE INDUSTRY STANDARD FOR RUGGED, RELIABLE SHIELD TERMINATIONS . . . NOW WITH BLACK ZINC NICKEL PLATING



AS85049 ADAPTERS AND BAND STRAPS The Industry Standard for Rugged Reliable Shield Termination



INDUSTRY STANDARD

• Meets AS85049 NAVAIR standards

RELIABLE

- Self-coupling locking nut provides an improved mechanical protection against loosening under vibration
- Corrosion resistant

EASY TO USE

- Band straps available flat for side entry or precoiled for end entry
- Side-entry band straps allow easier installation and repair

VERSATILE

- Three band strap widths
- Cadmium, electroless nickel, or black zinc nickel plating

The AS85049 industry standard is used on most military circular connectors, including M38999. TE Connectivity (TE) offers a wide selection of sizes, materials and platings to meet your application needs.

The band strap termination system provides ease of installation and repair. TE offers the corrosion-resisting steel bands in three styles to help meet our customer's shield termination needs and termination tool of their choice.

Product Performance

APPLICATIONS

- Aerospace
- Marine
- Military Ground Vehicles
- Space-Based Systems

MECHANICAL AND ELECTRIC PERFORMANCE

• Qualification: Meets AS85049 performance requirements

MATERIALS

- Bands Straps: Stainless steel
- Adapters: Aluminum
- Plating: Cadmium, electroless nickel, or black zinc nickel

STANDARDS AND SPECIFICATIONS

- Application Specification: MIP 102
- Product Specification: R85049
- Military Specification: AS85049/82 through /90 and /128

APPLICATION TOOLING

- M85049/128-7 & 8 AS81306/1-02
- M85049/128-3 & 4 AS81306/1-01
- M85049/128-1 & 2 AS81306/2-01

TE Components ... TE Technology ... TE Know-how ... AMP | Agastat | CII | Hartman | Kilovac | Microdot | Nanonics | Raychem | Rochester | DEUTSCH

Get your product to market faster with a smarter, better solution.

AS85049 Adapters And Band Straps

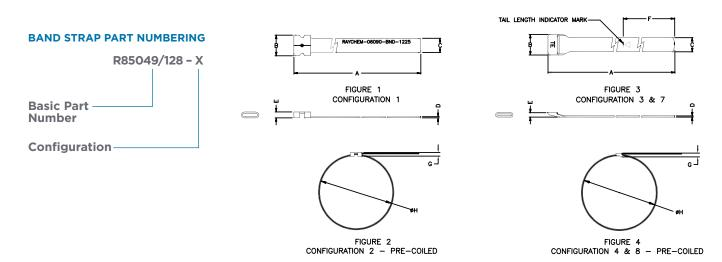
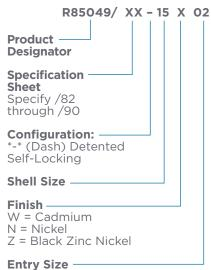


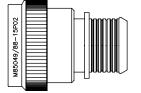
TABLE 1 - FIGURES 1, 2, 3, AND 4 CONFIGURATIONS AND DIMENSIONS

Config	Figure	A ± .060	B ± .031	C ± .010	D Ref	E Ref	F Ref	G Max	H Ref
1	1	14.00 (355.60)	.328 (8.33)	.245 (6.22)	.019 (0.48)	.100 (2.54)	—	—	_
2	2	_	_	_	_	_	_	.140 (3.56)	1.750 (44.46)
3	3	14.256 (362.10)	.350 (8.89)	.250 (6.35)	.020 (0.51)	.130 (3.30)	2.031 (51.59)	_	_
4	4	_	_	_	_	_	_	.150 (3.81)	1.750 (44.45)
7	3	8.125 (206.38)	.195 (4.95)	.120 (3.05)	.015 (0.38)	.053 (1.35)	2.031 (51.59)	_	_
8	4	_	_	_	_	_	_	.073 (1.85)	.860 (21.8)

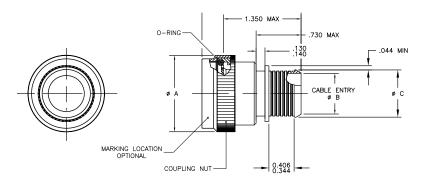
ADAPTER PART NUMBERING



02 = Small 03 = Large



SELF-LOCKING SHIELD BAND TERMINATION SHRINK BOOT ACCOMMODATION ADAPTER



For More Information

TE Technical Support Center

North America	+1 800 522 6752
Asia Pacific	+86 0 400 820 6015
Austria	+43 1 905 601 228
Baltic Regions	+46 8 5072 5000
Benelux	+31 73 6246 999
Czech Republic	+420 800 701 462
France	+33134208686
Germany	+49 6251 133 1999
Hungary	+36 809 874 04
Italy	+39 011 401 2632
Nordic	+46 8 5072 5000
Poland	+48 800 702 309
Russia	+7495 790 790 2
Spain/Portugal	+34 93 2910366
Switzerland	+41 52 633 66 26
United Kingdom	+44 800 267 666

Follow us on Twitter for all the latest product news @TEConnectivity, and on Facebook, TEConnectivity.

te.com

 \odot 2014 TE Connectivity Ltd. family of companies. All Rights Reserved.

1-1773720-2 ADM/RRD 2.5M 12/2014

TE Connectivity and the TE connectivity (logo) are trademarks of the TE Connectivity Ltd. family of companies.

Other product or company names mentioned herein may be trademarks of their respective owners.

While TE has made every reasonable effort to ensure the accuracy of the information herein, nothing herein constitutes any guarantee that such information is error-free, or any other representation, warranty or guarantee that the information is accurate, correct, reliable or current. The TE entity issuing this publication reserves the right to make any adjustments to the information contained herein at any time without notice. All implied warranties regarding the information contained herein, including, but not limited to, any implied warranties of merchantability or fitness for a particular purpose are expressly disclaimed. The dimensions herein are for reference purposes only and are subject to change without notice. Specifications are subject to change without notice.

Consult TE for the latest dimensions and design specifications.



X-ON Electronics

Largest Supplier of Electrical and Electronic Components

Click to view similar products for Circular MIL Spec Tools, Hardware & Accessories category:

Click to view products by TE Connectivity manufacturer:

Other Similar products are found below :

0113-201-2025 600-079-06 600-146-06 M10-101983-183 M10-454396-008 602GB18808 6134-333-1990 6134-334-1590 6134-334-2190 CS3102A-22-14PW M2887615-CD 627-009 M38999/9-19B 630A007NF083A 630B007M051A 630BJ003NF032H 637-149NF04B M39029/29-215 6408-203V-09273 6426-201-11343 650FS002NF16 660-008NF14S7-01 660-009M22H8-03 660-013NF19U6-210 660-015M1086-17 660-015NF1085-01 660-015NF14R3.5-01 660-023NF19H6-19 660-024NF11S12-01 660-024NF11S3-01 660-024NF17S4-109 660-050XM17F4-01 660-068NF25R6-30G 660-070M23S8-04 660-073MTCH9-20 M83723/61-18W M83723/61-218R M83723/61-224W 667-084-23C 667-084-35C 667-224NF16 687-697NF-1 M85049/94-10-A M85049/96-7-A M855282-10A01A M85528/2-10B M855282-18A01A M85528/2-22A01A M85528/2-22AA 710HS460NF2508