

### Miniature PCB Relay RE

### ■ 1 pole 6 A, 1 form A (NO) contact

- Sensitive coil 200 mW
- 4 kV coil-contact
- Optimized height 10.6mm
- PCB area 200mm<sup>2</sup>
- Wash tight
- Product in accordance to IEC 60335-1 (domestic appliances)

#### Typical applications

PLC's, timers, temperature control, I/O cards, white goods.

### Approvals

VDE Cert. No. 40010578, UL E214025	
Technical data of approved types on request.	

Contact Data		
Contact arrangement	1 form A (NO)	
Rated voltage	250VAC	
Max. switching voltage	400VAC	
Rated current	6A	
Limiting making current, max 4s, duty fac	tor 10% 15A	
Breaking capacity max.	1500VA	
Contact material	AgNi 0.15, AgNi 90/10	
Frequency of operation, with/without load	l 360/72000 ops./h	
Operate/release time max.	10/5ms	
Bounce time max.	4ms	
Contact ratings		
Type Contact Load		Cycles
IEC 61810		
<u>RE034</u> A (NO) 6A, 250VAC, cosφ	=1, 70°C	100x103
UL 508		
RE034 A (NO) 6A, 250VAC,genera	al purpose, 70°C	100x103
RE034 A (NO) B300 pilot duty 40°	°C	6x10 <sup>3</sup>
Mechanical endurance	>30x10 <sup>6</sup> ops.	

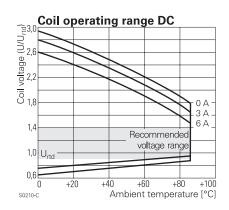


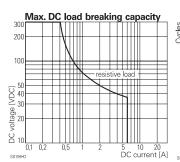


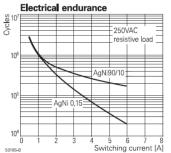
Coil Data								
Coil volta	Coil voltage range 5 to 48 VDC							
Operative	e range, IEC 6	2						
Coil insul	ation system a	according UL1	446	F				
Coil vers	sions, DC co	il						
Coil	Rated	Operate	Release	Coil	Rated coil			
code	voltage	voltage	voltage	resistance	power			
	VDC	VDC	VDC	$\Omega \pm 10\%^{1)}$	mW			
5	5	3.5	0.5	125	200			
6	6	4.2	0.6	180	200			
9	9	6.3	0.9	405	200			
12	12	8.4	1.2	720	200			
18	18	12.6	1.8	1620	200			
24	24	16.8	2.4	2880 <sup>1)</sup>	200			
48	48	33.6	4.8	11520 <sup>1)</sup>	200			

<sup>1)</sup> Coil resistance ±15%.

All figures are given for coil without pre-energization, at ambient temperature +23°C. Other coil voltages on request.







Insulation Data		
Initial dielectric strength		
between open contacts	1000V <sub>rms</sub>	
between contact and coil	4000V_ms	
Initial insulation resistance		
open contact circuit	>10x10 <sup>9</sup> Ω	
coil-contact circuit	>10x10 <sup>9</sup> Ω	
Clearance/creepage		
between contact and coil	≥4/4mm	
Material group of insulation parts	Illa	
Tracking index of relay base	PTI250V	

07-2018, Rev. 0718 www.te.com © 2015 Tyco Electronics Corporation, a TE Connectivity Ltd. company. Catalog and product specification according to IEC 61810-1 and to be used only together with the 'Definitions' section. Catalog and product data is subject to the terms of the disclaimer and all chapters of the 'Definitions' section, available at <a href="http://relays.te.com/definitions">http://relays.te.com/definitions</a>

Catalog product data, 'Definitions' section, application notes and all specifications are subject to change. 1

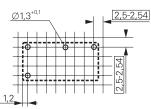


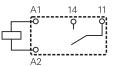
## Miniature PCB Relay RE (Continued)

### **Other Data**

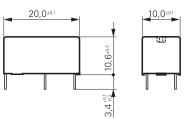
Material compliance: EU RoHS/ELV, China RoHS, REACH, Halogen content						
refer to the Product Compliance Support Center a						
www.te.com	/customersupport/rohssupportcenter					
Resistance to heat and fire	according EN 60335, par.30					
Ambient temperature	-40 to +70°C					
	-40 to +85°C at 4A					
Category of environmental protection						
IEC 61810	RTIII - wash tight					
Vibration resistance (functional)	10g					
Terminal type	PCB-THT					
Resistance to soldering heat THT						
IEC 60068-2-20	260°C/5s					
Packaging/unit	tube/25 pcs., box/500 pcs.					

#### PCB layout / terminal assignment Bottom view on solder pins





### Dimensions



Product code stru	icture			Typical product code	RE	0	3	2	012
Type RE Miniature PCB	Relay RE								
Version 0 Wash tight									
Contact Configuration 3 form A (NO) co							J		
Contact material 1 AgNi 0.15 4 AgNi 90/10	2 AgNi (	0.15 gold plated	5	AgNi 90/10 gold plated				1	
Coil Coil code: plea	se refer to coil ver	sions table							]

Product code	Version	Contacts	Contact material	Coil	Part Number
RE031005	wash tight	NO contacts	AgNi 0.15	5VDC	2-1415402-1
RE031006				6VDC	1-1393217-3
RE031012				12VDC	1-1393217-5
RE031024				24VDC	1-1393217-8
RE032005			AgNi 0.15	5VDC	1-1393217-9
RE032006			gold plated	6VDC	2-1393217-0
RE032012				12VDC	2-1393217-2
RE032024				24VDC	2-1393217-4
RE032048				48VDC	2-1393217-5
RE034005			AgNi 90/10	5VDC	2-1416010-3
RE034006				6VDC	2-1416010-4
RE034012				12VDC	2-1416010-6
RE034024				24VDC	2-1416010-7
RE034048				48VDC	2-1416010-8
RE035012			AgNi 90/10 gold plated	12VDC	1956226-1
RE035024				24VDC	1956226-2

07-2018, Rev. 0718 www.te.com © 2015 Tyco Electronics Corporation, a TE Connectivity Ltd. company. Catalog and product specification according to IEC 61810-1 and to be used only together with the 'Definitions' section.

Catalog and product data is subject to the terms of the disclaimer and all chapters of the 'Definitions' section, available at <a href="http://relays.te.com/definitions">http://relays.te.com/definitions</a>

Catalog product data, 'Definitions' section, application notes and all specifications are subject to change.

# **X-ON Electronics**

Largest Supplier of Electrical and Electronic Components

Click to view similar products for General Purpose Relays category:

Click to view products by TE Connectivity manufacturer:

Other Similar products are found below :

<u>JVN1AF-4.5V-F PCN-105D3MHZ 5JO-10000S-SIL 5JO-1000CD-SIL 5JO-400CD-SIL LY2S-AC220/240 LYQ20DC12 6031007G</u> 6131406HQ 6-1393099-8 6-1393122-4 6-1393123-2 6-1393767-1 6-1393843-7 6-1415012-1 6-1419102-2 6-1423698-4 6-1608051-6 6-1608067-0 6-1616170-6 6-1616248-2 6-1616282-3 6-1616348-2 6-1616349-9 6-1616350-1 6-1616350-8 6-1616358-7 6-1616359-9 6-1616360-9 6-1616931-6 6-1617039-1 6-1617052-1 6-1617090-2 6-1617090-5 6-1617347-5 6-1617353-3 6-1617801-8 6-1618107-9 6-1618248-4 CX-4014 MAHC-5494 MAVCD-5419-6 703XCX-120A 7-1393100-5 7-1393111-7 7-1393767-8 7-1414968-8 7-1419130-3 7-1608047-2 7-1608065-1