

# **Type SQ Series**

#### **Key Features**

- **■** Choice of Styles
- Bracketed Types Available
- Temp. Op. -55°C to +250°C
- **Wide Value Range**
- Stable TCR 300ppm/°C
- Custom Designs Welcome
- Inorganic Flame Proof Construction

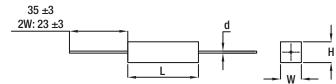


This flexible range of Power Wirewound Resistors either have wire or power oxide film elements. The SQ series resistors are wound or deposited on a fine non - alkali ceramic core then embodied in a ceramic case and sealed with an inorganic silica filler. This design provides a resistor with high insulation resistance, low surface temperature, excellent T.C.R., and entirely fire proof construction. These resistors are ideally suited to a range of areas where low cost, and efficient thermal performance are important design criteria. Metal film cores adjusted by laser spiral are used where the resistor value is above that suited to wire. Similar performance is obtained although short time overload is slightly derated.

#### **Characteristics - Electrical**

	Test Condition	Performance
Resistance Temp. Coefficient:	-55°C ~ 155°C	± 300ppm/°C
*Short Time Overload:	10 times rated power for 5 seconds	± 2%
Rated Load:	Rated power for 30 minutes	± 1%
Voltage Withstand:	1000V AC 1 minute	no change
Insulation Resistance:	500V megger	1000 Meg
Temperature Cycle:	-30°C ~ 85°C for 5 cycles	± 1%
Load Life:	70°C on-off cycle for 1000 hours	± 5%
Moisture-proof Load Life:	40°C 95% RH on-off cycle 1000 hours	± 5%
Incombustability:	16 times rated wattage for 5 minutes	No flame
Max. Overload Voltage:	2 times max. working voltage	
*Metal Film Elements:	Short time overload 5 times rated power, 5 se	conds

Type SQP - Horizontal



Power		D	imensio	าร		Resistar	nce Range	Max. Working
Rating	W ± 1	H ± 1	L ± 1.5	d ± 0.05	l ± 0.3	Wire	Metal Film	Voltage
2W	7	7	18	0.65	23	R10 - 82R	83R - 10K	150V
3W	8	8	22	8.0	35	R10 - 180R	181R - 33K	350V
5W	10	9	22	0.8	35	R10 - 180R	181R - 100K	350V
7W	10	9	35	0.8	35	R10 - 430R	431R - 100K	500V
10W	10	9	48	8.0	35	R10 - 470R	471R - 100K	750V
15W	12.5	11.5	48	0.8	35	R50 - 600R	601R - 150K	1000V
20W - 25W	14	13.5	60	0.8	35	R50 - 1K0	1.1K - 150K	1000V

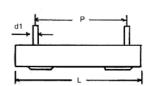
Rated Continuous Working Voltage (RCWV)

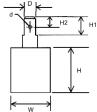
RCWV: √Rated Power x Resistance Value or Maximum Working Voltage listed above whichever is lower



# **Type SQ Series**

#### Type SQH - Horizontal with Faston Connectors

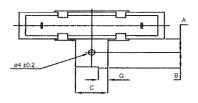




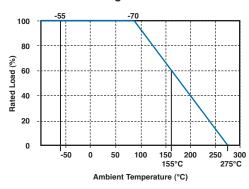
Power				Dir	nension	S			Resistan	ce Range
Rating	W ± 1	H ± 1	L ± 1.5	Р	H1± 1	D±0.5	P1±0.2	P2±0.2	Wire	Metal Film
10W	10	10	48	32 ±1	21	5	2.5	1.7	R50 - 600R	601R - 50K
15W	12.5	11.5	48	32 ±1	21	5	2.5	1.7	1R0 - 600R	601R - 50K
20W	14.5	13.5	60	42 ±1	24	6	3.0	2.5	1R0 - 1K0	1K1 - 50K
30W	19	19	75	55 ±2	31	7.5	-	-	1R0 - 2K0	-
40W	19	19	90	67 ±2	31	7.5	_	_	1R0 - 2K0	_

Type SQB - Horizontal with Faston Connectors and Bracket

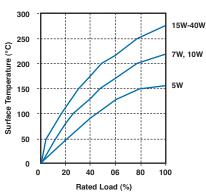
Power		Dimen	sions	
Rating	A ± 0.5	B ± 0.5	C ± 0.5	G ± 0.5
10W	8.0	5.0	12.0	3.0
15W	8.0	5.5	12.0	3.0
20W	8.0	5.5	12.0	3.0
30W	10.5	8.0	18.0	3.5
40W	10.5	8.0	18.0	3.5



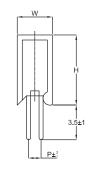
## **Power Derating Curve**

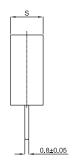


**Load Against Temperature** 



Type SQM - Vertical





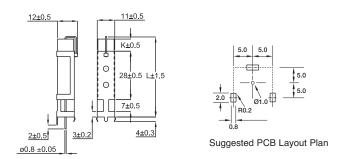
Power		Dimer	nsions		Resistan	ce Range
Rating	W ± 1	H ± 1	S ± 1.5	P ± 2.0	Wire	Metal Film
2W	11	20	7	5	R10 - 82R	83R - 10K
ЗW	12	25	8	5	R10 - 180R	181R - 33K
5W	13	25	9	5	R10 - 180R	181R - 100K
7W	13	39	9	5	R10 - 430R	431R - 100K
10W	13	51	9	5	R10 - 470R	471R - 100K
10WS	16	35	12	7.5	R10 - 360R	361R - 100K

N.B. Custom design versions in wire at low tolerances, better T.C.R., and higher ohmic values are available to special order. Please enquire.



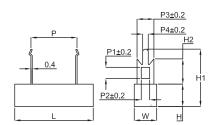
## **Type SQ Series**

Type SPS - Vertical Mounting with Stabilising Bracket



Power	Dim	ension	Resistan	ice Range
Rating	L ± 1.5	$K \pm 0.5$	Wire	Metal Film
7W	48	8.5	R10 - 430R	431R - 100K
10W	60	20	R10 - 470R	471R - 100K

Type SQZ - Horizontal Pluggable



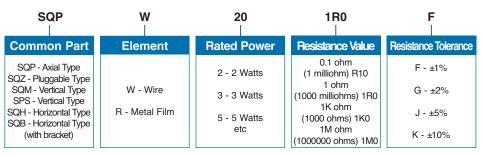
Power				Di	mens	ions					Resistan	ce Range
Rating	W±1	H±1	L±1.5	P±1.5	P1	P2	P3	P4	H1±1	H2±1	Wire	Metal Film
5W	10	10	28	15	4.2	2	5	1.5	25	10.5	R10 - 130R	131R - 100K
7W	10	10	36	20	4.2	2	5	1.5	25	10.5	R10 - 430R	431R - 100K
10W	10	10	48	32	4.2	2	5	1.5	25	10.5	R20 - 470R	471R - 100K
15W	12.5	12	48	32	4.2	2	5	1.5	26	10.5	1R0 - 600R	601R - 150K
20W-25W	'* 15	13	60	42	7	6	10	2.7	36	15.0	1R0 - 1K0	1K1 - 150K

\*NB: 20W & 25W Devices Terminations are not crimped

Type SQZ - Recommended PCB Hole Dimensions

Power Rating	а	b	р
5W	2.0	0.8	15
7W	2.0	0.8	20
10W	2.0	0.8	32
15W	2.0	0.8	32
20W_25W	3.5	1.0	42

#### **How to Order**



TE Connectivity, TE connectivity (logo) and TE (logo) are trademarks.

Other logos, product and Company names mentioned herein may be trademarks of their respective owners.

# **X-ON Electronics**

Largest Supplier of Electrical and Electronic Components

Click to view similar products for Wirewound Resistors - Through Hole category:

Click to view products by TE Connectivity manufacturer:

Other Similar products are found below:

75822-2K4 90J56R PW10-39R-5% ALSR1-20 EP3WS47RJ RWR81S1000BRB12 RWR81S12R4FRB12 RWR81SR511FRB12
RWR81SR619FRBSL RWR89S10R0FRB12 RWR89S9310FPB12 27J1K0 93J62RE AC100000002208JAB00 1HJ-25 FSQ5WR47J
FW10A33R0JA 25J39K 25J5R0-B 25W1D0 272-303-JBW 280-PRM5-150-RC CP0005270R0JE1491 CPCC0510R00JE32
CPCC051R000JB31 CPW052K500JE143 CPW05700R0JE143 C1010RJL CA000210R00JE14 VPR5F1500 RS02B887R0FE73
RWR74SR604FRB12 RWR84S1001FRB12 RWR84S20R0FSBSL RWR89S6190FSB12 CPW055R000JB143 ULW5-39R0JT075 W31-R047JA1 VP25K-120 VC3D900 ULW5-68RJT075 65888-3R3 CB5JB10R0 RWR80N3400FSB12 RWR81S1000FRB12
RWR81S1000FSB12 RWR89S6R81FRB12 RWR89N30R1FRB12 RWR81S4R99FPB12 RWR74S4R02FRRSL