

Miniature PCB Relay T73

- 10A switching capacity
- UL Class F coil insulation system standard
- 1 form A (NO) and 1 form C (CO) contact arrangement
- Flux proof, wash tight plastic sealed case available



Typical applications
Appliances, HVAC, office machines

91

Approvals	
UL E29244	
Technical data of approved types on request	

Contact Data	
Contact arrangement	1 form A (NO)
Rated voltage	120VAC, 24VDC
Max. switching voltage	120VAC, 28VDC
Rated current	10A
Contact material	AgCdO
Min. recommended contact load	100mA at 5VDC
Frequency of operation	1800 ops./h
Operate/release time max.	10/5ms
Electrical endurance	
10A, 120VAC resistive 100x10 ³ ops.	

6A, 24VDC resistive 100x10³ ops.

Contact ratings

10A, 120VAC resistive
6A, 24VDC resistive
3/4HP, 240VAC

Mechanical endurance, DC coil

10x10⁶ operations

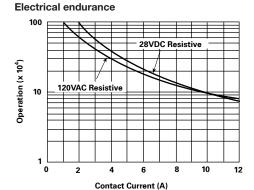
Coil Data		
Coil voltage range	3 to 48VDC	
Operative range, IEC 61810	2	
Coil insulation system according UL	Class F	

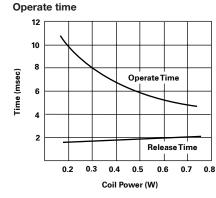
Coil Data (continued)

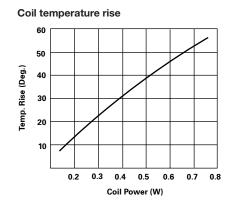
Coil versions, DC coil					
Coil	Rated	Operate	Release	Coil	Rated coil
code	voltage	voltage	voltage	resistance	power
	VDC	VDC	VDC	Ω±10%	mW
003	3	1.95	0.15	20	450
005	5	3.25	0.25	55.5	450
006	6	3.9	0.3	80	450
009	9	5.85	0.45	180	450
012	12	7.8	0.6	320	450
018	18	11.7	0.9	720	450
024	24	15.6	1.2	1280	450
048	48	31.2	2.4	3491	660

All figures are given for coil without pre-energization, at ambient temperature +23°C.

Insulation Data		
Initial dielectric strength		
between open contacts	$750V_{rms}$	
between contact and coil	2000V _{rms}	
Clearance/creepage		
between contact and coil	>1.6/3.2mm	







Note: Graphical data should not be used as a substitute for specific application verification. To be used for estimates only.



Miniature PCB Relay T73 (Continued)

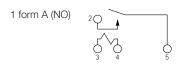
Other Data Material compliance: EU RoHS/ELV, China RoHS, REACH, Halogen content refer to the Product Compliance Support Center at www.te.com/customersupport/rohssupportcenter Ambient temperature -30°C to +80°C Category of environmental protection IEC 61810 RTII - flux proof RTIII - wash tight Shock resistance (functional) 10g 100g Shock resistance (destructive) Weight 12g Resistance to soldering heat THT IEC 60068-2-20 RTII: 270°C/10s

RTIII: 260°C/5s

tube/20 pcs., carton box/1000 pcs.

Terminal assignment

Bottom view on solder pins



1 form C (CO)



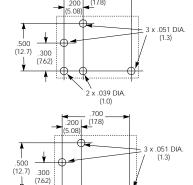
PCB layout

Packaging unit

Bottom view on solder pins

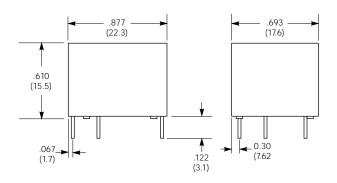
1 form A (NO)

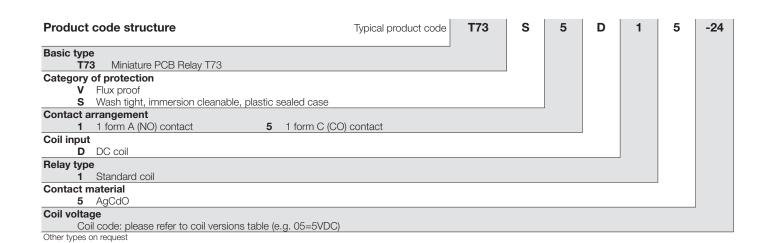
1 form C (CO)



2 x .039 DIA

Dimensions





Product code	Enclosure	Arrangement	Coil	Cont.material	Coil voltage	Part number
T73S1D15-12	Wash tight	1 form A (NO)	DC coil	AgCdO	12VDC	1-1393197-1
T73S5D15-05		1 form C (CO)		_	5VDC	2-1393197-9
T73S5D15-12					12VDC	3-1393197-2
T73S5D15-24					24VDC	3-1393197-4

X-ON Electronics

Largest Supplier of Electrical and Electronic Components

Click to view similar products for General Purpose Relays category:

Click to view products by TE Connectivity manufacturer:

Other Similar products are found below:

```
APF30318 JVN1AF-4.5V-F PCN-105D3MHZ 5JO-10000S-SIL 5JO-1000CD-SIL 5JO-400CD-SIL LY2S-AC220/240 LYQ20DC12
6031007G 6131406HQ 6-1393099-8 6-1393122-4 6-1393123-2 6-1393767-1 6-1393843-7 6-1415012-1 6-1419102-2 6-1423698-4 6-
1608051-6 6-1608067-0 6-1616170-6 6-1616248-2 6-1616282-3 6-1616348-2 6-1616349-9 6-1616350-1 6-1616350-8 6-1616358-7 6-
1616359-9 6-1616360-9 6-1616931-6 6-1617039-1 6-1617052-1 6-1617090-2 6-1617090-5 6-1617347-5 6-1617353-3 6-1617801-8 6-
1618107-9 6-1618248-4 CX-4014 MAHC-5494 MAVCD-5419-6 703XCX-120A 7-1393100-5 7-1393111-7 7-1393767-8 7-1414968-8 7-
1419130-3 7-1608047-2
```