

W33 series

One- and Two-Pole, Switchable Thermal Circuit Breaker / Power Switch With Optional Indicator Lamp

FJ

Features

- Combines on/off switch and circuit protection in a single unit.
- 2 to 20 amp ratings (<2A types available as special order).
- One or two pole sensing.
- · Lighted or non-lighted rocker actuator in various colors.
- Convenient, snap-in mounting.
- Optional auxiliary switch available.
- Trip-free operation.

Electrical Data @ 25°C

Calibration: Breaker will continuously carry 100% of rated load. It may trip between 101% and 135%, but must trip at 135% within one hour at +25°C.
 Dielectric Strength: Over 2,000 volts RMS.
 Maximum Operating Voltages: 50VDC; 250VAC to 400 Hz.
 Interrupt Capacity: 1,000 amps at 50VDC; 250VAC, 60 Hz. and 125/250VAC, 400 Hz.
 1,500 amps at 125/250VAC, 60 Hz.

Resettable Overload Capacity: Ten times rated current.

Agency Approvals

W33 series is UL 1077 Recognized as Supplementary Protectors, File E69543, and CSA Accepted as Supplementary Protectors (Appliance Component Protectors), File LR15734.

Users should thoroughly review the technical data before selecting a product part number. It is recommended that users also seek out the pertinent approvals files of the agencies/laboratories and review them to ensure the product meets the requirements for a given application.

Mechanical/Environmental Data

Termination: Poles 1&2: .250" (6.35mm) quick connect/solder terminals. Opt. Aux. Sw.: .110"(2.79mm) quick connect terminals.

 Mounting: Snaps into panel from front.

 Actuator: Rocker or lighted rocker.

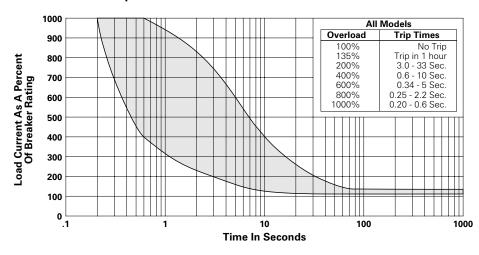
 Shock: 30g tested to IEC 68-2-27, test Ea.

 Vibration: 8g tested to IEC 68-2-6, test Fc.

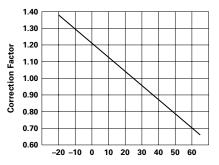
 Switch Endurance Cycling:
 50,000 operations at rated load.

 1,000 operations at 200% rated load.

Time vs. Current Trip Curve @ +25°C



Ambient Compensation Chart



Ambient Temperature In Degrees Centigrade (°C)

To use this chart: Read up from the ambient temperature to the curve, and across to find a correction factor. Multiply the breaker rating by the correction factor to determine the compensated rating. Calculate the overloads in terms of the compensated rating to use the published trip curve.

Specifications and availability subject to change.

tyco

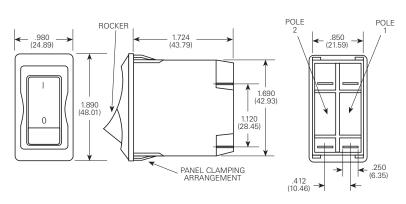
D 9. D	
ΓαΡ	

lectronics						Issueu a	suea 3-03 (PDF Rev. 9-05)								
Ord	ering Informati	on													
				Typical	Part No. 🕨	• '	w ;	33	-S	1	Ν	1	Q	-20	
	Designator: N = Circuit breaker														
	Series Number: 33 = Two pole, rock	er actu	ated												
	Circuit Function: S = Pole 1 – Switch T = Poles 1 & 2 – So SS = Same as S wit TS = Same as T wit D = 2 Pole switchin	eries tri th auxili h auxili	p overload ary switch	sensing. on pole 1.	erload sensir	ng.									
	Rocker Color: = Black. 2 =	White.	3 =	Red	4 = Ambe	r 5	= Smoke.								
	light (available on A = 24VDC (Incando				and Smok		olors): = 240VAC	(Neon	with resist	tor). N =	No light.				
	Vlarking: = International I/C). 2	= Contrast	ing I/O sta	mp (white t	oggle with	black stam	p).				-			
	Termination: D = .250" x .032" (6.35 x .	813mm) qı	lick conne	ct / solder te	erminals.									
8. /	Amp Rating:	7	10	12	15					ult factory				-	

Stock Items – Authorized distributors are more likely to stock the following items.

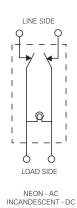
W33-S1N1Q-5	W33-S4B1Q-10	W33-T4B1Q-5	
W33-S1N1Q-15	W33-S4B1Q-15	W33-T4B1Q-10	
W33-S1N1Q-20	W33-T2N1Q-20	W33-T4B1Q-15	

Outline Dimensions



FITS .875 x 1.750 (22.22 x 44.45) PANEL OPENING FROM .032" - .250"(.813mm - 6.35mm) THICK

Schematic



X-ON Electronics

Largest Supplier of Electrical and Electronic Components

Click to view similar products for Circuit Breakers category:

Click to view products by TE Connectivity manufacturer:

Other Similar products are found below :

LUGZX66-1-61-20.0-44 M39019/04-249S M39019/04-313S M55629/1-001 M55629/1-016 M55629/1-018 M55629/1-021 M55629/1-033 M55629/1-036 M55629/1-046 M55629/1-048 M55629/1-058 M55629/1-060 M55629/1-067 M55629/1-070 M55629/1-079 M55629/1-084 M55629/1-085 M55629/1-101 M55629/1-108 M55629/1-109 M55629/11-102 M55629/1-120 M55629/12-045 M55629/12-046 M55629/1-243 M55629/1-330 M55629/1-331 M55629/1-351 M55629/1-366 M55629/1-387 M55629/1-388 M55629/1-401 M55629/1-430 M55629/1-450 M55629/1-453 M55629/2-022 M55629/2-037 M55629/2-082 M55629/2-099 M55629/2-101 M55629/2-102 M55629/2-115 M55629/2-116 M55629/2-183 M55629/21-HM-HM M55629/21-NS-NS M55629/21-SK-UK M55629/22-NR-NR-NR M55629/22-RS-RS-RS