


WC3 & WCT3 Series, Overcurrent

Product Facts

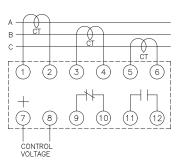
- Function 50/51
- ANSI/IEEE C37.90-1978
- UL File No. E58048
- CSA File No. LR61158



Current sensitive relays are available for single and three phase applications. Voltage controlled overcurrent relays protect generators against fault currents below the full rated value, when the fault produces a voltage drop as in the case of short circuits or grounds. Phase balance relays are available to sense and control unbalanced current flow in three phase systems. Current differential relavs operate when the differential between two currents exceeds preset values. Over/under current phase-band relays are also available.



Note: Dimensions in inches. Multiply values by 25.4 for dimensions in mm.



Time Delay

Standard Time Delay

(WC3 Series) — A fixed inverse time delay is incorporated in all overcurrent relays and is represented by the typical curves shown.

Adjustable Time Delay

(WCT3 Series) — The time delay is field adjustable. The standard time delay can be increased by any value between 0.5 and 20 seconds.

Product Specifications

Line Current — Three Phase, AC current, 50-400 Hz Direct or from CT

Control Voltage — See Ordering

Trip Point — Screwdriver adjustable. Adjustment range in accordance with ordering information.

Pick-Up to Drop-Out Differential — Approximately 0.1 amp

Overcurrent Allowance — Maximum

of 500% for 0.25 seconds Surge Withstand Capability —

In compliance with the requirements of ANSI/IÈEE Operating Temperature —

-40°C to +70°C Temperature Drift — $\pm 0.05\%$ /°C

Burden -

Current input — 1.2 VA, Control voltage - 2.5 VA

Contact Ratings -

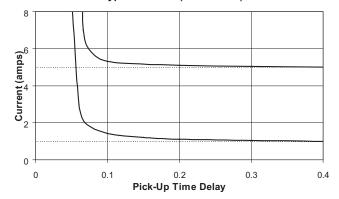
One set, N.O., One set N.C. 5 amp resistive at 120 VAC or 28VDC

- 1. Remove black screws for access to the current pick-up and the time delay adjustment.
- 2. Clockwise rotation of the pick-up adjustment will raise the current trip point.
- 3. Clockwise rotation of the time delay adjustment, (Type WCT3 only) will increase the time delay.

Ordering Information

Sample Part Number ▶ WCT3 -48DC -5 WC3 = Per Time Curves WCT3 = Adjustable Time Delay Control Voltage (± 15%) 26 DC 48 DC 125 DC 120 AC 230 AC 380 AC 460 AC **Trip Adjustment Range** 1 = .2 amp - 1 amp5 = 1 amp to 5 amp 10 = 2 amp to 10 amp

Typical Curves (WC3 Series)



See previous page for 1-phase models and consult factory for additional models.

Other Options

A = Two normally open contacts

B = Two normally closed contacts

X-ON Electronics

Largest Supplier of Electrical and Electronic Components

Click to view similar products for General Purpose Relays category:

Click to view products by TE Connectivity manufacturer:

Other Similar products are found below:

```
APF30318 JVN1AF-4.5V-F PCN-105D3MHZ 5JO-10000S-SIL 5JO-1000CD-SIL 5JO-400CD-SIL LY2S-AC220/240 LYQ20DC12
6031007G 6131406HQ 6-1393099-3 6-1393099-8 6-1393122-4 6-1393123-2 6-1393767-1 6-1393843-7 6-1415012-1 6-1419102-2 6-
1423698-4 6-1608051-6 6-1608067-0 6-1616170-6 6-1616248-2 6-1616282-3 6-1616348-2 6-1616350-1 6-1616350-8 6-1616358-7 6-
1616359-9 6-1616360-9 6-1616931-6 6-1617039-1 6-1617052-1 6-1617090-2 6-1617090-5 6-1617347-5 6-1617353-3 6-1617801-8 6-
1617802-2 6-1618107-9 6-1618248-4 M83536/1-027M CX-4014 MAHC-5494 MAVCD-5419-6 703XCX-120A 7-1393100-5 7-1393111-7
7-1393144-5 7-1393767-8
```