

A Unit of Teledyne Electronics and Communications

Part Number	Description
G24R12-06	12A, 280 Vac
G24D12-06	12A, 280 Vac

Part Number Explanation



NOTES

- 1) Line Voltage (nominal): 24 = 240 Vac
- 2) Switch Type: R = Random turn-on; D = Zero-cross turn-on 3) Feature: -06 = Faston terminals

MECHANICAL SPECIFICATION

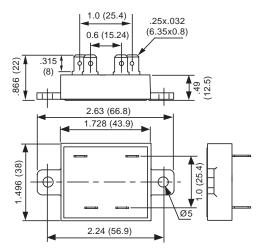


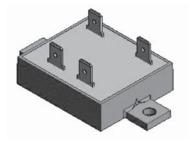
Figure 1 — G relays; dimensions in inches (mm)

INPUT (CONTROL) SPECIFICATION

May

Unite

	IVIIN	wax	Units
Control Range			
G24R	3	32	Vdc
G24D	4	32	Vdc
Input Current Range			
G24R	2	30.5	mAdc
G24D	3	30.5	mAdc
Must Turn-Off Voltage		1	Vdc
Input Resistance (Typical)		1000	Ohms
Reverse Voltage Protection		32	V



FEATURES/BENEFITS

- · Miniature size package
- · Power and control connections by Faston terminals
- Internal VDR protection
- · Excellent thermal performance
- High immunity to surges

DESCRIPTION

The Series G relays are designed for medium-power loads. The design incorporates a thyristor output. The Series G relays utilize optical isolation to protect the control from load transients. An internal MOV is also provided to protect against transient voltages. Its compact size makes it ideal for designs where space is limited.

APPLICATIONS

- Heating control
- Motor control
- · Light dimmers
- Industrial and process control
- On/Off controls of medium-power AC equipment

APPROVALS

UL pending.

CONTROL CHARACTERISTIC

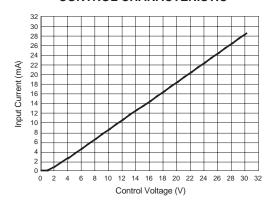


Figure 2 — G relays

A Unit of Teledyne Electronics and Communications

OUTPUT (LOAD) SPECIFICATION						
Min	Max	Units				
Operating Range (See Note 1) 12	320	Vrms				
MOV Clamping Voltage @ 1mA	520	V				
Output Current Range .001	12	Arms				
Maximum Surge Current Rating (Non-Repetitive)						
See Figure 4	260	Α				
On-State Voltage Drop 0.75(le)+0.	.02(le) ²	V				
Zero-Cross Window (Typical)						
G24R R	NA					
G24D D	±12	Vac				
Off-State Leakage Current (60Hz)	0.1	mA				
Turn-On Time (60 Hz)						
FS24R	0.1	ms				
FS24D	8.3	ms				
Turn-Off Time (60 Hz)	8.3	ms				
Off-State dv/dt	500	V/µs				
Maximum di/dt (Non-Repetitive)	50	A/µs				
Operating Frequency Range 0.1	440	Hz				
I ² t for Match Fusing (<8.3ms)	340	A ² S				
Thermal Resistance Junction to Case	5.6	°C/W				

ENVIRONMENTAL SPECIFICATION

	Min	Max	Units
Operating Temperature	-40	100	°C
Storage Temperature	-40	100	°C
Input-Output Isolation	4000		Vrms
Output-Case Isolation	4000		Vrms
Rated Impulse Voltage	4000		Vi

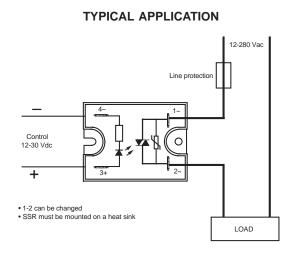


Figure 3 — G relays

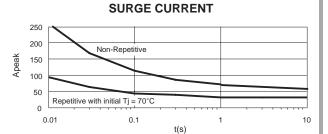


Figure 4 — G relays output current



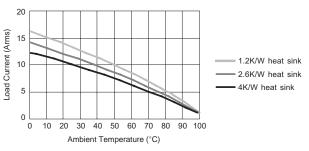


Figure 5 — G relays output current

NOTES:

- Maximum voltage limited by MOV.
 Electrical specifications at 25°C unless otherwise specified.
- 3. For 800Hz applications, contact factory.
- 4. For additional/custom options, contact factory.

X-ON Electronics

Largest Supplier of Electrical and Electronic Components

Click to view similar products for Solid State Relays - Industrial Mount category:

Click to view products by Teledyne manufacturer:

Other Similar products are found below:

6225XXASRS-DC3 D2440-C H10CA4890 D4875C D53TP50DH-10 1395831-1 1616010-6 BR312BY A-1326 AQY210SXE01

AQY221N2SYD01 AQY414SXE01 26532764 H10CA4850 H12CA4890VL RA2410-D06 D1202F D53TP50-10 W230E-1-12 W230T-3
12 W6125ASX-1 W6225DSX-2 W6240DSX-4 W6240DTX-2 1-1617030-3 1-1617033-9 1-1617033-7 MS2-D2420 MS2-D2430 A-1440

4-1617080-0 RJ1P60V50E RN1F48I50 70.362.1028.0 7-1393030-8 Z5.509.0828.0 W230E-2-5 G3RV-SR700-D AC110 G3RV-SR500-AL

AC100 G3RV-SR500-D ACDC24 G3RV-SR500-AL ACDC24 G3RV-SR700-D ACDC24 G3RV-SR700-D ACDC24 G3RV-SR500-D

DC12 G3RV-SR700-A ACDC24 G3RV-SR500-A ACDC24 2912138 2912141 SSRDAC10 CSW2425FG