

0603 Fast Acting SMD **Fuses**

DOC.NO.: ISS:F06F5

INDIVIDUAL SPECIFICATION SHEET

Product Name: 0603 Fast Acting SMD Fuses

Part Number: F06F5

Revision: B









Dongguan TLC Electronic Technology Co., LTD

No.18,5th GaoLi Road, TangXia Town, DongGuan, GuangDong, P.R China 523710

TEL: 86-0769-3892 0511 FAX: 86-0769-8793 2077 Http: www.tlcet.com.cn

Rev.	Effective Date	Changed Contents
Α	2020-9-27	New Release
В	2021-4-7	Update Spedfications

The individual specification sheet are the property of Dongguan TLC electronic technology Co.,Ltd and shall not be copied or used as commercial purposes without permission.

PREPEARED BY	APPROVED BY
杨崎	A Mary



Description

F06F Series are the fuses set the industry standard for performance, reliability and quality. The solder-free design provides excellent on-off and temperature cycling characteristics during use and also makes our SMD fuses more heat and shock tolerant than typical subminiature fuses.

Electrical Characteristics				
Rated Current	1.0ln	2.5In		
5A	4 hour minimum	5 sec maximum		

Features

- > AEC-Q200 Automotive Grade Certified
- Compatible with reflow and wave solder
- Excellent environmental integrity
- One time positive disconnect
- Lead Free and Halogen free material

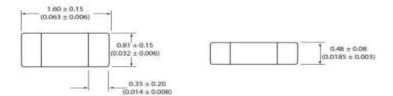
Specifications

	Specification						
Part No.	Rated Voltage DC	Rated Current (A)	Breaking Capacity (A) ¹	Typical Cold. Resistance (mOhms) ²	Typical Voltage Drop (mV)	Typical Pre- Arcing I ² t (A ² Sec) ³	Alpha Mark
F06F0.25		0.250	50A	3250	893	0.00042	D
F06F0.375]	0.375	50A	1800	587	0.00093	E
F06F0.5]	0.500	50A	1070	582	0.001	F
F06F0.75]	0.750	50A	470	427	0.009	G
F06F1		1	50A	250	335	0.011	В
F06F1.5]	1.5	50A	150	270	0.045	Н
F06F2]	2	50A	78	160	0.115	K
F06F2.5	32V	2.5	50A	49	145	0.14	L
F06F3]	3	50A	35	130	0.21	0
F06F3.5		3.5	50A	28	130	0.5	R
F06F4]	4	50A	18	120	0.56	S
F06F5]	5	50A	14	110	1.2	Т
F06F6		6	50A	11	110	1.7	V**
F06F7] [7	50A	9.5	80	2.3	X**
F06F8		8	50A	7	75	3.0	Z**

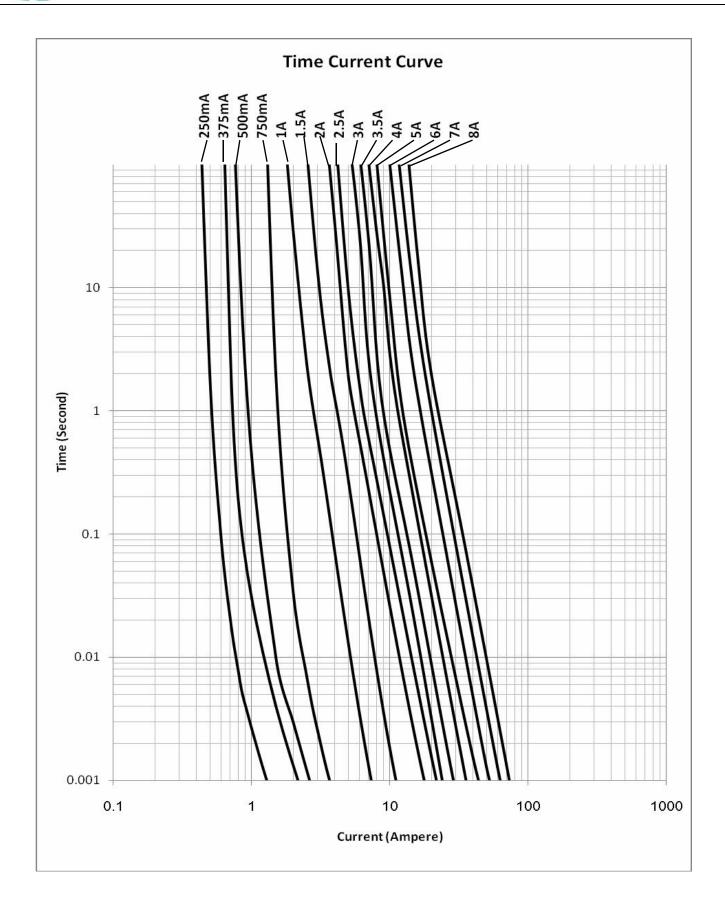
- 1. DC Interrupting Rating (Measured at rated voltage, time constant of less than 50 microseconds, battery source)
- 2. DC Cold Resistance are measured at <10% of rated current in ambient temperature of 25degrees
- 3. Typical Pre-arcing I²t are measured at 10In Current
- ** For 1A-5A, the color of glass coating is Green; for others, it's Blue.

Specifications are subject to change without notice. Application testing is strongly recommended.

Dimension Drawing not to scale (Unit: mm/inch)

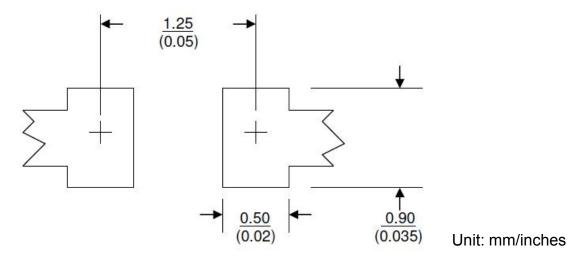








Recommended land pattern



Soldering method

Wave solder

■ Reservoir temperature: 260°C

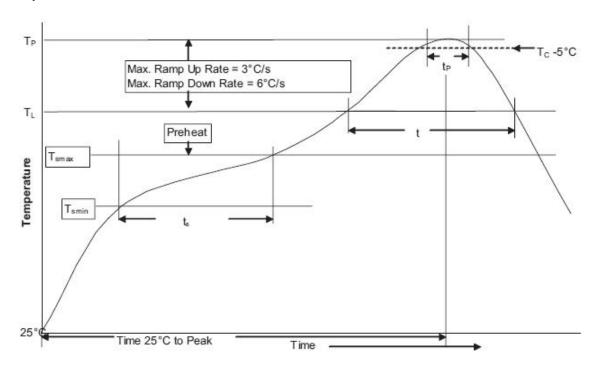
■ Time in reservoir: 10 seconds maximum

> Infrared reflow

■ Temperature: 260°C

■ Time: 30 seconds maximum

Solder reflow profile



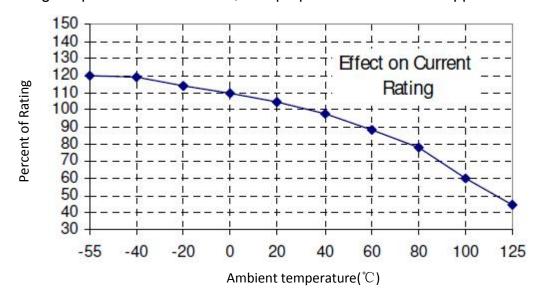


Profile Feature	Lead(Pb) free solder	
Preheat and soak	Temperature min.(T _{smin})	150℃
	Temperature max. (T _{smax})	200℃
	60 - 120 Seconds	
Average ramp up rate T _{smax} to	3°C / Second Max.	
Liquidous temperature (T _L)	217℃	
Time at liquidous (t _L)	60 - 150 Seconds	
Peak package body temperatu	260°C	
Time (t _P) within 5°C of the spec	30 Seconds	
Average ramp-down rate (TP to	6°C / Second Max.	
Time (25°C to Peak Temperatu	8 Minutes Max.	

Temperature Derating Curve

Normal ambient temperature: 23+/-3°C

Operating temperature: -55 ~ 125°C, with proper correction factor applied



Package

5000 fuses on 8mm tape-and-reel on a 7 inch (178mm) reel per EIA Standard 481.

--- End of Document ---

X-ON Electronics

Largest Supplier of Electrical and Electronic Components

Click to view similar products for Surface Mount Fuses category:

Click to view products by TLC manufacturer:

Other Similar products are found below:

FHC20402ADTP NFVC6125S0R50TRF SFT-125MA TF16SN2.00TTD 7010.9810.57 FCC16501ABTP FCC16102ABTP FHC16322ADTP 0308.250UR 0308.375UR 0308.500UR 0308.750UR 0308001.UR 030801.5UR FCC16202ABTP F0603G0R03FNTR SKY87604-12 SKY87604-11 SKY87604-13 3404.0110.22 7010.9962.63 R451003.L R451.500L R451001.L 3-103-119 3-103-123 122 30A 36V SGB401 SGB075 S1206-FC-1.0A S1206-S-2.0A CFS06V3TR63 F06F3 F12F7 F12T20 F06F0.25 F06T0.5 F12F2.5 F12F0.25 F06F1 F06F8 F06T1 F12F10 F06F2 F06F0.75 F06F6 F06F1.5 F06T2 F12F3.5 F12T5