

XP233N0501TR-G

N-channel MOSFET 30V, 0.5A

ETR11043-001

■FEATURES

On-State Resistance : $R_{DS}(on)=1.5\Omega$ @V_{GS} =4.5V

Driving Voltage : 2.5V

Environmentally Friendly : EU RoHS Compliant, Pb Free

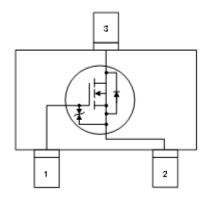
■ APPLICATIONS

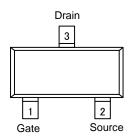
Switching

■EQUIVALENT CIRCUIT

■PIN CONFIGURATION

●SOT-23(TO-236)





■ PRODUCT NAME

PRODUCT NAME	PACKAGE	ORDER UNIT	
XP233N0501TR-G *	SOT-23(TO-236)	3,000 pcs/ Reel	

^{*} The "-G" suffix denotes Halogen and Antimony free as well as being fully EU RoHS compliant

■ ABSOLUTE MAXIMUM RATINGS

Ta=25°C

PARAMETER	SYMBOL RATINGS		UNITS
Drain-Source Voltage	V _{DSS}	30	V
Gate-Source Voltage	V _{GSS}	±20	V
Drain Current (DC)	ID	0.5	Α
Drain Current(Pulse) (*1)	I _{DP}	1	Α
Channel Power Dissipation (*2)	P _d	0.4	W
Junction Temperature	TJ	150	°C
Storage Temperature	T _{stg}	-55~+150	°C

^(*1)PW≦10µs,duty cycle≦1%

^(*2)When implemented on a PCB defined by JESD51-7

XP233N0501TR-G

■ELECTRICAL CHARACTERISTICS

Ta=25°C

PARAMETER	SYMBOL	SYMBOL TEST CONDITIONS		TYP.	MAX.	UNITS
Drain-Source Breakdown Voltage	$V_{(BR)DSS}$	I _D = 250μA, V _{GS} = 0V	30	=	-	V
Drain-Source Leakage Current	I _{DSS}	V _{DS} = 30V, V _{GS} = 0V	-	-	1	μΑ
Gate-Source Leakage Current	I _{GSS}	$V_{GS} = \pm 15V, V_{DS} = 0V$	-	-	±10	μΑ
Gate Threshold Voltage	$V_{GS(off)}$	I _D = 250uA, V _{DS} = V _{GS}	0.9	1.3	1.7	V
Drain-Source On Resistance	C	V _{GS} = 4.5V, I _D = 100mA	-	0.6	1.5	Ω
	$R_{DS(on)}$	V _{GS} = 2.5V, I _D = 100mA	-	1.5	4	Ω
Input Capacitance	Ciss	10)/)/ 0)/	-	40	-	pF
Output Capacitance	Coss	V_{DS} = 10V, V_{GS} = 0V f= 1MHz	-	12	-	pF
Reverse Transfer Capacitance	Crss		-	6	-	pF
Turn-on Delay Time	t _{d(on)}		-	7	-	ns
Rise Time	t _r	V _{DD} = 10V, I _D = 200mA	-	5	-	ns
Turn-off Delay Time	t _{d(off)}	V _{GS} = 10V	-	30	-	ns
Fall Time	t _f		-	8	-	ns
Total Gate Charge	Q_g	\/ 40\/ L 050 A	-	0.78	-	nC
Gate-Source Charge	Q_{gs}	V _{DS} = 10V, I _D = 250mA	-	0.1	-	nC
Gate-Drain Charge	Q_{gd}	V _{GS} = 10V	-	0.16	-	nC
Diode Forward Voltage	V _{SD}	I _S = 100mA, V _{GS} = 0V	-	0.7	1.1	V

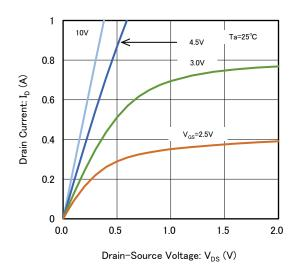
■NOTES ON USE

- 1. Please use this IC within the absolute maximum ratings.

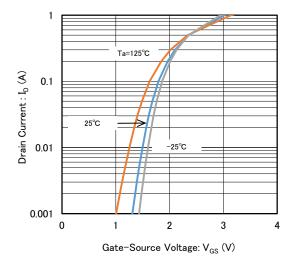
 Even within the ratings, in case of high load use continuously such as high temperature, high voltage, high current and thermal stress may cause reliability degradation of the IC.
- Torex places an importance on improving our products and their reliability.We request that users incorporate fail-safe designs and post-aging protection treatment when using Torex products in their systems.

■TYPICAL PERFORMANCE CHARACTERISTICS

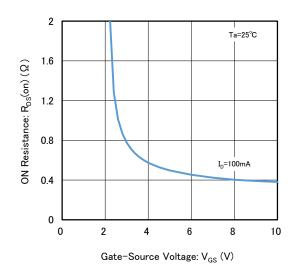
(1) Drain Current vs. Drain-Source Voltage



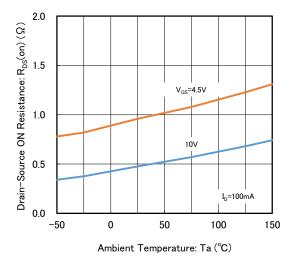
(2) Drain Current vs. Gate-Source Voltage



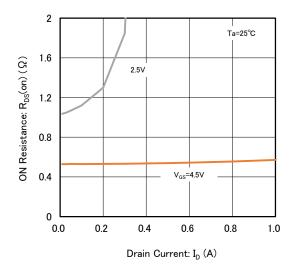
(3) Drain-Source On Resistance vs. Gate-Source Voltage



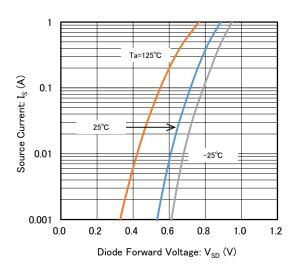
(4) Drain-Source On Resistance vs. Ambient Temperature



(5) Drain-Source On Resistance vs. Drain Current



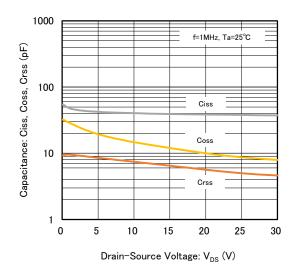
(6) Source Current vs. Diode Forward Voltage



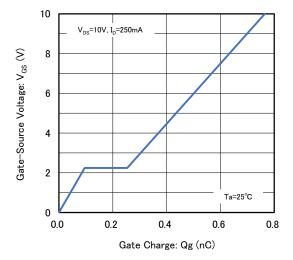
XP233N0501TR-G

■TYPICAL PERFORMANCE CHARACTERISTICS

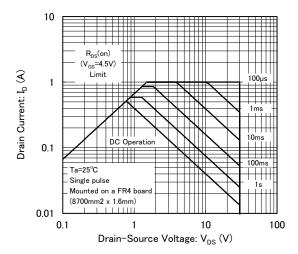
(7) Ciss, Coss, Crss vs. Drain-Source Voltage



(8) Gate-Source Voltage vs. Gate Charge



(9) Area of Safe Operation



■PACKAGING INFORMATION

For the latest package information go to, www.torexsemi.com/technical-support/packages

PACKAGE	OUTLINE / LAND PATTERN	THERMAL CHARACTERISTICS	
SOT-23(TO-236)	SOT-23(TO-236) PKG	JESD51-7 Board	SOT-23(TO-236) PowerDissipation

■MARKING RULE

●SOT-23(TO-236)

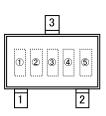
① ②, ③represents product series

	MARK		PRODUCT SERIES
1	2	3	PRODUCT SERIES
3	3	N	XP233N0501**-G

④, ⑤ represents production lot number 01 to 09, 0A to 0Z, 11 to 9Z, A1 to A9, AA to AZ, B1 to ZZ repeated (G, I, J, O, Q, W excluded)

*No character inversion used

SOT-23(TO-236)



- The product and product specifications contained herein are subject to change without notice to improve performance characteristics. Consult us, or our representatives before use, to confirm that the information in this datasheet is up to date.
- 2. The information in this datasheet is intended to illustrate the operation and characteristics of our products. We neither make warranties or representations with respect to the accuracy or completeness of the information contained in this datasheet nor grant any license to any intellectual property rights of ours or any third party concerning with the information in this datasheet.
- Applicable export control laws and regulations should be complied and the procedures required by such laws and regulations should also be followed, when the product or any information contained in this datasheet is exported.
- 4. The product is neither intended nor warranted for use in equipment of systems which require extremely high levels of quality and/or reliability and/or a malfunction or failure which may cause loss of human life, bodily injury, serious property damage including but not limited to devices or equipment used in 1) nuclear facilities, 2) aerospace industry, 3) medical facilities, 4) automobile industry and other transportation industry and 5) safety devices and safety equipment to control combustions and explosions. Do not use the product for the above use unless agreed by us in writing in advance.
- 5. Although we make continuous efforts to improve the quality and reliability of our products; nevertheless Semiconductors are likely to fail with a certain probability. So in order to prevent personal injury and/or property damage resulting from such failure, customers are required to incorporate adequate safety measures in their designs, such as system fail safes, redundancy and fire prevention features.
- 6. Our products are not designed to be Radiation-resistant.
- 7. Please use the product listed in this datasheet within the specified ranges.
- 8. We assume no responsibility for damage or loss due to abnormal use.
- 9. All rights reserved. No part of this datasheet may be copied or reproduced unless agreed by Torex Semiconductor Ltd in writing in advance.

TOREX SEMICONDUCTOR LTD.

X-ON Electronics

Largest Supplier of Electrical and Electronic Components

Click to view similar products for MOSFET category:

Click to view products by Torex Semiconductor manufacturer:

Other Similar products are found below:

614233C 648584F IRFD120 JANTX2N5237 2N7000 FCA20N60_F109 FDZ595PZ 2SK2545(Q,T) 405094E 423220D

TPCC8103,L1Q(CM MIC4420CM-TR VN1206L 614234A 715780A NTNS3166NZT5G SSM6J414TU,LF(T 751625C

IPS70R2K0CEAKMA1 BUK954R8-60E DMN3404LQ-7 NTE6400 SQJ402EP-T1-GE3 2SK2614(TE16L1,Q) 2N7002KW-FAI

DMN1017UCP3-7 EFC2J004NUZTDG ECH8691-TL-W FCAB21350L1 P85W28HP2F-7071 DMN1053UCP4-7 NTE221 NTE2384

NTE2903 NTE2941 NTE2945 NTE2946 NTE2960 NTE2967 NTE2969 NTE2976 NTE455 NTE6400A NTE2910 NTE2916 NTE2956

NTE2911 US6M2GTR TK10A80W,S4X(S SSM6P69NU,LF