Bipolar Transistors Silicon PNP Epitaxial Type

# 2SA1586

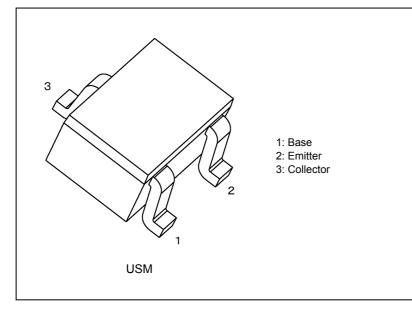
#### 1. Applications

- Low-Frequency Amplifiers
- Audio Frequency General Purpose Amplifier Applications

#### 2. Features

- (1) AEC-Q101 qualified (Please see the orderable part number list)
- (2) High voltage:  $V_{CEO} = -50 \text{ V}$
- (3) High collector current:  $I_C = -150 \text{ mA} \text{ (max)}$
- (4) High  $h_{FE}$ :  $h_{FE} = 70$  to 400
- (5) Excellent  $h_{FE}$  linearity:  $h_{FE}$  (I<sub>C</sub> = -0.1 mA)/ $h_{FE}$  (I<sub>C</sub> = -2 mA) = 0.95 (typ.)
- (6) Low noise: NF = 1 dB (typ.), 10 dB (max)
- (7) Complementary to 2SC4116
- (8) Small package

#### 3. Packaging



#### 4. Orderable part number

| Orderable part number |                 | AEC-Q101 | AEC-Q101 |                | Note     |  |
|-----------------------|-----------------|----------|----------|----------------|----------|--|
| 2SA1586-O             | 2SA1586-O,LF    | _        |          | General Use    |          |  |
|                       | 2SA1586-O,LXGF  | YES      | (Note 1) | Unintended Use | (Note 1) |  |
|                       | 2SA1586-O,LXHF  | YES      |          | Automotive Use |          |  |
| 2SA1586-Y             | 2SA1586-Y,LF    | _        |          | General Use    |          |  |
|                       | 2SA1586-Y,LXGF  | YES      | (Note 1) | Unintended Use | (Note 1) |  |
|                       | 2SA1586-Y,LXHF  | YES      |          | Automotive Use |          |  |
| 2SA1586-GR            | 2SA1586-GR,LF   | _        |          | General Use    |          |  |
|                       | 2SA1586-GR,LXGF | YES      | (Note 1) | Unintended Use | (Note 1) |  |
|                       | 2SA1586-GR,LXHF | YES      |          | Automotive Use |          |  |

Note 1: For more information, please contact our sales or use the inquiry form on our website.

#### 5. Absolute Maximum Ratings (Note) (Unless otherwise specified, $T_a = 25$ °C)

| Characteristics             |                    |                  | Rating     | Unit |
|-----------------------------|--------------------|------------------|------------|------|
| Collector-base voltage      |                    |                  | -50        | V    |
| Collector-emitter voltage   |                    |                  | -50        | V    |
| Emitter-base voltage        |                    | V <sub>EBO</sub> | -5         | V    |
| Collector current (DC)      |                    |                  | -150       | mA   |
| Base current                |                    | Ι <sub>Β</sub>   | -30        | mA   |
| Collector power dissipation | (Note 2), (Note 4) | Pc               | 200        | mW   |
|                             | (Note 3)           |                  | 100        |      |
| Junction temperature        | (Note 2)           | Tj               | 150        | °C   |
|                             | (Note 3)           |                  | 125        |      |
| Storage temperature         | (Note 2)           | T <sub>stg</sub> | -55 to 150 | °C   |
|                             | (Note 3)           |                  | -55 to 125 | 1    |

Note: Using continuously under heavy loads (e.g. the application of high temperature/current/voltage and the significant change in temperature, etc.) may cause this product to decrease in the reliability significantly even if the operating conditions (i.e. operating temperature/current/voltage, etc.) are within the absolute maximum ratings.

Please design the appropriate reliability upon reviewing the Toshiba Semiconductor Reliability Handbook ("Handling Precautions"/"Derating Concept and Methods") and individual reliability data (i.e. reliability test report and estimated failure rate, etc).

Note 2: For devices with the ordering part number ending in LF(T.

Note 3: For devices with the ordering part number ending in XGF(T, XHF(T, T))

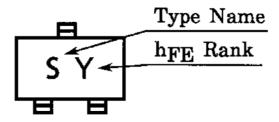
Note 4: Device mounted on an 25.4 mm  $\times$  25.4 mm  $\times$  1.6 mm FR4 glass epoxy board (Cu pad: 0.5 mm<sup>2</sup>  $\times$  3)

#### 6. Electrical Characteristics (Unless otherwise specified, T<sub>a</sub> = 25 °C)

| Characteristics                      | Symbol               | Note     | Test Condition   | Min | Тур. | Max  | Unit |
|--------------------------------------|----------------------|----------|--|-----|------|------|------|
| Collector cut-off current            | I <sub>CBO</sub>     |          | V <sub>CB</sub> = -50 V, I <sub>E</sub> = 0 A  |     | _    | -0.1 | μA   |
| Emitter cut-off current              | I <sub>EBO</sub>     |          | V <sub>EB</sub> = -5 V, I <sub>C</sub> = 0 A   | _   | _    | -0.1 | μA   |
| DC current gain                      | h <sub>FE</sub>      | (Note 5) | V <sub>CE</sub> = -6 V, I <sub>C</sub> = -2 mA   | 70  | _    | 400  | _    |
| Collector-emitter saturation voltage | V <sub>CE(sat)</sub> |          | I <sub>C</sub> = -100 mA, I <sub>B</sub> = -10 mA                                      | —   | -0.1 | -0.3 | V    |
| Transition frequency                 | f <sub>T</sub>       |          | V <sub>CE</sub> = -10 V, I <sub>C</sub> = -1 mA  | 80  | _    | _    | MHz  |
| Collector output capacitance         | C <sub>ob</sub>      |          | V <sub>CB</sub> = -10 V, I <sub>E</sub> = 0 A, f = 1 MHz                               |     | 4    | 7    | pF   |
| Noise figure                         | NF                   |          | V <sub>CE</sub> = -6 V, I <sub>C</sub> = -0.1 mA,<br>f = 1 kHz, R <sub>G</sub> = 10 kΩ | —   | 1.0  | 10   | dB   |

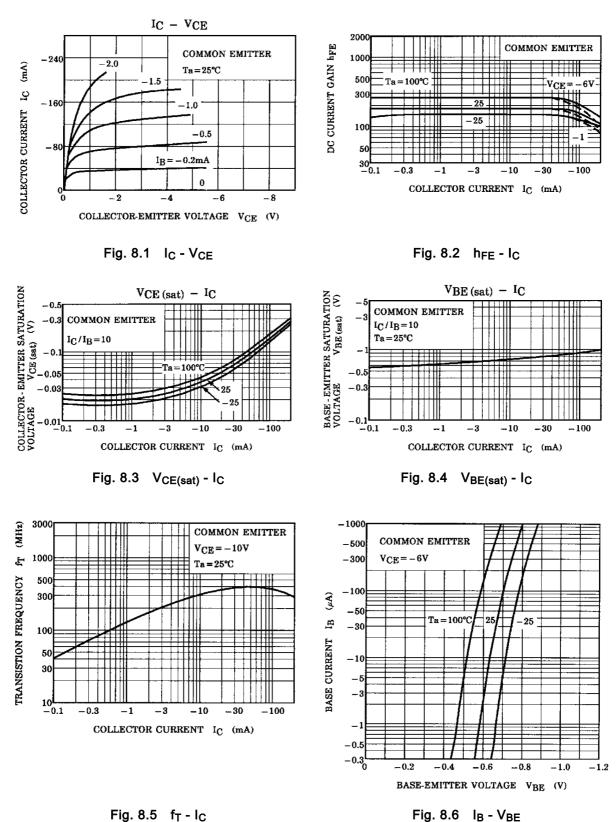
Note 5: h<sub>FE</sub> classification O (O): 70 to 140, Y (Y): 120 to 240, GR (G): 200 to 400 () marking symbol

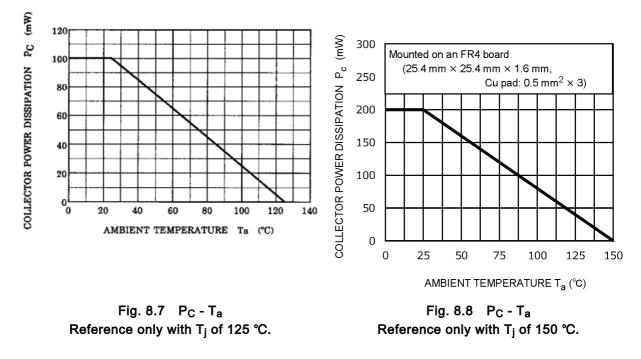
### 7. Marking



2SA1586

#### 8. Characteristics Curves (Note)



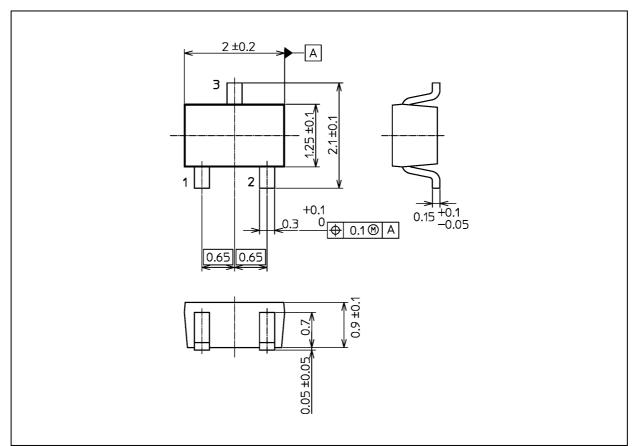


Note: The above characteristics curves are presented for reference only and not guaranteed by production test, unless otherwise noted.

### 2SA1586

#### Package Dimensions

Unit: mm



#### Weight: 6.0 mg (typ.)

| Package Name(s) |  |  |
|-----------------|--|--|
| TOSHIBA: 2-2E1S |  |  |
| Nickname: USM   |  |  |

#### **RESTRICTIONS ON PRODUCT USE**

Toshiba Corporation and its subsidiaries and affiliates are collectively referred to as "TOSHIBA". Hardware, software and systems described in this document are collectively referred to as "Product".

- TOSHIBA reserves the right to make changes to the information in this document and related Product without notice.
- This document and any information herein may not be reproduced without prior written permission from TOSHIBA. Even with TOSHIBA's
  written permission, reproduction is permissible only if reproduction is without alteration/omission.
- Though TOSHIBA works continually to improve Product's quality and reliability, Product can malfunction or fail. Customers are responsible for complying with safety standards and for providing adequate designs and safeguards for their hardware, software and systems which minimize risk and avoid situations in which a malfunction or failure of Product could cause loss of human life, bodily injury or damage to property, including data loss or corruption. Before customers use the Product, create designs including the Product, or incorporate the Product into their own applications, customers must also refer to and comply with (a) the latest versions of all relevant TOSHIBA information, including without limitation, this document, the specifications, the data sheets and application notes for Product and the precautions and conditions set forth in the "TOSHIBA Semiconductor Reliability Handbook" and (b) the instructions for the applications, including but not limited to (a) determining the appropriateness of the use of this Product in such design or applications; (b) evaluating and determining the applicability of any information contained in this document, or in charts, diagrams, programs, algorithms, sample application circuits, or any other referenced documents; and (c) validating all operating parameters for such designs and applications.
- PRODUCT IS NEITHER INTENDED NOR WARRANTED FOR USE IN EQUIPMENTS OR SYSTEMS THAT REQUIRE EXTRAORDINARILY HIGH LEVELS OF QUALITY AND/OR RELIABILITY, AND/OR A MALFUNCTION OR FAILURE OF WHICH MAY CAUSE LOSS OF HUMAN LIFE, BODILY INJURY, SERIOUS PROPERTY DAMAGE AND/OR SERIOUS PUBLIC IMPACT ("UNINTENDED USE").

Except for specific applications as expressly stated in this document, Unintended Use includes, without limitation, equipment used in nuclear facilities, equipment used in the aerospace industry, lifesaving and/or life supporting medical equipment, equipment used for automobiles, trains, ships and other transportation, traffic signaling equipment, equipment used to control combustions or explosions, safety devices, elevators and escalators, and devices related to power plant.

IF YOU USE PRODUCT FOR UNINTENDED USE, TOSHIBA ASSUMES NO LIABILITY FOR PRODUCT. For details, please contact your TOSHIBA sales representative or contact us via our website.

- Do not disassemble, analyze, reverse-engineer, alter, modify, translate or copy Product, whether in whole or in part.
- Product shall not be used for or incorporated into any products or systems whose manufacture, use, or sale is prohibited under any
  applicable laws or regulations.
- The information contained herein is presented only as guidance for Product use. No responsibility is assumed by TOSHIBA for any infringement of patents or any other intellectual property rights of third parties that may result from the use of Product. No license to any intellectual property right is granted by this document, whether express or implied, by estoppel or otherwise.
- ABSENT A WRITTEN SIGNED AGREEMENT, EXCEPT AS PROVIDED IN THE RELEVANT TERMS AND CONDITIONS OF SALE FOR PRODUCT, AND TO THE MAXIMUM EXTENT ALLOWABLE BY LAW, TOSHIBA (1) ASSUMES NO LIABILITY WHATSOEVER, INCLUDING WITHOUT LIMITATION, INDIRECT, CONSEQUENTIAL, SPECIAL, OR INCIDENTAL DAMAGES OR LOSS, INCLUDING WITHOUT LIMITATION, LOSS OF PROFITS, LOSS OF OPPORTUNITIES, BUSINESS INTERRUPTION AND LOSS OF DATA, AND (2) DISCLAIMS ANY AND ALL EXPRESS OR IMPLIED WARRANTIES AND CONDITIONS RELATED TO SALE, USE OF PRODUCT, OR INFORMATION, INCLUDING WARRANTIES OR CONDITIONS OF MERCHANTABILITY, FITNESS FOR A PARTICULAR PURPOSE, ACCURACY OF INFORMATION, OR NONINFRINGEMENT.
- Do not use or otherwise make available Product or related software or technology for any military purposes, including without limitation, for the design, development, use, stockpiling or manufacturing of nuclear, chemical, or biological weapons or missile technology products (mass destruction weapons). Product and related software and technology may be controlled under the applicable export laws and regulations including, without limitation, the Japanese Foreign Exchange and Foreign Trade Law and the U.S. Export Administration Regulations. Export and re-export of Product or related software or technology are strictly prohibited except in compliance with all applicable export laws and regulations.
- Please contact your TOSHIBA sales representative for details as to environmental matters such as the RoHS compatibility of Product. Please use Product in compliance with all applicable laws and regulations that regulate the inclusion or use of controlled substances, including without limitation, the EU RoHS Directive. TOSHIBA ASSUMES NO LIABILITY FOR DAMAGES OR LOSSES OCCURRING AS A RESULT OF NONCOMPLIANCE WITH APPLICABLE LAWS AND REGULATIONS.

### **TOSHIBA ELECTRONIC DEVICES & STORAGE CORPORATION**

https://toshiba.semicon-storage.com/

### **X-ON Electronics**

Largest Supplier of Electrical and Electronic Components

Click to view similar products for Bipolar Transistors - BJT category:

Click to view products by Toshiba manufacturer:

Other Similar products are found below :

619691C MCH4017-TL-H BC546/116 BC557/116 BSW67A NTE158 NTE187A NTE195A NTE2302 NTE2330 NTE63 C4460 2SA1419T-TD-H 2SA1721-O(TE85L,F) 2SA2126-E 2SB1204S-TL-E 2SD2150T100R SP000011176 FMMTA92QTA 2N2369ADCSM 2N5769 2SC2412KT146S 2SC5490A-TL-H 2SD1816S-TL-E 2SD1816T-TL-E CMXT2207 TR CPH6501-TL-E MCH4021-TL-E US6T6TR NJL0281DG 732314D CMXT3906 TR CPH3121-TL-E CPH6021-TL-H 873787E IMZ2AT108 UMX21NTR MCH6102-TL-E FP204-TL-E NJL0302DG 2N3583 2SA1434-TB-E 2SC3143-4-TB-E 2SD1621S-TD-E NTE103 30A02MH-TL-E NSV40301MZ4T1G NTE101 NTE13 NTE15