TOSHIBA Transistor Silicon NPN Epitaxial Type (PCT Process)

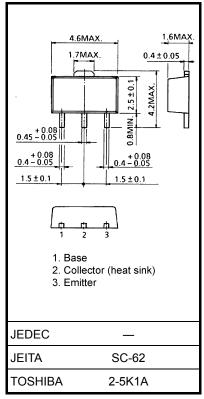
2SC2873

Power Amplifier Applications Power Switching Applications

- Low saturation voltage: V_{CE} (sat) = 0.5 V (max) (IC = 1 A)
- High-speed switching time: $t_{stg} = 1.0 \ \mu s \ (typ.)$
- Small flat package
- Pc = 1.0 to 2.0 W (mounted on a ceramic substrate)
- Complementary to 2SA1213

Absolute Maximum Ratings (Ta = 25°C)

Characteristics	Symbol	Rating	Unit	
Collector-base voltage	V _{CBO}	50	V	
Collector-emitter voltage	V _{CEO}	50	V	
Emitter-base voltage	V _{EBO}	5	V	
Collector current	Ι _C	2	А	
Base current	Ι _Β	0.4	А	
Collector power dissipation	P _C	500	mW	
	PC	1000		
	(Note 1)	1000		
Junction temperature	Tj	150	°C	
Storage temperature range	T _{stg}	−55 to 150	°C	



Weight: 0.05 g (typ.)

Note 1: Mounted on a ceramic substrate (250 mm² × 0.8 t)

Note 2: Using continuously under heavy loads (e.g. the application of high temperature/current/voltage and the significant change in temperature, etc.) may cause this product to decrease in the reliability significantly even if the operating conditions (i.e. operating temperature/current/voltage, etc.) are within the absolute maximum ratings.

Please design the appropriate reliability upon reviewing the Toshiba Semiconductor Reliability Handbook ("Handling Precautions"/Derating Concept and Methods) and individual reliability data (i.e. reliability test report and estimated failure rate, etc).

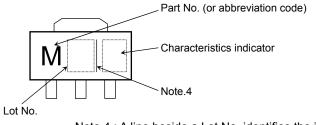
Unit: mm

Electrical Characteristics (Ta = 25°C)

Charae	cteristics	Symbol	Test Condition	Min	Тур.	Max	Unit
Collector cut-off current		I _{CBO}	$V_{CB} = 50 \text{ V}, \text{ I}_{E} = 0$	_	_	0.1	μA
Emitter cut-off current		I _{EBO}	V _{EB} = 5 V, I _C = 0		_	0.1	μA
Collector-emitter b	reakdown voltage	V (BR) CEO	I _C = 10 mA, I _B = 0	50	_	_	V
DC current gain		h _{FE (1)} (Note 3)	V _{CE} = 2 V, I _C = 0.5 A	70	_	240	_
		h _{FE (2)}	V _{CE} = 2 V, I _C = 2.0 A	20	_	_	
Collector-emitter saturation voltage		V _{CE (sat)}	I _C = 1 A, I _B = 0.05 A	_	_	0.5	V
Base-emitter saturation voltage		V _{BE (sat)}	I _C = 1 A, I _B = 0.05 A	_	_	1.2	V
Transition frequency		f _T	V _{CE} = 2 V, I _C = 0.5 A	_	120	_	MHz
Collector output capacitance		C _{ob}	V _{CB} = 10 V, I _E = 0, f = 1 MHz	_	30	_	pF
Switching time	Turn-on time	t _{on}	OUTPUT $20 \ \mu s \ INPUT$ I_{B1} I_{B2} I_{B2} I_{B2} I_{B2} I_{B2} I_{B2} I_{B2} I_{B2} I_{B1} I_{B1} I_{B1} I_{B2} I_{B2} I_{B2} I_{B2} I_{B2} I_{B2} I_{B1} I_{B2}	_	0.1	_	µs
	Storage time	t _{stg}			1.0	—	
	Fall time	tf	I _{B1} = −I _{B2} = 0.05 A, DUTY CYCLE ≤ 1%	_	0.1	_	

Note 3: $h_{FE(1)}$ classification O: 70 to 140, Y: 120 to 240

Marking

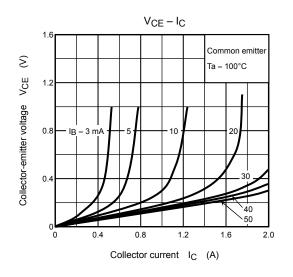


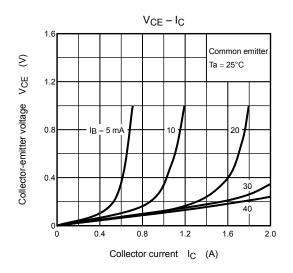
Note 4 : A line beside a Lot No. identifies the indication of product Labels. Without a line: [[Pb]]/INCLUDES > MCV With a line : [[G]]/RoHS COMPATIBLE or [[G]]/RoHS [[Pb]]

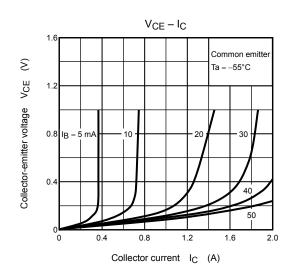
Please contact your TOSHIBA sales representative for details as to environmental matters such as the RoHS compatibility of Product.

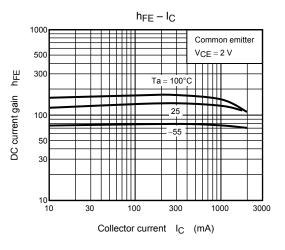
The RoHS is the Directive 2011/65/EU of the European Parliament and of the Council of 8 June 2011 on the restriction of the use of certain hazardous substances in electrical and electronic equipment.

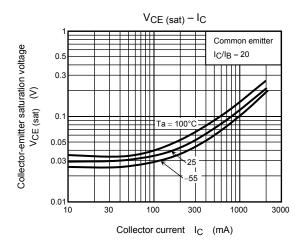
TOSHIBA

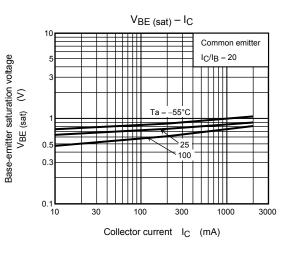




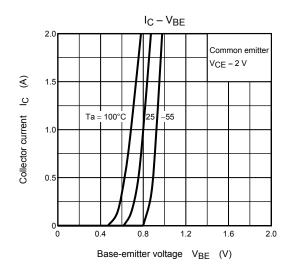


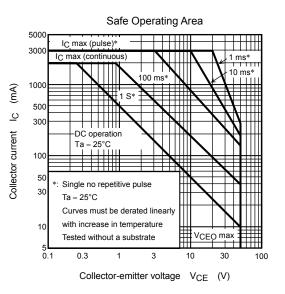


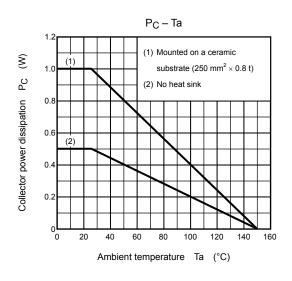




TOSHIBA







RESTRICTIONS ON PRODUCT USE

- Toshiba Corporation, and its subsidiaries and affiliates (collectively "TOSHIBA"), reserve the right to make changes to the information in this document, and related hardware, software and systems (collectively "Product") without notice.
- This document and any information herein may not be reproduced without prior written permission from TOSHIBA. Even with TOSHIBA's written permission, reproduction is permissible only if reproduction is without alteration/omission.
- Though TOSHIBA works continually to improve Product's quality and reliability, Product can malfunction or fail. Customers are responsible for complying with safety standards and for providing adequate designs and safeguards for their hardware, software and systems which minimize risk and avoid situations in which a malfunction or failure of Product could cause loss of human life, bodily injury or damage to property, including data loss or corruption. Before customers use the Product, create designs including the Product, or incorporate the Product into their own applications, customers must also refer to and comply with (a) the latest versions of all relevant TOSHIBA information, including without limitation, this document, the specifications, the data sheets and application notes for Product and the precautions and conditions set forth in the "TOSHIBA Semiconductor Reliability Handbook" and (b) the instructions for the application with which the Product will be used with or for. Customers are solely responsible for all aspects of their own product design or applications, including but not limited to (a) determining the appropriateness of the use of this Product in such design or applications; (b) evaluating and determining the applicability of any information contained in this document, or in charts, diagrams, programs, algorithms, sample application circuits, or any other referenced documents; and (c) validating all operating parameters for such designs and applications. TOSHIBA ASSUMES NO LIABILITY FOR CUSTOMERS' PRODUCT DESIGN OR APPLICATIONS.
- PRODUCT IS NEITHER INTENDED NOR WARRANTED FOR USE IN EQUIPMENTS OR SYSTEMS THAT REQUIRE EXTRAORDINARILY HIGH LEVELS OF QUALITY AND/OR RELIABILITY, AND/OR A MALFUNCTION OR FAILURE OF WHICH MAY CAUSE LOSS OF HUMAN LIFE, BODILY INJURY, SERIOUS PROPERTY DAMAGE AND/OR SERIOUS PUBLIC IMPACT ("UNINTENDED USE"). Except for specific applications as expressly stated in this document, Unintended Use includes, without limitation, equipment used in nuclear facilities, equipment used in the aerospace industry, medical equipment, equipment used for automobiles, trains, ships and other transportation, traffic signaling equipment, equipment used to control combustions or explosions, safety devices, elevators and escalators, devices related to electric power, and equipment used in finance-related fields. IF YOU USE PRODUCT FOR UNINTENDED USE, TOSHIBA ASSUMES NO LIABILITY FOR PRODUCT. For details, please contact your TOSHIBA sales representative.
- Do not disassemble, analyze, reverse-engineer, alter, modify, translate or copy Product, whether in whole or in part.
- Product shall not be used for or incorporated into any products or systems whose manufacture, use, or sale is prohibited under any
 applicable laws or regulations.
- The information contained herein is presented only as guidance for Product use. No responsibility is assumed by TOSHIBA for any infringement of patents or any other intellectual property rights of third parties that may result from the use of Product. No license to any intellectual property right is granted by this document, whether express or implied, by estoppel or otherwise.
- ABSENT A WRITTEN SIGNED AGREEMENT, EXCEPT AS PROVIDED IN THE RELEVANT TERMS AND CONDITIONS OF SALE FOR PRODUCT, AND TO THE MAXIMUM EXTENT ALLOWABLE BY LAW, TOSHIBA (1) ASSUMES NO LIABILITY WHATSOEVER, INCLUDING WITHOUT LIMITATION, INDIRECT, CONSEQUENTIAL, SPECIAL, OR INCIDENTAL DAMAGES OR LOSS, INCLUDING WITHOUT LIMITATION, LOSS OF PROFITS, LOSS OF OPPORTUNITIES, BUSINESS INTERRUPTION AND LOSS OF DATA, AND (2) DISCLAIMS ANY AND ALL EXPRESS OR IMPLIED WARRANTIES AND CONDITIONS RELATED TO SALE, USE OF PRODUCT, OR INFORMATION, INCLUDING WARRANTIES OR CONDITIONS OF MERCHANTABILITY, FITNESS FOR A PARTICULAR PURPOSE, ACCURACY OF INFORMATION, OR NONINFRINGEMENT.
- Do not use or otherwise make available Product or related software or technology for any military purposes, including without
 limitation, for the design, development, use, stockpiling or manufacturing of nuclear, chemical, or biological weapons or missile
 technology products (mass destruction weapons). Product and related software and technology may be controlled under the
 applicable export laws and regulations including, without limitation, the Japanese Foreign Exchange and Foreign Trade Law and the
 U.S. Export Administration Regulations. Export and re-export of Product or related software or technology are strictly prohibited
 except in compliance with all applicable export laws and regulations.
- Please contact your TOSHIBA sales representative for details as to environmental matters such as the RoHS compatibility of Product. Please use Product in compliance with all applicable laws and regulations that regulate the inclusion or use of controlled substances, including without limitation, the EU RoHS Directive. TOSHIBA ASSUMES NO LIABILITY FOR DAMAGES OR LOSSES OCCURRING AS A RESULT OF NONCOMPLIANCE WITH APPLICABLE LAWS AND REGULATIONS.

X-ON Electronics

Largest Supplier of Electrical and Electronic Components

Click to view similar products for Bipolar Transistors - BJT category:

Click to view products by Toshiba manufacturer:

Other Similar products are found below :

 619691C
 MCH4017-TL-H
 MMBT-2369-TR
 BC546/116
 BC557/116
 BSW67A
 NJVMJD148T4G
 NTE123AP-10
 NTE153MCP
 NTE16

 NTE195A
 NTE92
 C4460
 2N4401-A
 2N6728
 2SA1419T-TD-H
 2SA2126-E
 2SB1204S-TL-E
 2SC2712S-GR,LF
 2SC5488A-TL-H

 2SD2150T100R
 SP000011176
 2N2907A
 2N3904-NS
 2N5769
 2SC2412KT146S
 2SD1816S-TL-E
 CPH6501-TL-E
 MCH4021-TL-E

 MJE340
 US6T6TR
 NJL0281DG
 732314D
 CPH3121-TL-E
 CPH6021-TL-H
 873787E
 IMZ2AT108
 UMX21NTR
 MCH6102-TL-E

 NJL0302DG
 2N3583
 30A02MH-TL-E
 NSV40301MZ4T1G
 NTE13
 NTE26
 NTE323
 NTE350
 NTE81
 STX83003-AP