Unit: mm

TOSHIBA Transistor Silicon NPN Epitaxial Type

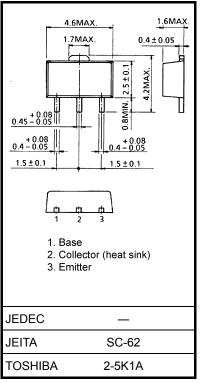
2SC5810

High-Speed Switching Applications DC-DC Converter Applications Strobe Applications

- High DC current gain: h_{FE} = 400 to 1000 (I_C = 0.1 A)
- Low collector-emitter saturation voltage: V_{CE (sat)} = 0.17 V (max)
- High-speed switching: t_f = 85 ns (typ.)

Absolute Maximum Ratings (Ta = 25°C)

Characteristics		Symbol	Rating	Unit	
Collector-base voltage		V _{CBO}	100	V	
Collector-emitter voltage		V _{CEX}	80	V	
		V _{CEO}	50		
Emitter-base voltage		V _{EBO}	7	V	
Collector current	DC	IC	1.0	Α	
	Pulse	I _{CP}	2.0		
Base current		I _B	0.1	Α	
Collector power dissipation	DC	P _C (Note 1)	2.0	W	
	t = 10 s	FC (Note 1)	1.0		
Junction temperature		Tj	150	°C	
Storage temperature range		T _{stg}	-55 to 150	°C	



Weight: 0.05 g (typ.)

- Note 1: Mounted on an FR4 board (glass epoxy, 1.6 mm thick, Cu area: 645 mm²)
- Note 2: Using continuously under heavy loads (e.g. the application of high temperature/current/voltage and the significant change in temperature, etc.) may cause this product to decrease in the reliability significantly even if the operating conditions (i.e. operating temperature/current/voltage, etc.) are within the absolute maximum ratings.

Please design the appropriate reliability upon reviewing the Toshiba Semiconductor Reliability Handbook ("Handling Precautions"/Derating Concept and Methods) and individual reliability data (i.e. reliability test report and estimated failure rate, etc).



Electrical Characteristics (Ta = 25°C)

Characteristics		Symbol	Test Condition	Min	Тур.	Max	Unit
Collector cut-off current		I _{CBO}	V _{CB} = 100 V, I _E = 0	_	_	100	nA
Emitter cut-off current		I _{EBO}	V _{EB} = 7 V, I _C = 0	_	_	100	nA
Collector-emitter breakdown voltage		V (BR) CEO	I _C = 10 mA, I _B = 0	50	_	_	V
DC current gain		h _{FE} (1)	V _{CE} = 2 V, I _C = 0.1 A	400	_	1000	
		h _{FE} (2)	V _{CE} = 2 V, I _C = 0.3 A	200	_	_	
Collector-emitter saturation voltage		V _{CE} (sat)	I _C = 300 mA, I _B = 6 mA	_	_	0.17	V
Base-emitter saturation voltage		V _{BE} (sat)	I _C = 300 mA, I _B = 6 mA	_	_	1.10	V
Collector output capacitance		C _{ob}	V _{CB} = 10 V, I _E = 0, f = 1 MHz	_	5	_	pF
Switching time	Rise time	t _r	See Figure 1. $V_{CC} \approx 30 \text{ V, R}_L = 100 \Omega$ $I_{B1} = 10 \text{ mA,} I_{B2} = 10 \text{ mA}$	_	35	_	ns
	Storage time	t _{stg}		_	680	_	
	Fall time	t _f		_	85	_	

Marking

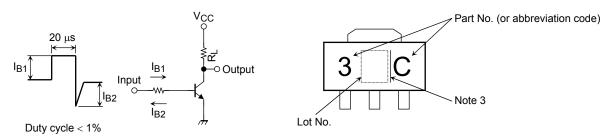


Figure 1 Switching Time Test Circuit & Timing Chart

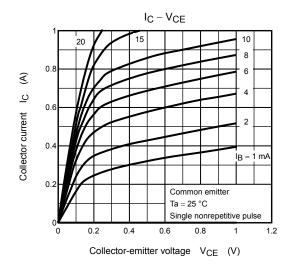
Note 3: A line to the right of a Lot No. identifies the indication of product Labels.

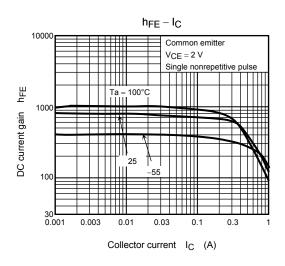
Without a line: [[Pb]]/INCLUDES > MCV

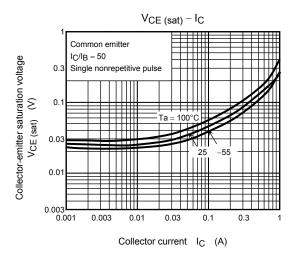
With a line: [[G]]/RoHS COMPATIBLE or [[G]]/RoHS [[Pb]]

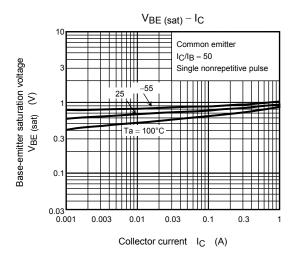
Please contact your TOSHIBA sales representative for details as to environmental matters such as the RoHS compatibility of Product. The RoHS is the Directive 2011/65/EU of the European Parliament and of the Council of 8 June 2011 on the restriction of the use of certain hazardous substances in electrical and electronic equipment.

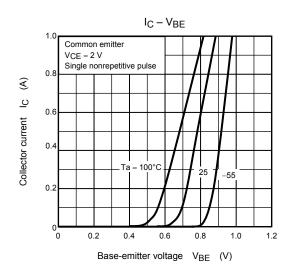
2 2013-11-01

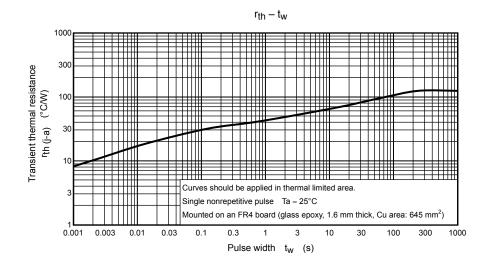















RESTRICTIONS ON PRODUCT USE

- Toshiba Corporation, and its subsidiaries and affiliates (collectively "TOSHIBA"), reserve the right to make changes to the information in this document, and related hardware, software and systems (collectively "Product") without notice.
- This document and any information herein may not be reproduced without prior written permission from TOSHIBA. Even with TOSHIBA's written permission, reproduction is permissible only if reproduction is without alteration/omission.
- Though TOSHIBA works continually to improve Product's quality and reliability, Product can malfunction or fail. Customers are responsible for complying with safety standards and for providing adequate designs and safeguards for their hardware, software and systems which minimize risk and avoid situations in which a malfunction or failure of Product could cause loss of human life, bodily injury or damage to property, including data loss or corruption. Before customers use the Product, create designs including the Product, or incorporate the Product into their own applications, customers must also refer to and comply with (a) the latest versions of all relevant TOSHIBA information, including without limitation, this document, the specifications, the data sheets and application notes for Product and the precautions and conditions set forth in the "TOSHIBA Semiconductor Reliability Handbook" and (b) the instructions for the application with which the Product will be used with or for. Customers are solely responsible for all aspects of their own product design or applications, including but not limited to (a) determining the appropriateness of the use of this Product in such design or applications; (b) evaluating and determining the applicability of any information contained in this document, or in charts, diagrams, programs, algorithms, sample application circuits, or any other referenced documents; and (c) validating all operating parameters for such designs and applications. TOSHIBA ASSUMES NO LIABILITY FOR CUSTOMERS' PRODUCT DESIGN OR APPLICATIONS.
- PRODUCT IS NEITHER INTENDED NOR WARRANTED FOR USE IN EQUIPMENTS OR SYSTEMS THAT REQUIRE
 EXTRAORDINARILY HIGH LEVELS OF QUALITY AND/OR RELIABILITY, AND/OR A MALFUNCTION OR FAILURE OF WHICH
 MAY CAUSE LOSS OF HUMAN LIFE, BODILY INJURY, SERIOUS PROPERTY DAMAGE AND/OR SERIOUS PUBLIC IMPACT
 ("UNINTENDED USE"). Except for specific applications as expressly stated in this document, Unintended Use includes, without
 limitation, equipment used in nuclear facilities, equipment used in the aerospace industry, medical equipment, equipment used for
 automobiles, trains, ships and other transportation, traffic signaling equipment, equipment used to control combustions or explosions,
 safety devices, elevators and escalators, devices related to electric power, and equipment used in finance-related fields. IF YOU USE
 PRODUCT FOR UNINTENDED USE, TOSHIBA ASSUMES NO LIABILITY FOR PRODUCT. For details, please contact your
 TOSHIBA sales representative.
- Do not disassemble, analyze, reverse-engineer, alter, modify, translate or copy Product, whether in whole or in part.
- Product shall not be used for or incorporated into any products or systems whose manufacture, use, or sale is prohibited under any
 applicable laws or regulations.
- The information contained herein is presented only as guidance for Product use. No responsibility is assumed by TOSHIBA for any infringement of patents or any other intellectual property rights of third parties that may result from the use of Product. No license to any intellectual property right is granted by this document, whether express or implied, by estoppel or otherwise.
- ABSENT A WRITTEN SIGNED AGREEMENT, EXCEPT AS PROVIDED IN THE RELEVANT TERMS AND CONDITIONS OF SALE
 FOR PRODUCT, AND TO THE MAXIMUM EXTENT ALLOWABLE BY LAW, TOSHIBA (1) ASSUMES NO LIABILITY
 WHATSOEVER, INCLUDING WITHOUT LIMITATION, INDIRECT, CONSEQUENTIAL, SPECIAL, OR INCIDENTAL DAMAGES OR
 LOSS, INCLUDING WITHOUT LIMITATION, LOSS OF PROFITS, LOSS OF OPPORTUNITIES, BUSINESS INTERRUPTION AND
 LOSS OF DATA, AND (2) DISCLAIMS ANY AND ALL EXPRESS OR IMPLIED WARRANTIES AND CONDITIONS RELATED TO
 SALE, USE OF PRODUCT, OR INFORMATION, INCLUDING WARRANTIES OR CONDITIONS OF MERCHANTABILITY, FITNESS
 FOR A PARTICULAR PURPOSE, ACCURACY OF INFORMATION, OR NONINFRINGEMENT.
- Do not use or otherwise make available Product or related software or technology for any military purposes, including without limitation, for the design, development, use, stockpiling or manufacturing of nuclear, chemical, or biological weapons or missile technology products (mass destruction weapons). Product and related software and technology may be controlled under the applicable export laws and regulations including, without limitation, the Japanese Foreign Exchange and Foreign Trade Law and the U.S. Export Administration Regulations. Export and re-export of Product or related software or technology are strictly prohibited except in compliance with all applicable export laws and regulations.
- Please contact your TOSHIBA sales representative for details as to environmental matters such as the RoHS compatibility of Product.
 Please use Product in compliance with all applicable laws and regulations that regulate the inclusion or use of controlled substances, including without limitation, the EU RoHS Directive. TOSHIBA ASSUMES NO LIABILITY FOR DAMAGES OR LOSSES
 OCCURRING AS A RESULT OF NONCOMPLIANCE WITH APPLICABLE LAWS AND REGULATIONS.

X-ON Electronics

Largest Supplier of Electrical and Electronic Components

Click to view similar products for Bipolar Transistors - BJT category:

Click to view products by Toshiba manufacturer:

Other Similar products are found below:

BC559C MCH4017-TL-H MMBT-2369-TR BC546/116 NJVMJD148T4G NTE16 NTE195A IMX9T110 2N4401-A 2N6728 2SA1419T-TD-H 2SB1204S-TL-E 2SC5488A-TL-H FMC5AT148 2N2369ADCSM 2N2907A 2N3904-NS 2N5769 2SC4618TLN CPH6501-TL-E BC856BW-13-F US6T6TR BAX18/A52R BC556/112 IMZ2AT108 MMST8098T146 MCH6102-TL-E BC846B-13-F 2N3879 30A02MH-TL-E NTE13 NTE282 NTE323 NTE350 NTE81 JANTX2N2920L JANSR2N2907AUB CMLT3946EG TR SNSS40600CF8T1G CMLT3906EG TR GRP-DATA-JANS2N2907AUB GRP-DATA-JANS2N2222AUA MMDT3946FL3-7 2N4240 JANS2N3019 MSB30KH-13 2N2221AUB 2SD1815T-TL-E 2N6678 2N2907Ae4