TOSHIBA Zener Diode Silicon Epitaxial Type

CRY62~CRZ47

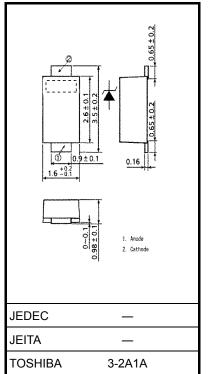
Applications:

Communication, Control and Measurement Equipment Constant Voltage Regulation Transient Suppressors

- Average power dissipation: P = 0.7 W
- Zener voltage: $V_Z = 6.2 \sim 47 V$
- Suitable for compact assembly due to small surface-mount package "S-FLATTM" (Toshiba package name)

Absolute Maximum Ratings (Ta = 25°C)

| Characteristic | Symbol | Rating | Unit |
|---------------------------|------------------|-------------------|------|
| Power dissipation | Р | 700 | mW |
| Junction temperature | Тј | − 40 ~ 150 | °C |
| Storage temperature range | T _{stg} | − 40 ~ 150 | °C |



Weight: 0.013 g (typ.)

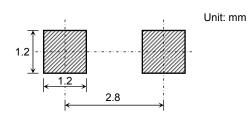
Note: Using continuously under heavy loads (e.g. the application of high temperature/current/voltage and the significant change in temperature, etc.) may cause this product to decrease in the

reliability significantly even if the operating conditions (i.e.

operating temperature/current/voltage, etc.) are within the absolute maximum ratings.

Please design the appropriate reliability upon reviewing the Toshiba Semiconductor Reliability Handbook ("Handling Precautions"/Derating Concept and Methods) and individual reliability data (i.e. reliability test report and estimated failure rate, etc).

Standard Soldering Pad



Unit: mm

Electrical Characteristics (Ta = 25°C)

| | Zener Voltage | | | | Zener Impedance | | Temperature Coefficient | | Forward Voltage | | Reverse Current | |
|----------------|-----------------------|------|-----------------------------------|---------|--------------------|---|----------------------------|-----------------------|--------------------|-----|-----------------------------------|------|
| Product No. | V _Z (V) | | Measure- ment Current Iz | (O) men | | re- of Zener Voltage α _T | | V _F (V) | (V) Current | | Measure- ment Voltage VR | |
| | Min | Тур. | Max | (mĀ) | Max | (mA) | Тур. | Max | Max | (A) | Max | (V) |
| CRY62 | 5.6 | 6.2 | 6.8 | 10 | 60 | 10 | 2 | 3 | 1.0 | 0.2 | 10 | 3.0 |
| CRY68 | 6.2 | 6.8 | 7.4 | 10 | 60 | 10 | 3 | 4 | 1.0 | 0.2 | 10 | 3.0 |
| CRY75 | 6.8 | 7.5 | 8.3 | 10 | 30 | 10 | 4 | 5 | 1.0 | 0.2 | 10 | 4.5 |
| CRY82 | 7.4 | 8.2 | 9.0 | 10 | 30 | 10 | 4 | 6 | 1.0 | 0.2 | 10 | 4.9 |
| CRY91 | 8.2 | 9.1 | 10.0 | 10 | 30 | 10 | 5 | 8 | 1.0 | 0.2 | 10 | 5.5 |
| CRZ10 | 9.0 | 10.0 | 11.0 | 10 | 30 | 10 | 6 | 9 | 1.0 | 0.2 | 10 | 6.0 |
| CRZ11 | 9.9 | 11.0 | 12.1 | 10 | 30 | 10 | 7 | 11 | 1.0 | 0.2 | 10 | 7.0 |
| CRZ12 | 10.8 | 12.0 | 13.2 | 10 | 30 | 10 | 8 | 13 | 1.0 | 0.2 | 10 | 8.0 |
| CRZ13 | 11.7 | 13.0 | 14.3 | 10 | 30 | 10 | 9 | 14 | 1.0 | 0.2 | 10 | 9.0 |
| CRZ15 | 13.5 | 15.0 | 16.5 | 10 | 30 | 10 | 11 | 17 | 1.0 | 0.2 | 10 | 10.0 |
| CRZ16 | 14.4 | 16.0 | 17.6 | 10 | 30 | 10 | 12 | 19 | 1.0 | 0.2 | 10 | 11.0 |
| CRZ18 | 16.2 | 18.0 | 19.8 | 10 | 30 | 10 | 14 | 23 | 1.0 | 0.2 | 10 | 13.0 |
| CRZ20 | 18.0 | 20.0 | 22.0 | 10 | 30 | 10 | 16 | 26 | 1.0 | 0.2 | 10 | 14.0 |
| CRZ22 | 19.8 | 22.0 | 24.2 | 10 | 30 | 10 | 18 | 28 | 1.0 | 0.2 | 10 | 16.0 |
| CRZ24 | 21.6 | 24.0 | 26.4 | 10 | 30 | 10 | 20 | 32 | 1.0 | 0.2 | 10 | 17.0 |
| CRZ27 | 24.3 | 27.0 | 29.7 | 10 | 30 | 10 | 23 | 36 | 1.0 | 0.2 | 10 | 19.0 |
| CRZ30 | 27.0 | 30.0 | 33.0 | 10 | 30 | 10 | 25 | 40 | 1.0 | 0.2 | 10 | 21.0 |
| CRZ33 | 29.7 | 33.0 | 36.3 | 10 | 30 | 10 | 26 | 41 | 1.0 | 0.2 | 10 | 26.4 |
| CRZ36 | 32.4 | 36.0 | 39.6 | 9 | 30 | 9 | 28 | 45 | 1.0 | 0.2 | 10 | 28.8 |
| CRZ39 | 35.1 | 39.0 | 42.9 | 8 | 35 | 8 | 30 | 48 | 1.0 | 0.2 | 10 | 31.2 |
| CRZ43 | 38.7 | 43.0 | 47.3 | 7 | 40 | 7 | 33 | 53 | 1.0 | 0.2 | 10 | 34.4 |
| CRZ47 | 42.3 | 47.0 | 51.7 | 6 | 65 | 6 | 38 | 60 | 1.0 | 0.2 | 10 | 37.6 |

TOSHIBA

Marking

| Abbreviation Code | Part No. |
|-------------------|----------|
| 6□2 | CRY62 |
| 6□8 | CRY68 |
| 7□5 | CRY75 |
| 8□2 | CRY82 |
| 9□1 | CRY91 |
| □10 | CRZ10 |
| □11 | CRZ11 |
| □12 | CRZ12 |
| □13 | CRZ13 |
| □15 | CRZ15 |
| □16 | CRZ16 |
| □18 | CRZ18 |
| □20 | CRZ20 |
| □22 | CRZ22 |
| □24 | CRZ24 |
| □27 | CRZ27 |
| □30 | CRZ30 |
| □33 | CRZ33 |
| □36 | CRZ36 |
| □39 | CRZ39 |
| □43 | CRZ43 |
| □47 | CRZ47 |

Handling Precaution

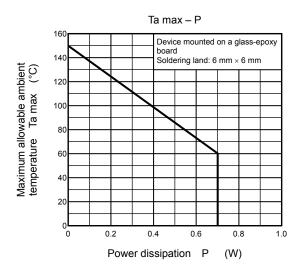
The absolute maximum ratings denote the absolute maximum ratings, which are rated values and must not be exceeded during operation, even for an instant. The following are the general derating methods that we recommend when you design a circuit with a device.

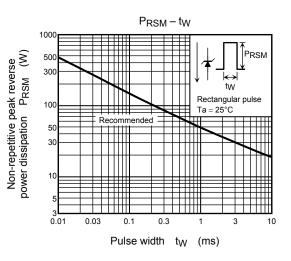
- P: We recommend that the worst case power dissipation be no greater than 50% of the absolute maximum rating of power dissipation. Carry out adequate heat design.
- $P_{RSM} \hbox{:} \quad \mbox{We recommend that a device be used within the recommended area in the figure, P_{RSM}-tw.}$
- $T_j: \qquad \text{Derate this rating when using a device in order to ensure high reliability. We recommend that the device be used at a T_j of below 120^{\circ}C.$

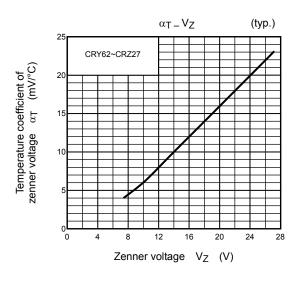
Thermal resistance between junction and ambient fluctuates depending on the device's mounting condition. When using a device, design a circuit board and a soldering land size to match the appropriate thermal resistance value.

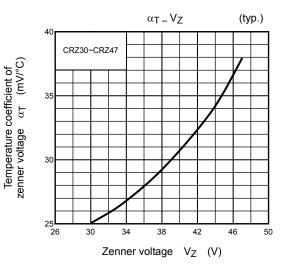
Please refer to the Rectifiers databook for further information.

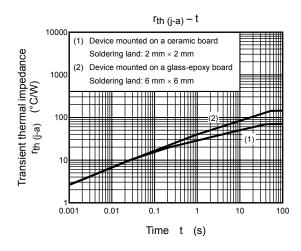
TOSHIBA











RESTRICTIONS ON PRODUCT USE

- Toshiba Corporation, and its subsidiaries and affiliates (collectively "TOSHIBA"), reserve the right to make changes to the information in this document, and related hardware, software and systems (collectively "Product") without notice.
- This document and any information herein may not be reproduced without prior written permission from TOSHIBA. Even with TOSHIBA's written permission, reproduction is permissible only if reproduction is without alteration/omission.
- Though TOSHIBA works continually to improve Product's quality and reliability, Product can malfunction or fail. Customers are responsible for complying with safety standards and for providing adequate designs and safeguards for their hardware, software and systems which minimize risk and avoid situations in which a malfunction or failure of Product could cause loss of human life, bodily injury or damage to property, including data loss or corruption. Before creating and producing designs and using, customers must also refer to and comply with (a) the latest versions of all relevant TOSHIBA information, including without limitation, this document, the specifications, the data sheets and application notes for Product and the precautions and conditions set forth in the "TOSHIBA Semiconductor Reliability Handbook" and (b) the instructions for the application that Product will be used with or for. Customers are solely responsible for all aspects of their own product design or applications, including but not limited to (a) determining the appropriateness of the use of this Product in such design or applications; (b) evaluating and determining the applicability of any information contained in this document, or in charts, diagrams, programs, algorithms, sample application circuits, or any other referenced documents; and (c) validating all operating parameters for such designs and applications. TOSHIBA ASSUMES NO LIABILITY FOR CUSTOMERS' PRODUCT DESIGN OR APPLICATIONS.
- Product is intended for use in general electronics applications (e.g., computers, personal equipment, office equipment, measuring equipment, industrial robots and home electronics appliances) or for specific applications as expressly stated in this document. Product is neither intended nor warranted for use in equipment or systems that require extraordinarily high levels of quality and/or reliability and/or a malfunction or failure of which may cause loss of human life, bodily injury, serious property damage or serious public impact ("Unintended Use"). Unintended Use includes, without limitation, equipment used in nuclear facilities, equipment used in the aerospace industry, medical equipment, equipment used for automobiles, trains, ships and other transportation, traffic signaling equipment, equipment used to control combustions or explosions, safety devices, elevators and escalators, devices related to electric power, and equipment used in finance-related fields. Do not use Product for Unintended Use unless specifically permitted in this document.
- Do not disassemble, analyze, reverse-engineer, alter, modify, translate or copy Product, whether in whole or in part.
- Product shall not be used for or incorporated into any products or systems whose manufacture, use, or sale is prohibited under any applicable laws or regulations.
- The information contained herein is presented only as guidance for Product use. No responsibility is assumed by TOSHIBA for any infringement of patents or any other intellectual property rights of third parties that may result from the use of Product. No license to any intellectual property right is granted by this document, whether express or implied, by estoppel or otherwise.
- ABSENT A WRITTEN SIGNED AGREEMENT, EXCEPT AS PROVIDED IN THE RELEVANT TERMS AND CONDITIONS OF SALE FOR PRODUCT, AND TO THE MAXIMUM EXTENT ALLOWABLE BY LAW, TOSHIBA (1) ASSUMES NO LIABILITY WHATSOEVER, INCLUDING WITHOUT LIMITATION, INDIRECT, CONSEQUENTIAL, SPECIAL, OR INCIDENTAL DAMAGES OR LOSS, INCLUDING WITHOUT LIMITATION, LOSS OF PROFITS, LOSS OF OPPORTUNITIES, BUSINESS INTERRUPTION AND LOSS OF DATA, AND (2) DISCLAIMS ANY AND ALL EXPRESS OR IMPLIED WARRANTIES AND CONDITIONS RELATED TO SALE, USE OF PRODUCT, OR INFORMATION, INCLUDING WARRANTIES OR CONDITIONS OF MERCHANTABILITY, FITNESS FOR A PARTICULAR PURPOSE, ACCURACY OF INFORMATION, OR NONINFRINGEMENT.
- Do not use or otherwise make available Product or related software or technology for any military purposes, including without limitation, for the design, development, use, stockpiling or manufacturing of nuclear, chemical, or biological weapons or missile technology products (mass destruction weapons). Product and related software and technology may be controlled under the Japanese Foreign Exchange and Foreign Trade Law and the U.S. Export Administration Regulations. Export and re-export of Product or related software or technology are strictly prohibited except in compliance with all applicable export laws and regulations.
- Please contact your TOSHIBA sales representative for details as to environmental matters such as the RoHS compatibility of Product. Please use Product in compliance with all applicable laws and regulations that regulate the inclusion or use of controlled substances, including without limitation, the EU RoHS Directive. TOSHIBA assumes no liability for damages or losses occurring as a result of noncompliance with applicable laws and regulations.

X-ON Electronics

Largest Supplier of Electrical and Electronic Components

Click to view similar products for Zener Diodes category:

Click to view products by Toshiba manufacturer:

Other Similar products are found below :

 RKZ13B2KG#P1
 DL5234B
 EDZTE6113B
 1N4682
 1N4691
 1N4693
 1N4732A
 1N4733A-TR
 1N4736A
 1N4750A
 1N4759ARL
 1N5241B

 1N5365B
 1N5369B
 1N747A
 1N959B
 1N964B
 1N966B
 1N968B
 1N972B
 NTE5116A
 NTE5121A
 NTE5147A
 NTE5152A

 NTE5155A
 NTE5164A
 JANS1N4974US
 1N4692
 1N4702
 1N4704
 1N4711
 1N4737A
 1N4745ARL
 1N4752A

 1N4752ARL
 1N5221B
 1N5236B
 1N5241BTR
 1N5242BTR
 1N5350B
 1N5352B
 1N961BRR1
 1N964BRL
 RKZ5.1BKU#P6

 3SMAJ5950B-TP
 3SMBJ5925B-TP
 3SMBJ5925B-TP
 1N5242BTR
 1N5350B
 1N5352B
 1N961BRR1
 1N964BRL
 RKZ5.1BKU#P6