

RIA 12 Filter TFI 150, 150 Watt

- Clamps over voltage transients (up to 385 VDC) at 168 VDC
- Universal use: Can be used with any DC/DC converter
- Complies with RIA12, NF F 01-510
 Surge susceptibilities
- Wide input voltage range: 43 160 VDC
- Brownout voltage 36 VDC min.
- Operating temperature range
 -40 to +95°C
- 3-year product warranty



The new TFI 150 is a surge filter which comes in a compact 1.6" x 1" plastic package. Placed in front of any DC/DC converter the TFI clamps momentary over-voltage transients to a safe value in order to protect the DC/DC converter from being damaged. During normal operation the output voltage follows the input voltage (Vout = Vin -2 VDC typ.) up to the point of 168 VDC where the voltage is actively clamped. Whereas the transients defined within the EN 50155 (up to 154 VDC) are covered by the wide input range of dedicated railway converters the TFI handles the stricter definition laid-out in the RIA12 standard which allows transients of up to 20ms at 385 VDC. This level of protection is specifically required in railway applications where high voltage transients are expected but can also be used for 72, 96 and 110 VDC battery systems in railway applications.

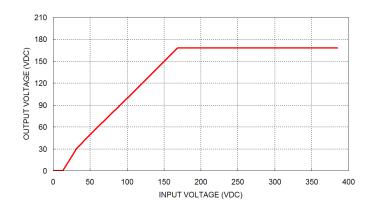
Models		
Order code	Input voltage	Power max.
TFI 150	43 – 160 VDC	150 W

www.tracopower.com Page 1 of 4



Start-up Voltage		30 VDC max.
Transient Voltage	1 s max.100 ms max.20 ms max.	165 VDC max. 176 VDC max. 385 VDC max.
Brownout		36 VDC min.
Output Specifica	tions	
Output Voltage		Vin - 2 VDC typ. / Vin - 1 VDC max.
Clamping Voltage	– Input Transient Voltage Mode	168 VDC typ.
General Specific	ations	
Standards		RIA 12 Surge Susceptibility NF F 01-510 Surge Susceptibility
Case Material		Non-conductive black plastic
Base Material		Non-conductive black plastic
Potting Material		Silicone (UL94 V-0)
Weight		22 g
Temperature ranges	Operating (with derating)Case TemperatureStorage Temperature	−40°C to +95°C +105°C max. −55°C to +125°C
Relative Humidity		95% max. (non condensing)
Thermal Shock		MIL-STD-810F
Vibration		MIL-STD-810F

Characeristic Curves



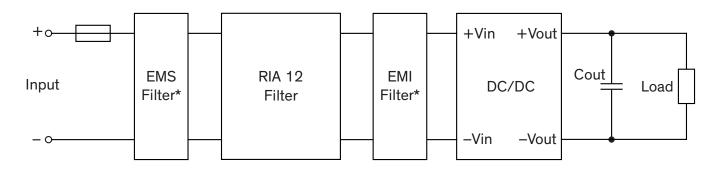
Transient Function

All specifications valid at nominal input voltage, full load and +25°C after warm-up time unless otherwise stated.

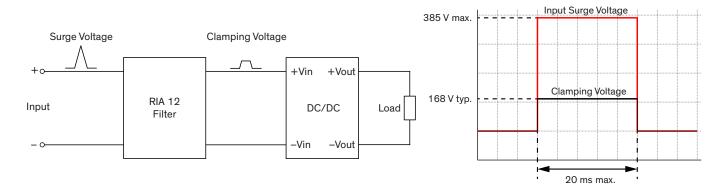
www.tracopower.com Page 2 of 4



Possible Application



Schematic for typical application



Input Surge Voltage vs. Clamping Voltage

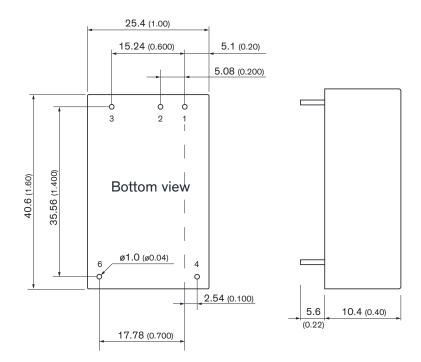
The RIA 12 Filter clamps over-voltage to a safe value in order to protect the power module from damaging.

*Optional, depending on DC/DC converter.

www.tracopower.com Page 3 of 4



Outline Dimensions



Pin-Out		
Pin	Function	
1	+Vin	
2	NC	
3	– Vin	
4	+Vout	
6	– Vout	

Dimensions in mm (Inch)
Tolerances: $x.x \pm 0.5 \ (\pm 0.02)$ $x.xx \pm 0.25 \ (\pm 0.01)$
Pin dimesion tolerance $\pm 0.10 \ (\pm 0.004)$

X-ON Electronics

Largest Supplier of Electrical and Electronic Components

Click to view similar products for Power Line Filters category:

Click to view products by TRACO Power manufacturer:

Other Similar products are found below:

6609019-3 6609026-5 6609030-6 6609973-2 D30A 7-1609090-5 F2810 F4456A F7382Z F7863Z FAHAV3100ZC000 806276 FN2020B
1-06 FN2080B-10-06 FN2410H-32-33 FN2410H-80-34 FP144 FS4153-20-06 FS4353-500-99 12-MMB-030-11-D DB4-393 15811T200

20B1 LC630 2B1 1609080-2 1609993-8 1-6609070-1 F1100AA02 F1150CC10 F1500CA10 F1500CA15 F4041Z F7585E 1B1

FN2070A-16-06 FN2090A-20-06 FN2090B-12-06 FN2090Z-1-06 FN2410H-25-33 FN2410H-60-34 FN2410H-8-44 FN2412H-8-44

FN323B-6-01 FN3258H-130-35 FN610R-3-06 20EHQ7 20EHZ7 20K1 30B6