

Wall Plug – Ins for industrial and commercial use only

WAU12-200

Electrical Specifications (@25C)

- 1. Primary Rating: 120V 60Hz (4W @ Full Load)
- 2. Primary Excitation Current: 45mA Max
- 3. Secondary Rating: 12VAC ± 5%, 200 mA AC
- 4. Secondary No-Load Rating: 13.35VAC Ref.
- 5. No load power (stand by): ≤0.5W
- 6. Average Efficiency: 80%
- 7. Operating Temperature Range: -10 Deg C to +40 Deg C
- 8. Temperature Rise: 75 Deg C Max at rated load

50 Deg C Max on enclosure surface

Mechanical Parameters:

Case Type: Thermoplastic molded enclosure. Output Cord: 22 AWG, 6 Ft. Long Min.

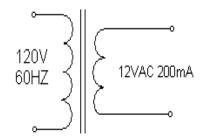
Agency File: UL/CUL: File E245587, UL 1310

A. Dimension:

Н	W	D
60	43	39

*Units: In Millimeter

B. Schematic:



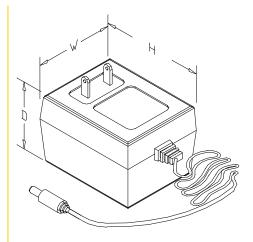
DOE Compliance: Effective December 30, 2017, the DOE will now not consider an external power supply with specific characteristics to meet the definition of a device that is subject to EPCA regulation, as long as the power supply is not distributed for use with consumer products.

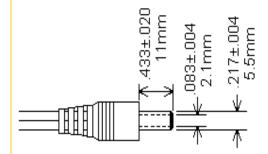
RoHS Compliance: As of manufacturing date February 2016, all standard products meet the requirements of 2015/863/EU, known as the RoHS 3 initiative.

*Upon printing, this document is considered "uncontrolled". Please contact Triad Magnetics' website for the most current version.

Web: www.TriadMagnetics.com Phone 951-277-0757 Fax 951-277-2757

460 Harley Knox Blvd. Perris, California 92571







X-ON Electronics

Largest Supplier of Electrical and Electronic Components

Click to view similar products for Wall Mount AC Adapters category:

Click to view products by Triad manufacturer:

Other Similar products are found below :

ADP-163 E ADP-167 J ADP-168 K ADP-159 A ADP-165 G PSAC05A-050L6 RLMDT361800 P25A14E-R1C DA10-050CH DA5-050US-B DA10-050UK RLMDT701800 WSU120-2000-R13 WSU180-1330-13 AC-DC ADAPTER 160W WSU120-2000-13 WSU150-0800-13 WSU075-3200-13 WSU060-2000-R13 WSU090-2500-13 WSU050-2000-R13 WSU240-1000-13 WSU240-0500-R13 WSU075-1500-13 WSU050-3000-13 WSU120-1500-13 WSU120-1500-R13 WSU045-1500-13 WSU240-0750-13 WSU090-2500-R13 WSU240-1500-13 WSU180-0660-13 WSU075-1500-R13 WSU090-1300-13 WSU180-1330-R13 BB-SMI1812VP230C1 WSU050-1500-13 WSU090-0800-13 WSU120-0700-13 WSU045-3000-13 WSU180-0450-13 WSU150-0560-R13 WSU135-0880-13 WSU120-3000-13 WSU120-1000-R13 WSU090-1300-R13 WSU060-1250-R13 WSU060-1250-R13 WSU045-2000-R13 WSU045-1500-R13