

## Wall Plug - Ins

### FOR INDUSTRIAL AND COMMERCIAL USE ONLY

# **WDU9-1200**

## **Electrical Specifications (@25C)**

1. Primary Rating: 120V 60Hz (18.5W @ Full Load)

2. Primary Excitation Current: 65mA Max

3. Secondary Rating: 9VDC ± 5%, 1200mADC

4. Secondary No-Load Rating: 13.50VDC Ref.

5. Output Ripple Voltage: 1150mV Max

6. Operating Temperature Range: -10 Deg C to +40 Deg C

7. Temperature Rise: 75 Deg C Max at rated load

50 Deg C Max on enclosure surface

#### **Mechanical Parameters:**

Case Type: Thermoplastic molded enclosure. Output Cord: 24 AWG, 6 Ft. Long Min.

Agency File:

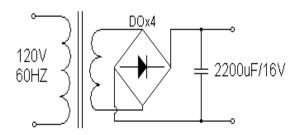
UL/CUL: File E245587, UL 1310

#### A. Dimensions:

| Н  | W  | D  |
|----|----|----|
| 80 | 60 | 48 |

\*Units: In Millimeter

## B. Schematic:

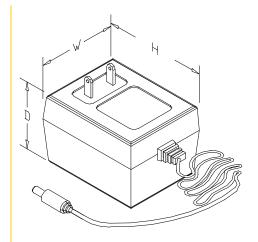


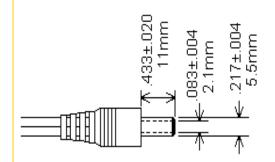
Technical Note: 1. Inside (tip)-positive (+), outside-negative (-)

DOE Compliance: Effective December 30, 2017, the DOE will now not consider an external power supply with specific characteristics to meet the definition of a device that is subject to EPCA regulation, as long as the power supply is not distributed for use with consumer products.

**RoHS Compliance:** As of manufacturing date February 2016, all standard products meet the requirements of 2015/863/EU, known as the RoHS 3 initiative.

\* Upon printing, this document is considered "uncontrolled". Please contact Triad Magnetics' website for the most current version.







Web: www.TriadMagnetics.com Phone 951-277-0757 Fax 951-277-2757

460 Harley Knox Blvd. Perris, California 92571

Publish Date: June 4, 2019

## **X-ON Electronics**

Largest Supplier of Electrical and Electronic Components

Click to view similar products for Wall Mount AC Adapters category:

Click to view products by Triad manufacturer:

Other Similar products are found below:

ADP-163 E ADP-167 J ADP-168 K ADP-159 A ADP-165 G PSAC05A-050L6 RLMDT361800 P25A14E-R1C DA10-050CH DA5-050US-B DA10-050UK RLMDT701800 WSU120-2000-R13 WSU180-1330-13 AC-DC ADAPTER 160W WSU120-2000-13 WSU150-0800-13 WSU075-3200-13 WSU060-2000-R13 WSU090-2500-13 WSU050-2000-R13 WSU240-1000-13 WSU240-0500-R13 WSU075-1500-13 WSU120-1500-13 WSU120-1500-R13 WSU045-1500-13 WSU240-0750-13 WSU090-2500-R13 WSU240-1000-13 WSU090-2500-R13 WSU090-1300-13 WSU180-0660-13 WSU075-1500-R13 WSU090-1300-13 WSU180-1330-R13 BB-SMI1812VP230C1 WSU050-1500-13 WSU090-0800-13 WSU120-0700-13 WSU045-3000-13 WSU180-0450-13 WSU150-0560-R13 WSU135-0880-13 WSU120-3000-13 WSU120-1000-R13 WSU090-1300-R13 WSU090-1300-R13 WSU090-1300-R13 WSU090-1300-R13 WSU090-1300-R13 WSU045-1500-R13 WSU045-1500-R13 WSU045-1500-R13