Single Turn Trimmer

Model 25

Features:

- 1/4" square
- Sealed single turn
- Cermet
- Through-hole





Electrical

Standard Resistance Range	10 Ohms to 2 Megohms		
Standard Resistance Tolerance	±10%		
Input Voltage	300 Vdc Max. or rms not to exceed power rating		
Power Rating	0.5 Watts at 70°C derating to 0 at 125°C		
End Resistance	1% or 2 Ohms Max., whichever is greater		
Actual Electrical Travel	210° nominal		
Dielectric Strength	900 Vrms		
Insulation Resistance	1,000 Megohms Min.		
Resolution	Essentially infinite		
Contact Resistance Variation	1% or 3 Ohms Max., whichever is greater		

Environmental

Seal	85°C Fluorinert [®] (No Leaks)
Temperature Coefficient	±100 ppm/°C
Operating Temperature Range	-55°C to +125°C
Thermal Shock	Five cycles -55°C to +125°C (2% ΔRT, 2% ΔVR)
Moisture Resistance	Ten 24 hour cycles (3% ΔRT)
Shock	6 ms sawtooth, 100 G's (1% ΔRT, 1% ΔVR)
Vibration	30 G's, 10 to 2,000 Hz (1% ΔRT, 1% ΔVR)
High Temperature Exposure	250 hours at 125°C (2% ΔRT, 2% ΔVR)
Rotational Life	200 cycles (2 Ohms or 3% ΔRT, whichever is greater)
Load Life	1,000 hours at 70°C & 0.5 Watts (3% ΔRT, 3% ΔVR)
Resistance to Solder Heat	350°C for 3 seconds or 260°C for 10 seconds (1% $\Delta RT)$

Mechanical

Mechanical Stops	Solid
Stop Strength	7 ozin. Min. (500 g-cm)
Torque	3 ozin. Max. (200 g-cm)
Weight	0.02 oz. nominal (0.6 grams)

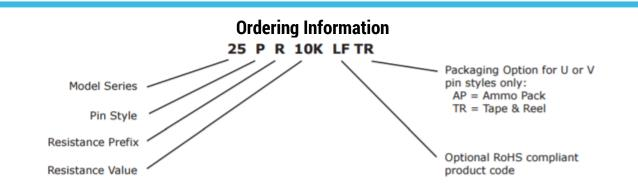
General Note

TT Electronics reserves the right to make changes in product specification without notice or liability. All information is subject to TT Electronics' own data and is considered accurate at time of going to print.

Single Turn Trimmer







Packaging Information

Standard (no code): Tubes. 50 units each. All units oriented wth #1 pin to same side.

Option (TR code, only for U or V pin style): Tape & Reel. All units oriented with #3 pin toward direction of feed.

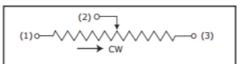
	Pin Style	V	U
Таре	Width =	18 mm	18 mm
	Single hole sprocket =	0.50" pitch	0.50" pitch
	Capacity =	1,000 units	750 units
Reel	Diameter =	14" (363 mm)	14" (363 mm)

Option (AP code, only for U or V pin style): Ammo pack. Tape fold 12". Box 2.0" x 13.4" x 13.8" (50 mm x 340 mm x 350 mm)

Standard Resistance Values, Ohms

10	100	1K	10K	100K	1Meg
20	200	2K	20K	200K	2Meg
50	500	5K	50K	500K	





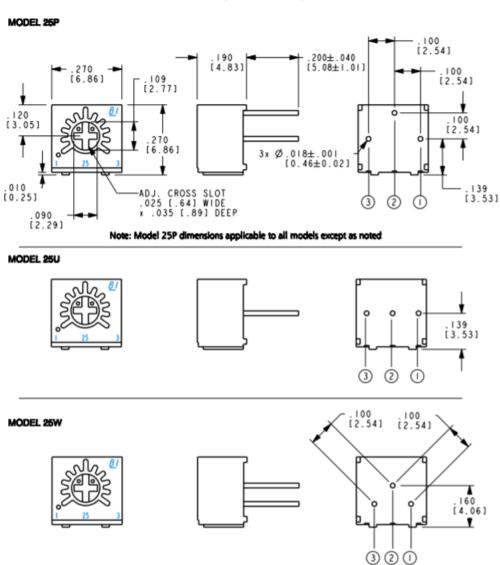
TT Electronics reserves the right to make changes in product specification without notice or liability. All information is subject to TT Electronics' own data and is considered accurate at time of going to print.

TT Electronics | BI Technologies 413 Rood RD, Suite 7 Calexico, CA 92231 Ph: + 1 (714) 447-2345 www.ttelectronics.com/bi-technologies Issue B 04/2019 Page 2

Single Turn Trimmer

Model 25





Outline Drawings-Top Adjustment

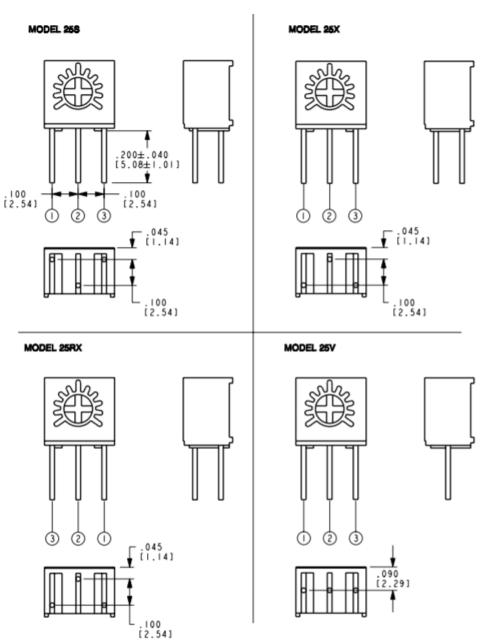
General Note

TT Electronics reserves the right to make changes in product specification without notice or liability. All information is subject to TT Electronics' own data and is considered accurate at time of going to print.

TT Electronics | BI Technologies 413 Rood RD, Suite 7 Calexico, CA 92231 Ph: + 1 (714) 447-2345 www.ttelectronics.com/bi-technologies Issue B 04/2019 Page 3







Outline Drawings-Side Adjustment

General Note

TT Electronics reserves the right to make changes in product specification without notice or liability. All information is subject to TT Electronics' own data and is considered accurate at time of going to print.

TT Electronics | BI Technologies 413 Rood RD, Suite 7 Calexico, CA 92231 Ph: + 1 (714) 447-2345 www.ttelectronics.com/bi-technologies Issue B 04/2019 Page 4

X-ON Electronics

Largest Supplier of Electrical and Electronic Components

Click to view similar products for Trimmer Resistors - Through Hole category:

Click to view products by TT Electronics manufacturer:

Other Similar products are found below :

56PR250K
M63M102KB30T607
M63M103KB40
M63M501KB40
M63P102KB30T607
M63P105KB30T607
M63P202KB40

M63P203KB30T607
M63P203KB40
M63P205KB30T607
M63P501KB40
M63P502KB40
M63S102KB40
M63S103KB40
M63X101KB40

M63X103KB40
M63X104KB40
M63X253KB40
M63X501KB40
M63X503KB40
M70Y102KB25
76PR500K
79PR5K
P8PY103KB25

CT6P-103
M63M102KB40
M63M104KB40
M63M502KB40
M63P102KB40
M63P103KB30T640
M63P103KB40
M63P104KB30T607

M63P104KB40
M63P504KB40
M63S203KB40
M63S502KB40
M63X105KB40
M63X502KB40
M63X105KB40
M63X502KB40
M63X502KB40
M63X105KB40
M63X502KB40
M63X105KB40
M63X502KB40
M63X105KB40
M63X502KB40
M63X105KB40
M63X502KB40
M63X105KB40
M63X502KB40
M63X502K