Model 6143/6163



Features:

- Low Profile 7/8" diameter
- Conductive Plastic Technology



Models Available

6143	1/8" Shaft, Bronze Sleeve Bearing
6163	1/8" Shaft, Ball Bearing

Electrical Specifications

Absolute Maximum Ratings (TA = 25° C unless otherwise noted)

Resistance Range	1K to 100K Ohms		
Standard Resistance Tolerance	±10%		
Minimum Practical Resistance Tolerance	±5%		
Independent Linearity ²	±1%		
Minimum Practical Independent Linearity	Model 6163: ±0.25%, Model 6143: ±0.5%		
Input Voltage	400 VDC maximum, not to exceed power rating		
Power Rating	1.0 Watt at 70°C, derating to 0 at 125°C		
Dielectric Strength	750 V rms		
Insulation Resistance	1,000 Megohms minimum		
Output Smoothness	0.1% maximum		
Actual Electrical Travel	340° nominal		
Electrical Continuity Travel	350° nominal		
End Voltage	Maximum 0.5% of input voltage		
Resolution	Essentially infinite		
Temperature Coefficient of Resistance ³	-400 ppm/°C typical		
Temperature Coefficient of Output Voltage ⁴	±10 ppm/°C typical		

Model 6143/6163



Mechanical Specifications

Total Mechanical Travel	360° C continuous		
Number of Gangs	1 maximum		
Weight	0.46 oz. nominal		
Shaft Runout	maximum T.I.R. 0.003"		
Pilot Diameter Runout	maximum T.I.R. for 6143: 0.005", for 6163: 0.003"		
Lateral Runout	maximum T.I.R. for 6143: 0.005", for 6163: 0.003"		
Shaft Radial Play	maximum 0.005"		
Start/Run Torque	maximum 0.6 oz.in. for 6143, 0.5 oz. in. for 6163		
Bearing Type	6143: bronze sleeve bearing, 6163: ball bearing		

Notes:

Environmental Specifications

Operating Temperature Range	-40°C to +125°C dynamic, -65°C to +125°C static		
Temperature Cycling	5 cycles, -65°C to +125°C, maximum 10% ΔR		
Shock	6 ms Saw-tooth, 100 G's, 0.1 ms maximum discontinuity		
Vibration	10 G's, 10 to 500 Hz, maximum 2% ΔR, 0.1 ms maximum discontinuity		
Moisture Resistance	Five 24 hour cycles, maximum 10% ΔR		
High Temperature Exposure	1,000 hours at 125°C, maximum 0.5% ΔR		
Rotational Life	6143: 5 million shaft revolutions, 6163: 25 million shaft revolutions		
Rotational Load Life	5 million shaft revolutions at 1.0 Watt & 70°C, maximum 10% ΔR		
Ingress Protection Rating (IP Code)	IP50		

© TT electronics plc

www.ttelectronics.com/bi-technologies

Ph: + 1 (714) 447-2345

 $^{^{\}scriptsize 1}$ Specifications subject to change without notice

 $^{^{\}rm 2}$ Linearity is measured between 1% and 99% of input voltage

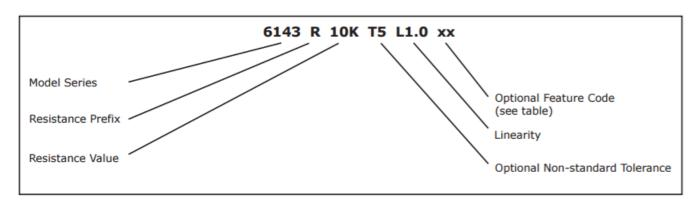
³ Special TCR available to ±100 ppm/°C

⁴ Measured with 10 VDC CW to CCW and slider at 50% of Electrical Travel

Model 6143/6163



Ordering Infomation

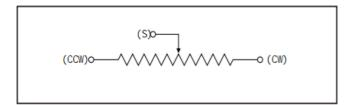


FEATURE CODES

Linearity Tape	LT	
Flatted Shaft	FS	
Slotted Shaft	SS	

When multiple Optional Feature codes are used the P/N shall be in the same sequence as listed in this table (top to bottom).

CIRCUIT DIAGRAM



STANDARD RESISTANCE VALUES

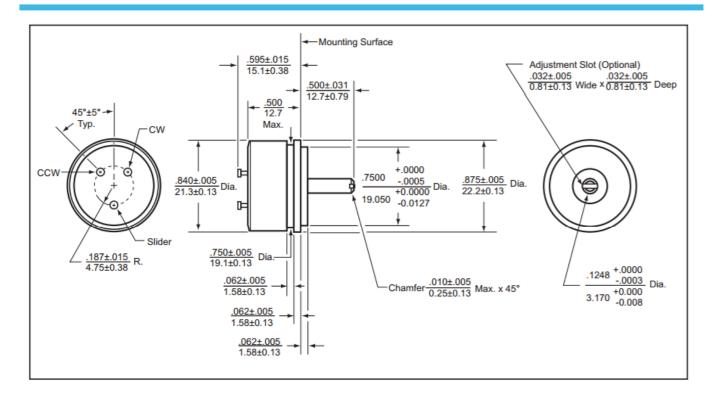
1K	2K	5K	10K	20K	50K

© TT electronics plc

Ph: + 1 (714) 447-2345

Model 6143/6163





Ph: + 1 (714) 447-2345

X-ON Electronics

Largest Supplier of Electrical and Electronic Components

Click to view similar products for TT Electronics manufacturer:

Other Similar products are found below:

L061S391LF L091S224LF L061S220LF BCN164A562J7 62PR25KLF 56BW-FIFTY-PKG CHP1501R00FLF BCN164AB470J7 898-3-R150K 66XR10 66XR200K 66XR2K 66XR50 67WR1MEG 67WR200KLFTB 67ZR200 68WR5K 68XR2MEG 72PXR10K 72XR2.5K 8109 82PR25K 84WR10KTR OPB660N OPB748WZ OPB870T55 OPI1266 P110KV1-0Y20BR50K JANTX4N24A 89XHR10K L083C101 91XR5K SML100M12MSF PFC-W0805LF-03-2870-B 2627 CR200L.5 RC07GF220J RC20GF272J RC55LF-D-196R-B-B HM00-01800 HM71-10220LFTR 3371R5KL.25 L083C122 W23-330RJI WH25-47RJI 040585XM 6679-420-0 OP231 OPB471T11 OPB817Z