Single Turn Trimmer

Model 62

Features:

- 1/4" diameter
- Single turn
- Cermet





Electrical

Standard Resistance Range, Ohms	10 to 1Meg
Standard Resistance Tolerance	±10% (<100 Ohms = ±20%)
Input Voltage, Maximum	200 Vdc or rms not to exceed power rating
Slider Current, Maximum	100mA or within rated power, whichever is less
Power Rating, Watts	0.5 at 70°C derating to 0 at 125°C
End Resistance, Maximum	2 Ohms
Actual Electrical Travel, Nominal	220°
Dielectric Strength	600Vrms
Insulation Resistance, Minimum	100 Megohms
Resolution	Essentially infinite
Contact Resistance Variation, Maximum	1% or 1 Ohm, whichever is greater

Environmental

Seal	85°C Fluorinert® (No Leaks)
Temperature Coefficient, Maximum	±100ppm/°C
Operating Temperature Range	-55°C to +125°C
Thermal Shock	5 cycles, –55°C to +125°C (1% Δ RT, 1% Δ VR)
Moisture Resistance	Ten 24 hour cycles (1% Δ RT, IR 100 Megohms Min.)
Shock, 6ms Sawtooth	100G's (1% ΔRT, 1% ΔVR)
Vibration	20G's, 10 to 2,000 Hz (1% ΔRT, 1% ΔVR)
High Temperature Exposure	250 hours at 125°C (2% ΔRT, 2% ΔVR)
Rotational Life	200 cycles (2% ΔRT)
Load Life at 0.5 Watts	1,000 hours at 70°C (2% ΔRT)
Resistance to Solder Heat	260°C for 10 sec. (1% ΔRT)

Mechanical

Mechanical Stops	Solid
Torque, Starting Maximum	3 ozin. (0.021 N-m)
Weight, Nominal	.02 oz. (0.60 grams)

General Note

TT Electronics reserves the right to make changes in product specification without notice or liability. All information is subject to TT Electronics' own data and is considered accurate at time of going to print.

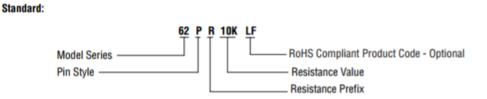
TT Electronics | BI Technologies 413 Rood RD, Suite 7 Calexico, CA 92231 Ph: + 1 (714) 447-2345 www.ttelectronics.com/bi-technologies Issue B 04/2019 Page 1

Single Turn Trimmer

Model 62



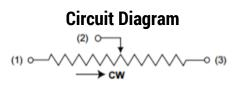
Ordering Information



Packaging Information

Standard: Plastic Bags Capacity = 100 Units

Standard Resistance Values, Ohms						
10	200	5K	50K	500K		
20	500	10K	100K	1Meg		
50	1K	20K	200K			
100	2K	25K	250K			



NOTES

Metric equivalents, based on 1 inch = 25.4mm are rounded to the same number of significant figures as in the original English units and are provided for general information only.



Tolerances unless otherwise specified: Linear = ± .01 inches (.25mm) Angular = ± 2 degrees



TT Electronics reserves the right to make changes in product specification without notice or liability. All information is subject to TT Electronics' own data and is considered accurate at time of going to print.

TT Electronics | BI Technologies 413 Rood RD, Suite 7 Calexico, CA 92231 Ph: + 1 (714) 447-2345 www.ttelectronics.com/bi-technologies

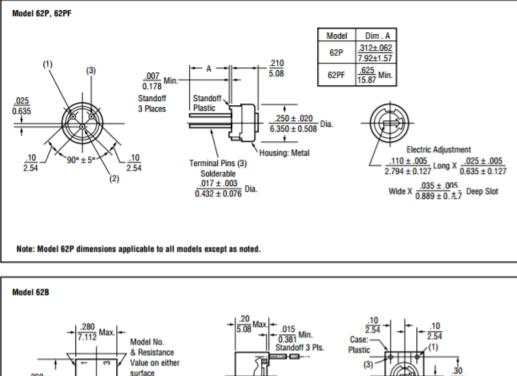
Issue B 04/2019 Page 2

© TT electronics plo

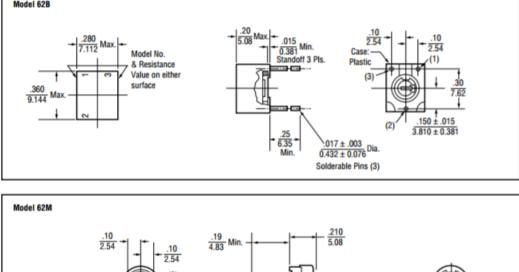
Single Turn Trimmer

Model 62





Outline Drawings—Top Adjustment



Terminal Pins (3) Solderable $.017 \pm .003$ 0.432 ± 0.076 Dia.

<u>.10</u> 2.54

TT Electronics | BI Technologies 413 Rood RD, Suite 7 Calexico, CA 92231 Ph: + 1 (714) 447-2345 www.ttelectronics.com/bi-technologies Issue B 04/2019 Page 3

considered accurate at time of going to print.

X-ON Electronics

Largest Supplier of Electrical and Electronic Components

Click to view similar products for TT Electronics manufacturer:

Other Similar products are found below :

L061S391LF L091S224LF L061S220LF BCN164A562J7 62PR25KLF 56BW-FIFTY-PKG CHP1501R00FLF BCN164AB470J7 898-3-R150K 66XR10 66XR200K 66XR2K 66XR50 67WR1MEG 67WR200KLFTB 67ZR200 68WR5K 68XR2MEG 72PXR10K 72XR2.5K 8109 82PR25K 84WR10KTR OPB660N OPB748WZ OPB870T55 OPI1266 P110KV1-0Y20BR50K JANTX4N24A 89XHR10K L083C101 91XR5K SML100M12MSF PFC-W0805LF-03-2870-B 2627 CR200L.5 RC07GF220J RC20GF272J RC55LF-D-196R-B-B HM00-01800 HM71-10220LFTR 3371R5KL.25 L083C122 W23-330RJI WH25-47RJI 040585XM 6679-420-0 OP231 OPB471T11 OPB817Z