
Resistors

Low Value 3W Chip Resistors

LRF3W Series

- 3W in 1225 package
- Resistance range from 0.003 to 0.1Ω
- Tolerances to ±1%
- AEC-Q200 Qualified
- Low thermal impedance
- Wide terminations enhance robustness
- RoHS compliant and SnPb variants



Electronics

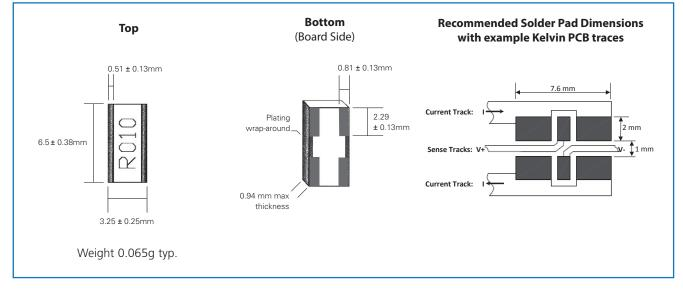
All Pb-free parts comply with EU Directive 2011/65/EU amended by (EU) 2015/863 (RoHS3)

Electrical Data

	LRF3W				
Power rating @70°C	watts	3			
Resistance range ¹	ohms	R003 to R10			
Resistance tolerance	%	<r004: 1,="" 2,="" 5,="" 5<="" td="" ≥r004:=""></r004:>			
TCR	ppm/°C	<r004: td="" ±100<="" ±550,="" ≥r004:=""></r004:>			
Dielectric withstand	volts	200			
Ambient temperature range	°C	-55 to +150			
Values		E24 preferred ²			
Pad / trace area ³	mm²	500			

Note 1: Contact factory for values outside this range. Note 2: Many values = N x R001 and N x R005 up to N=10 are also available. Note 3: Recommended minimum pad & adjacent trace area for each termination for rated dissipation on FR4 PCB

Physical Data



General Note

TT Electronics reserves the right to make changes in product specification without notice or liability. All information is subject to TT Electronics' own data and is considered accurate at time of going to print.

BI Technologies IRC Welwyn

LRF3W Series



Construction

Patented non-noble copper based thick film material and organic protection are screen printed on a 96% alumina substrate. The components are laser trimmed to achieve the required resistance tolerance.

Terminations

The wrap-around terminations have an electroplated nickel barrier and matte tin finish, this ensures excellent 'leach' resistance properties and solderability.

Chips can withstand immersion in solder at 250°C for 90 seconds and are suitable for reflow or wave soldering mounting applications.

Marking

The body protection and marking are resistant to all normal industrial cleaning solvents suitable for printed circuits. Chips are packed and mounted with marking side up. The LRF3W Chips are mounted with the actual resistor element mounted face down on its termination pads.

Performance Data

AEC-Q200 Table 7		Method	Max.		Тур.
ref	Test	Method	(add R05)		(@R20)
3	High Temp. Exposure	MIL-STD-202 Method 108	ΔR%	0.5	0.2
4	Temperature Cycling	JESD22 Method JA-104	∆R%	0.25	0.1
6	Moisture Resistance	MIL-STD-202 Method 106	ΔR%	0.5	0.2
7	Biased Humidity	MIL-STD-202 Method 103	∆R%	0.5	0.2
8	Operational Life (Cyclic Load)	MIL-STD-202 Method 108	∆R%	1	0.5
14	Vibration	MIL-STD-202 Method 204	∆R%	0.5	0.05
15	Resistance to Soldering Heat	MIL-STD-202 Method 210	∆R%	0.25	0.05
16	Thermal Shock	MIL-STD-202 Method 107	∆R%	0.25	0.1
18	Solderability	J-STD-002	>95% coverage		
21	Board Flex	Board Flex AEC-Q200-005		0.5	0.2
22	Terminal Strength	AEC-Q200-006	∆R%	0.25	0.1
	Short Term Overload	6.25 x Pr for 2s	ΔR%	0.5	
	Low Temperature Storage	-65℃ for 100 hours	∆R%	0.5	
	Shelf Life Test	Room temp for 12 months	ΔR%	0.1	
	Leach Resistance	Solder dip at 250°C		90s minimum	

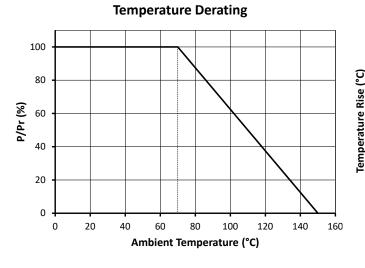
Notes:

1. Full AEC-Q200 qualification applies to ohmic values $\Box \ge R02$.

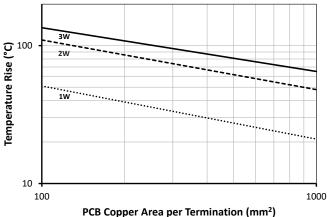
Packaging

LRF3W Resistors are supplied taped and reeled as per IEC 286-3. The standard quantity per reel is 1800 parts.

Thermal Data



Temperature Rise



BI Technologies IRC

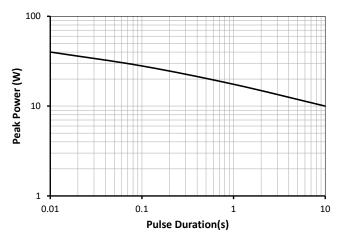
General Note

TT Electronics reserves the right to make changes in product specification without notice or liability. All information is subject to TT Electronics' own data and is considered accurate at time of going to print.

Welwyn



Pulse Power Data



Ordering Procedure

This product has two valid part numbers:

European (Welwyn) Part Number: LRF3W-R02FW (20 milliohms ±1%, Pb-free)

L R F 3 W	- F	R 0	2	F	W
1		2		3	4

1	2	3		4		
Туре	Value	Tolerance	Termination & Packing			
LRF3W	E24 = 3/4	F = ±1%	W	Pb-free, standard packing		
	characters	G = ±2%	PB	SnPb finish, standard packing		
	R = ohms	J = ±5%	Star	ndard packing is tape & reel, 1800/reel		

USA (IRC) Part Number: LRC-LRF3WLF-01-R020-F (20 milliohms ±1%, Pb-free)

L R	C -	L R F 3	3 W L F -	0 1 - 4	R 0 2	0 - F 6
1	2	3	4	5	6	
Family	Model	Termination	TCR	Value	Tolerance	
LRC	LRF3W	Omit for SnPb	01 = ±100ppm/°C	4 characters	F = ±1%	
		LF = Pb-free		R = ohms	G = ±2%	
			-		J = ±5%	

General Note

TT Electronics reserves the right to make changes in product specification without notice or liability. All information is subject to TT Electronics' own data and is considered accurate at time of going to print.

X-ON Electronics

Largest Supplier of Electrical and Electronic Components

Click to view similar products for TT Electronics manufacturer:

Other Similar products are found below :

L061S391LF L091S224LF L061S220LF BCN164A562J7 62PR25KLF 56BW-FIFTY-PKG CHP1501R00FLF BCN164AB470J7 898-3-R150K 66XR10 66XR200K 66XR2K 66XR50 67WR1MEG 67WR200KLFTB 67ZR200 68WR5K 68XR2MEG 72PXR10K 72XR2.5K 8109 82PR25K 84WR10KTR OPB660N OPB748WZ OPB870T55 OPI1266 P110KV1-0Y20BR50K JANTX4N24A 89XHR10K L083C101 91XR5K SML100M12MSF PFC-W0805LF-03-2870-B 2627 CR200L.5 RC07GF220J RC20GF272J RC55LF-D-196R-B-B HM00-01800 HM71-10220LFTR 3371R5KL.25 L083C122 W23-330RJI WH25-47RJI 040585XM 6679-420-0 OP231 OPB471T11 OPB817Z