
Resistors



Power Metal Film Resistors

MF-S Series

- Small size for power rating
- Range of 4 sizes: 0.5 watt to 3 watt at 70°C
- Flameproof protection



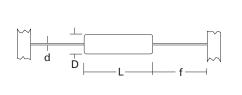
All Pb-free parts comply with EU Directive 2011/65/EU amended by (EU) 2015/863 (RoHS3)

Electrical Data

		MF1/2S	MF1S	MF2S	MF3S
Power rating at 70° C	watts	0.5	1.0	2.0	3.0
Resistance range	ohms		OR1 -	- 1M	
Limiting element voltage	volts		٥.	50	
TCR	ppm/° C		< 10Ω :350	≥10Ω :150	
Isolation voltage	volts	50	00		700
Resistance tolerance	%		≤1Ω:5	>1Ω : 1, 2, 5	
Standard values		E24 preferred			
Thermal impedance	° C/watt	140	110	80	60
Ambient temperature range	°C			o 155	

Physical Data

Dimensions (mm) & Weight (g)							
			[PCB	Min.	
				d	mounting	bend	
Туре	L	D	f min	+0.01 -0.06	centres	radius	Wt.nom
MF1/2S	6.2 +0 -0.5	2.5 +0 -0.25	21.0	0.6	10.2	0.6	0.3
MF1S	9.0 +0 -0.6	3.6 +0.5 -0	19.6	0.8	12.7	1.2	0.5
MF2S	12.5 +0 -2.1	4.2 +0.8 -0	17.8	0.8	18.4	1.2	0.9
MF3S	14.5 +0.6 -0	5.3 +0 -0.4	23.8	0.8	20.3	1.2	1.1



Power Metal Film Resistors

MF-S Series



Construction

The resistance element is a precisely controlled thin film of metal alloy on a high purity ceramic core, protected by a cement coating applied so that terminations remain completely clear.

This permits a well defined body length, (clean lead to clean lead dimension L).

Terminations

Material Solder-coated copper wire.

Strength The terminations meet the requirements of

IEC 68.2.21

Solderability The terminations meet the requirements of

IEC 115-1, Clause 4.17.3.2

Marking

MF Series resistors are colour coded with 5 bands for 1% tolerance or 4 bands for other tolerances. IEC 62 colours are used.

Solvent Resistance

The body protection and marking are resistant to all normal industrial cleaning solvents suitable for printed circuits.

Flammability

The resistors will not burn or emit incandescent particles under any condition of applied temperature or power overload.

Performance Data

		Maximum
Load: 1000 hours at 70°C	ΔR %	5
Shelf life: 12 months at room temperature	ΔR %	1
Derating from rated power at 70°C	ΔR %	zero at 155° C
Climatic	ΔR %	1
Climatic category		40/125/56
Temperature rapid change	ΔR %	0.5
Resistance to solder heat	ΔR %	0.5

Application Notes

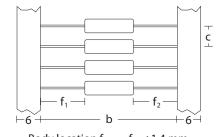
- 1. If the resistors are to dissipate full rate power, it is recommended that the terminations should not be soldered closer than 4mm from the body.
- Due to operating temperature limitations imposed by some pcb materials, derating may be necessary. An estimate of the temperature rise to be expected can be calculated using the thermal impedance figures given under Electrical Data
- 3. Lead Formed resistors can also be supplied. Standard options of Lancet, Radial and Goalpost forming are shown in lead Form Information section.

Packaging

The preferred method of packaging is taped and ammo packed, see figure 1 for critical dimensions.

Alternative packaging is available by special request.

Figure 1



Body location $f_1 - f_2 \le 1.4 \text{ mm}$

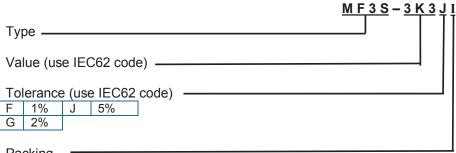
Туре	b	С	
MF ¹ /2S	52±2	5 ±0.5	
MF1S	52±2	5 ±0.5	
MF2S	52±2	5 ±0.5	
MF3S	67±2 10±0.5		

MF-S Series



Ordering Procedure

Example: MF3S at 3.3 kilohms and 5% tolerance in ammo pack box of 1000 pieces -



	ΚI	

	.9			
I Ammo		MF1/2S	5000/box	
	MF1S	2500/box	Standard	
	MF2S	1500/box	Standard	
	MF3S	MF3S	1000/box	

X-ON Electronics

Largest Supplier of Electrical and Electronic Components

Click to view similar products for Thin Film Resistors - SMD category:

Click to view products by TT Electronics manufacturer:

Other Similar products are found below:

7-2176089-6 MCW0406MD1001DP500 FCR1206J22R FCR1206J33R 1-2176090-3 1-2176089-6 ERA-3EEB2742V

NCSR250F4M50DTRGF 2176089-1 2176090-4 2176091-3 CMB02070X3000GB200 CPA2512Q6R80FS-T10 4-1625868-7 5-1625868-9 5
18022-5 ERA-3EEB2671V CFR0W4J0220A2P P1206Y1804FNTA CPA2512E68R0FS-T10 CPA2512Q4R70FS-T10 8-2176091-9 2
2176091-0 NCSR150FR003DTRT3F NTR06B5832CTRF NCSR200JR002DTRF RSJ372NL NRC-S12F4751TRF 8-1625868-1 1-2176092
4 4-2176093-9 2176091-9 RT1220P-101-M PLTU0805U1003LST5 PLTU0603U2001LST5 PLTU0805U1001LST5 PLTU0603U4702LST5

4-2176089-0 8-2176091-0 6-2176091-8 3-2176090-3 1-2176092-7 7-2176092-6 7-2176088-7 PCNM2512E1502BST5 2-2176094-5

PCNM2512E3012BST5 4-2176092-6 3-2176091-4 8-2176091-5