Resistors



Metal Foil on Ceramic Chip Resistors

MFC Series

- Small size down to 0603
- TCR down to ±30ppm/°C
- Current sensing for power electronics
- High power density
- 2817 AEC-Q200 Qualified



MFC2817 Not Recommended for New Designs

All parts are Pb-free and comply with EU Directive 2011/65/EU amended by (EU) 2015/863 (RoHS3)

Electrical Data					
		0603	28.		
Power rating @70°C	W	0.5			
Overload rating 5s	W	2.5	25		
Resistance range	mΩ	5 to 20	s to 150		
Standard values	mΩ	5, 7, 9, 10, 20	E24 preferred		
Tolerance	%	± 1, 5	±1		
TCR (+25°C to +125°C)	ppm/°C	± 50	±30		
Operating temperature	°C	-55 to +155			

Physical Data

		Dimensions i	A A				
Size	L ±0.30	W ±0.25	H ±0.20	A max	В	Wt. nom	, W R020
0603	1.6	0.8	0.6	0.6	0.4±0.2	3.3	н
2817	7.1	4.2	0.7	1.0	1.3±0.5	80 to 140	L B L

Construction

Metal foil resistor material is bonded onto a 96% alumina substrate and protected. Wrap-around terminations have an electroplated nickel barrier and solder coating. 0603 size parts have the foil on the upper surface whilst 2817 size parts have the foil on the lower surface.

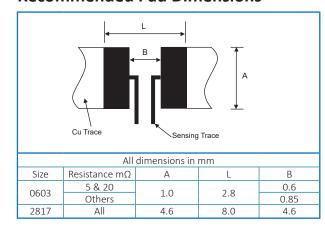
Marking

0603 size parts are not marked. 2817 size parts are marked with ohmic value only. Reels are marked with type, value, tolerance, date code and quantity.

Solvent Resistance

The body protection is resistant to all normal industrial cleaning solvents suitable for printed circuits.

Recommended Pad Dimensions



General Note

Resistors

Metal Foil on Ceramic Chip Resistors

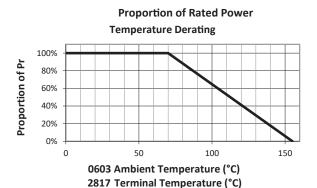


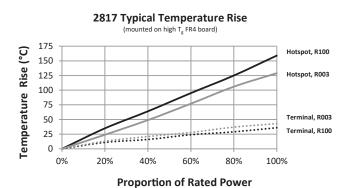


Performance Data

		Maximum (+0.001Ω)			
Parameter		0603	2817		
Load at rated power: 1000 hours at 70°C, cyclic load	±∆R%	1	5		
Overload: 5 x rated power for 5 seconds	±∆R%	1	5		
Moisture: No load, 1000 hours 85°C, 85% RH	±∆R%	1			
Temperature rapid change: 100 cycles,-55°C & 155°C	±∆R%	1	0.5		
High temperature exposure: 1000 hours at 155°C	±∆R%	1			
Low temperature exposure: 1000 hours at-55°C	±∆R%	1			
Bend strength: 2mm deflection	±ΔR%	0.5	1		
Resistance to solder heat: 260±5°C for 10s $\pm \Delta$		0.5			
Solderability: 245±5°C for 2s		≥95% coverage			
Insulation resistance: 100V DC for 1min	ohms	>100M			

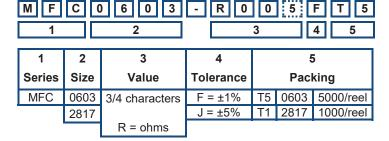
Thermal Data





Ordering Procedure

Example: MFC0603-R005FT5 (MFC0603, 5 milliohms ±1%, Pb-free)



Packaging

0603 size resistors are supplied on 8mm paper carrier tape and 2817 size resistors are supplied on 12mm embossed carrier tape, all on 7 inch reels as per IEC 286-3.

X-ON Electronics

Largest Supplier of Electrical and Electronic Components

Click to view similar products for Metal Foil Resistors - SMD category:

Click to view products by TT Electronics manufacturer:

Other Similar products are found below:

Y11201R00000D9W Y11195R00000D9W Y4023120R000Q9R Y1633259R750T9R Y406650R0000B0W Y16241K00000Q9R Y16362K50000T9R Y4023350R000Q9R Y11721K00000T9R RCU-0C Y16292K50000T9R Y1624500R000T9R Y16252K00000T9R Y406310K0000Q0R Y16301K00000T9R Y116910K0000T9R Y406320K0000Q0R Y40225K00000T0R Y16271K00000T9R TL2BR082FTE MFC0603-R020FT5 FC4TR100DER RWB10K00AL MFC2817-R051FT1 MFC2817-R039FT1 VSM150620K000TB Y11190R50000D9W Y11200R10000D9W Y112110R0000B9R Y112110K0000T9R Y1121100R000T9R Y11215R00000B9R Y112119K0000T0L Y112120K0000T9R Y1121250R000T9R Y112125K0000T9R Y11212K00000T9R Y11212K50000T9R Y1121500R000T9R Y11235R00000B0L Y1169100R000T9R Y116910R0000B9R Y1169250R000T9R Y11692K00000T9R Y116920K0000T9R Y116950K0000T9R Y1172700R000F0W Y16241K00000T9R Y16242C00R000Q9R Y16242K00000T9R