
OP130 Series



Features:

- TO-46 hermetically sealed package
- Focused and non-focused optical light pattern
- Enhanced temperature range
- Mechanically and spectrally matched to other OPTEK devices
- Choice of power ranges
- Choice of narrow or wide irradiance pattern



Description:

Each **OP130** series device is a 935 nm gallium arsenide (GaAs) infrared LED mounted in a hermetically sealed TO-46 package that provides an enhanced temperature range with a variety of power ranges. The TO-46 housing also offers high power dissipation and superior protection for hostile environments.

Each **OP130** device has a narrow beam with an inclusive angle at half power points of 18°. Each **OP130W** series device has a broad irradiance pattern of 50° at half power points, providing relatively even illumination over a large area. *These devices are designed to efficiently operate with OP800, OP593, OP598 and OP599 phototransistors or the OP830 photodarlington.*

Please refer to Application Bulletins 208 and 210 for additional design information and reliability (degradation) data.

Custom electrical, wire and cabling and connectors are available. Contact your local representative or OPTEK for more information.

Applications:

- Non-contact reflective object sensor
- Assembly line automation
- Machine automation
- Machine safety
- End of travel sensor

Ordering Information						
Part Number	LED Peak Wavelength	Output Power (mW/cm²) Min / Max	Lens Type	Total Beam Angle	Lead Length (Min)	
OP130		1.0 / NA	Dome	18°	0.50"	
OP131		3.0 / NA				
OP132	935 nm	4.0 / NA				
OP133	933 11111	5.0 / NA				
OP130W		1.0 / NA	Flat	50°		
OP133W		5.0 / NA	ridl			



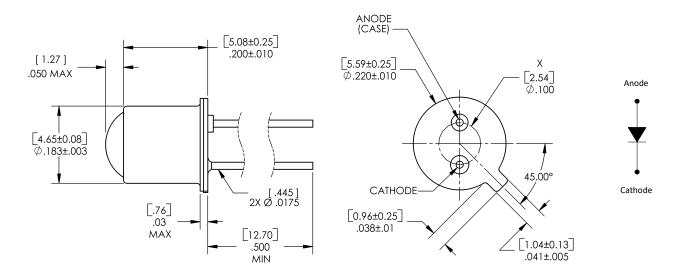
Issue D 04/2019 Page 1

OP130 Series



Electrical Specifications

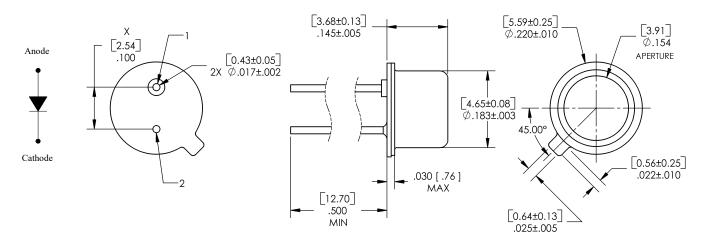
OP130, OP131, OP132, OP133



X THIS DIMENSION CONTROLLED AT HOUSING SURFACE.

DIMENSIONS ARE IN: [MILLIMETERS] INCHES

OP130W and OP133W



 ${\sf X}$ THIS DIMENSION CONTROLLED AT HOUSING SURFACE.

DIMENSIONS ARE IN: [MILLIMETERS] INCHES

Pin#	LED				
1	Anode				
2	Cathode				

OP130 Series



Electrical Specifications

Absolute Maximum Ratings (T _A = 25° C unless otherwise noted)					
Storage Temperature Range	-65°C to +150°C				
Operating Temperature Range	-65°C to +125°C				
Reverse Voltage	2.0 V				
Continuous Forward Current	100 mA				
Peak Forward Current (2 us pulse width, 0.1% duty cycle)	10.0 A				
Lead Soldering Temperature [1/16 inch (1.6 mm) from case for 5 seconds with soldering iron]	260° C ⁽¹⁾⁽²⁾				
Power Dissipation	200 mW ⁽³⁾				

Electrical Characteristics (T _A = 25° C unless otherwise noted)						
SYMBOL	PARAMETER	MIN	TYP	MAX	UNITS	TEST CONDITIONS
	Radiant Power Output					
	OP130, OP130W	1.0	-	-	mW	
P_{O}	OP131	3.0	-	-		100 (3)
	OP132	DP132 4.0 IIIIV	IIIVV	I _F = 100 mA ⁽³⁾		
	OP133, OP133W	5.0	-	-		
V_{F}	Forward Voltage	-	-	1.75	V	I _F = 100 mA ⁽³⁾
I _R	Reverse Current	-	-	100	μΑ	V _R = 2.0 V
λ_{P}	Wavelength at Peak Emission	-	935	-	nm	I _F = 10 mA
β	Spectral Bandwidth between Half Power Points	-	50	-	nm	I _F = 10 mA

Notes

- 1. RMA flux is recommended. Duration can be extended to 10 seconds maximum when flow soldering.
- 2. Derate linearly 2.0 mW/° C above 25° C.
- 3. Measurement made with 100 μ s pulse measured at the trailing edge of the pulse with a duty cycle of 0.1% and an I_F = 100 mA.

Electrical Characteristics (T _A = 25° C unless otherwise noted—for reference only)							
SYMBOL	PARAMETER	MIN	TYP	MAX	UNITS	TEST CONDITIONS	
$\Delta \lambda_P / \Delta T$	Spectral Shift with Temperature	-	+0.30	-	nm/°C	I _F = Constant	
θ_{HP}	Emission Angle at Half Power Points OP130 series OP130W series	-	18 50	-	Degree	I _F = 100 mA	
t _r	Output Rise Time	-	1000	-	ns	I _{F(PK)} =100 mA, PW=10 μs, and D.C.=10.0%	
t _f	Output Fall Time	-	500	-	ns		

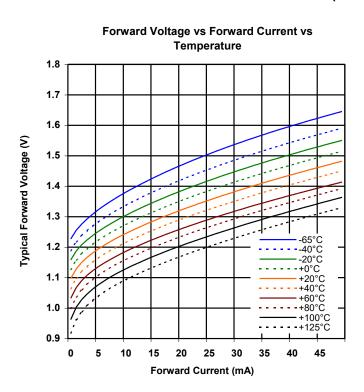
Issue D 04/2019 Page 3

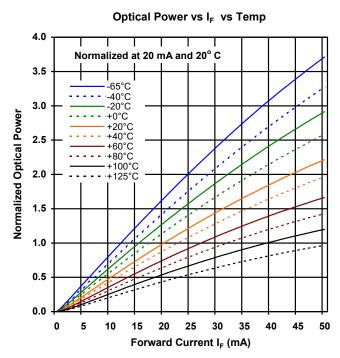
OP130 Series



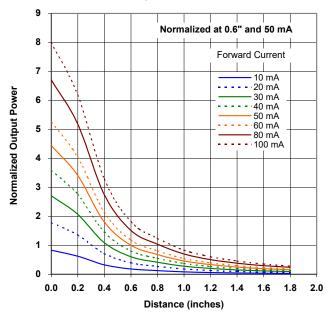
Performance

OP130 Series (including "W" devices)









General Note

TT Electronics reserves the right to make changes in product specification without notice or liability. All information is subject to TT Electronics' own data and is considered accurate at time of going to print.

X-ON Electronics

Largest Supplier of Electrical and Electronic Components

Click to view similar products for Infrared Emitters - High Power category:

Click to view products by TT Electronics manufacturer:

Other Similar products are found below:

QED123UL TSHA6201 TSHA6202 SFH 4030 SFH 4060 SFH 4775S A01 SFH 4726AS SFH 4725AS VSMY2853SLX01

VSMY2853RGX01 VSMY2853GX01 VSMY2850GX01 IN-P281ASGHIR IN-P281ASGIR VSMY2890GX01 VSMY2890RGX01 QEE123

TSHA6200 TSML1030 VTE1291W-2H LL-304IRC4B-2AD LL-503HIRT2E-1CC LL-503IRC2E-2AC LL-503IRC2V-2AD LL-503IRT2E
2AC LL-503IRT2E-2AE LL-503SIRC2E-1BD LL-503SIRC2H-1BE LL-S170IRC-2A SFH 4259 OS5RKAZ5D1P OSB56LZE31D

OSG58AZ5D1P OSI3CA5111A OSI3NAS1C1A OSI5LA56A1A OSI5XNE3E1E OSIXCA5121A OSIXCAS1C1A OSM54LZ5D1P

OSM5D3Z2C1P OSMR43Z2C1P OSO5PAZ161D OSOR7161D OSPW7161D OSPW71B1P OSR5PAZE31D OSR9XAE3E1E

OSRICA3131A OSRICDS2C1A