OP165, OP166 Series



- T-1 (3 mm) package style
- Choice of narrow or wide irradiance pattern
- Choice of dome lens or flat lens
- Mechanically and spectrally matched to other OPTEK devices
- Higher power output than GaAs at equivalent drive currents
- 935 nm diode

Description:

Each device in the **OP165** and **OP166** series is a high intensity gallium arsenide infrared emitting diode (GaAs) that is molded in an IR transmissive clear epoxy package with either a dome or flat lens. Devices feature narrow and wide irradiance patterns and a variety of electrical characteristics. The small T-1 package style makes these devices ideal for space-limited applications.

OP165 and OP166 devices are mechanically and spectrally matched to the OP505 and OP535 series devices.

Please refer to Application Bulletins 208 and 210 for additional design information and reliability (degradation) data.

Applications:

- Space-limited applications
- Applications requiring coupling efficiency
- Battery-operated or voltage-limited applications


Ordering Information									
Part Number	LED Peak Wavelength	Output Power (mW/cm ²) Min / Max	I _F (mA) Typ / Max	Total Beam Angle	Lead Length				
OP165A		1.95 / NA	20 / 50	18°	0.50"				
OP165B		1.40 / 2.20							
OP165C		0.85 / 1.60							
OP165D	025	0.28 / NA							
OP165W	935 nm	0.50 / NA		90°					
OP166A		1.95 / NA		18°					
OP166B		1.40 / 2.20							
OP166W		0.50 / NA		90°					



General Note

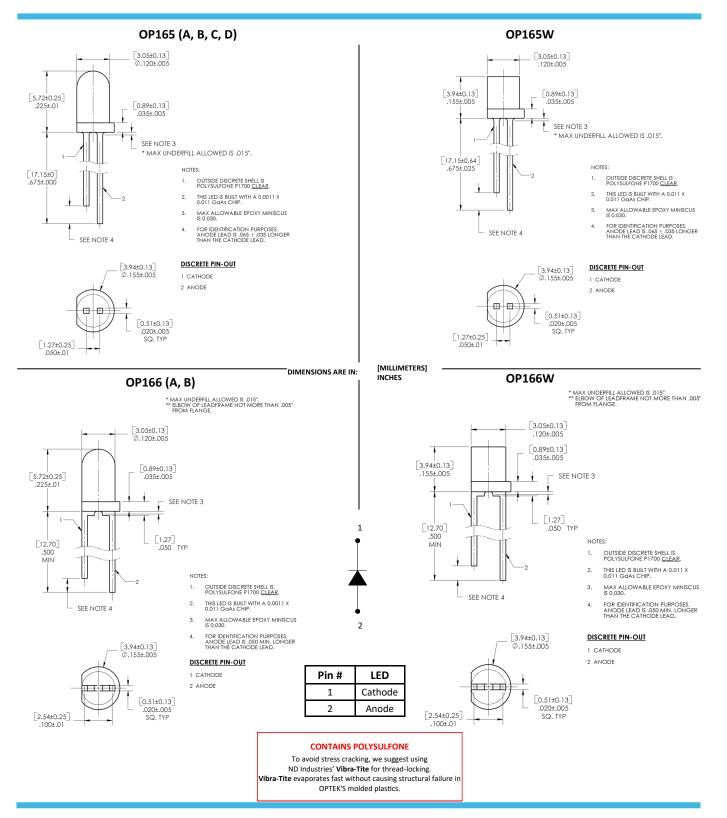
TT Electronics reserves the right to make changes in product specification without notice or liability. All information is subject to TT Electronics' own data and is considered accurate at time of going to print.

© TT electronics plc Form # 500-1080-001 Rev - 06/2019



OP165, OP166 Series





General Note

TT Electronics reserves the right to make changes in product specification without notice or liability. All information is subject to TT Electronics' own data and is considered accurate at time of going to print.



OP165, OP166 Series

Electrical Specifications

Absolute Maximum Ratings (T_A = 25 °C unless otherwise noted)

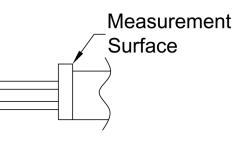
Storage and Operating Temperature Range	-40 ° C to +100 ° C
Reverse Voltage	2.0 V
Continuous Forward Current	50 mA
Peak Forward Current (1 μs pulse width, 300 pps)	3.0 A
Lead Soldering Temperature [1/16 inch (1.6 mm) from case for 5 seconds with soldering iron]	260 °C
Power Dissipation	100 mW ⁽¹⁾

Electrical Characteristics (T_A = 25 °C unless otherwise noted)

SYMBOL	PARAMETER	MIN	ТҮР	ΜΑΧ	UNITS	TEST CONDITIONS		
Input Diode								
E _{E (APT)}	Apertured Radiant Incidence OP165A, OP166A		-	-	mW/cm ²	$I_{\rm F} = 20 \ {\rm mA}^{(2)}$		
Po	Radiant Power Output OP165W, OP166W	0.50	-	-	mW	I _F = 20 mA		
V _F	Forward Voltage	-	-	1.60	v	I _F = 20 mA		
I _R	Reverse Current	-	-	100	μA	V _R = 2 V		
λ_{P}	Wavelength at Peak Emission	-	935	-	nm	I _F = 10 mA		
В	Spectral Bandwidth between Half Power Points	-	50	-	nm	I _F = 10 mA		
Δλ _Ρ /ΔΤ	Spectral Shift with Temperature OP165, OP166 (A, B, C, D) OP165W, OP166W		- ±0.30	- -	nm/°C	I _F = Constant		
θ _{ΗΡ}	Emission Angle at Half Power Points OP165, OP166 (A, B, C, D) OP165W, OP166W	-	18 90	-	Degree	I _F = 20 mA		
t _r	Output Rise Time	-	1000	-	ns	I _{F(PK)} =100 mA, PW=10 μs, D.C.=10.0%		
t _f	Output Fall Time	-	500	-	ns			

Notes:

- 1. Derate linearly 1.33 mW/°C above 25 °C
- 2. $E_{E(APT)}$ is a measurement of the average apertured radiant incidence upon a sensing area 0.081" (2.06 mm) in diameter, perpendicular to and centered on the mechanical axis of the lens, and 0.590" (14.99 mm) from the measurement surface. $E_{E(APT)}$ is not necessarily uniform within the measured areas.



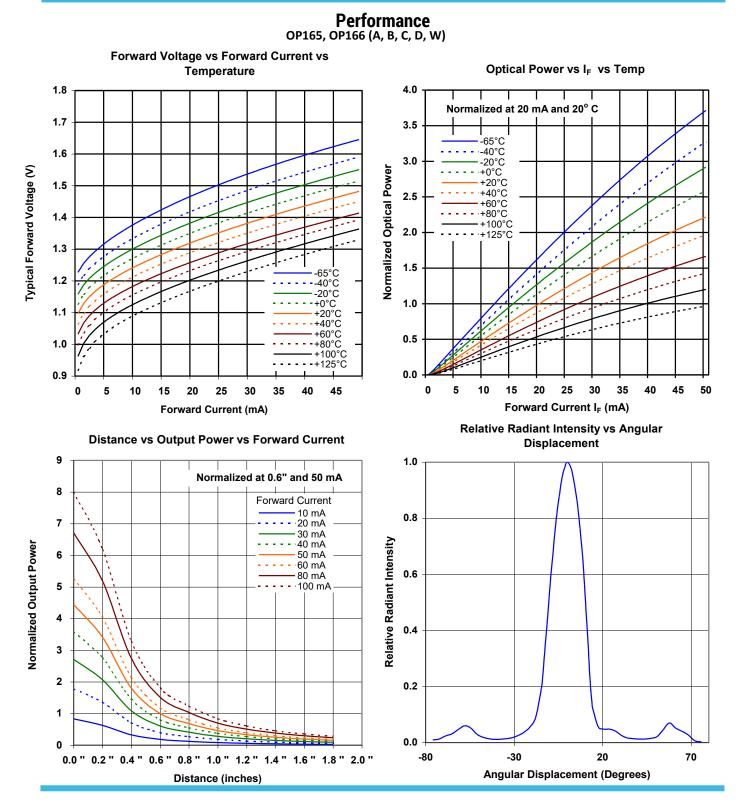
General Note

TT Electronics reserves the right to make changes in product specification without notice or liability. All information is subject to TT Electronics' own data and is considered accurate at time of going to print.

© TT electronics plc Form # 500-1080-001 Rev - 06/2019

OP165, OP166 Series





General Note

TT Electronics reserves the right to make changes in product specification without notice or liability. All information is subject to TT Electronics' own data and is considered accurate at time of going to print.

© TT electronics plc Form # 500-1080-001 Rev - 06/2019

X-ON Electronics

Largest Supplier of Electrical and Electronic Components

Click to view similar products for Infrared Emitters category:

Click to view products by TT Electronics manufacturer:

Other Similar products are found below :

LTE-309 LTE-3279K LTE-4206C LTE-4208C EAILP03RDAA6 LTE-2871C LTE-4238 ASDL-4264-C22 OED-EL305F4C50-HT OP216-004 LTE-3376 EEL109 HL-PST-1608IR1C-L4 SFH 7016 IN-S126ETIR IN-S126DSHIR IN-S126ETHIR IN-P32ZTHIR IN-S42CTQHIR IN-S126BTHIR IN-S63DTHIR IN-S85BTHIR IN-S63FTHIR EAIST3535A1 EAIST3535A4 MHT153IRCT MHS153IRCT HIR204C/H0 HIR323C LTE-209 HSDL-4400#011 IR12-21C/TR8 IR17-21C/TR8 IR26-21C/L110/TR8 IR91-21C/TR10 KM-4457F3C L-53F3BT WP3A10F3C LTE-4208 OP235W IR42-21C/TR8 HSDL-4261 APA3010F3C-GX SE2460-140 OP266-905 OP280D LTE-2871 HIR8323/C16 KP-2012SF4C KPA-3010F3C