
Resistors

Flameproof Metal Oxide Resistors

WMO-S Series

- Cost effective
- Small size for power rating
- Good pulse handling capability
- Flameproof protection





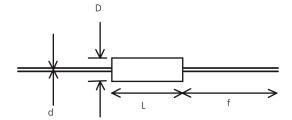
All parts are Pb-free and comply with EU Directive 2011/65/EU amended by (EU) 2015/863 (RoHS3)

Electrical Data

		WMO½S	WMO1S	WMO2S	WMO3S	WMO5S	WM07S
Power rating @70°C	watts	1/2	1	2	3	5	7
Resistance range	ohms	10R-100K	10R-120K	10R-120K 10R-150K		10R-180K	20R–150K
Limiting element voltage	volts	250	300	00 350		500	750
TCR (25 to 75°C)	ppm/°C	350					
Isolation Voltage	volts	250	350			500	750
Resistance tolerance	%	5					
Standard Values		E24					
Thermal Impedance	°C/watt	125	105	75	63	42	36
Ambient temperature ran	***************************************	•	-55 ·	to +155			

Physical Data

Dimensions (mm) and Weight (g)							
Туре	L max.	D max.	f min.	d nom.	PCB mounting centres	Min. bend radius	Wt. nom.
WMO½S	7.5	3	22	0.6	12.7	0.6	0.22
WMO1S	10	4.5	21	0.7	15.2	1.05	0.42
WMO2S	12	5	20	0.7	17.8	1.05	0.63
WMO3S	16	5.5	25	0.8	20.3	1.2	1.0
WMO5S	26	8.5	29	0.8	30.5	1.2	3.7
WM07S	32	8.5	35	0.8	38.1	1.2	4.5



Flameproof Metal Oxide Resistors

WMO-S Series



Construction

The resistive film is deposited onto a high purity ceramic rod. End caps are force fitted and termination wires are welded to the end caps. The element is adjusted to the required resistance value by a helical cut. Finally a cement protection is applied to the resistor body prior to marking with indelible ink.

Marking

WMO-S resistors are colour coded with four bands indicating value and tolerance in accordance with IEC62.

Solvent Resistance

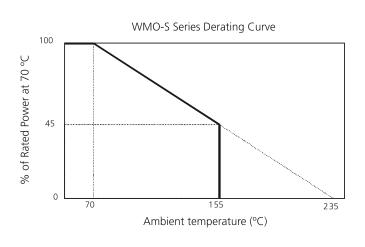
The body protection and marking are resistant to all normal industrial cleaning solvents suitable for printed circuits.

Flammability

The resistor coating will not burn under any condition of applied temperature or component overload.

Performance Data

		Maximum
Load at Rated Power: 1000hrs @ 70°C	∆R%	5
Short term (5s) overload	∆R%	$2+0.05\Omega$
Derating		See derating curve
Temperature cycling	∆R%	$2+0.05\Omega$
Moisture resistance	∆R%	5
Resistance to solder heat	∆R%	1
Insulation resistance	GΩ	>10



WMO-S Series



Application Notes

- 1. If the resistors are to dissipate full rated power, it is recommended that the terminations should not be soldered closer than 4mm from the body.
- 2. Due to operating temperature limits imposed by some PCB materials, derating may be necessary. An estimate of the temperature rise to be expected can be calculated using the thermal impedance figures given under Electrical Data.
- 3. WMO-S resistors can also be supplied with hairpin, goalpost or lancet pre-formed leads. Consult Factory for details.

Hairpin	Goalpost	Lancet

Packaging

Our standard packaging for WMO-S is taped and boxed. The critical dimensions are shown in Figure 1. The component wires will not protrude beyond the outside edge of the tapes. Pre-formed resistors are supplied loose packed in plastic bags or boxes.

Dimensions mm	WMO½S	WMO1S	WMO2S	WMO3S	WMO5S	WM07S	
А	52	52	52	67	85	90	
В	5	5	5	10	10	10	
Figure 1 \Rightarrow 6 Body location f1-f2 < 1.4mm							

Ordering Procedure

Specify type reference, value and tolerance as shown in this example of WMO3S at 1.5K Ω , 5%:

Type
Value (use IE C 62 code)
Tolerance (use IE C 62 code)
J | 5%
Packing Code

A5		WMO½S	5000 / Box
A1	Ammo Pack	WMO1S, WMO2S, WMO3S	1000 / Box
A05		WMO5S, WMO7S	500 / Box

X-ON Electronics

Largest Supplier of Electrical and Electronic Components

Click to view similar products for Multilayer Ceramic Capacitors MLCC - Leaded category:

Click to view products by TT Electronics manufacturer:

Other Similar products are found below:

010-007220-002REV A M39014/01-1210V M39014/01-1281V M39014/01-1335V M39014/01-1571V M39014/01-1578V M39014/01-1593 M39014/02-1347 M39014/02-1350 M39014/22-0167 M39014/22-0734 87043-49 Q52-DK C410C221K1G5TATR C420C102J1G5TATR C430C104M1U5TATR SL155C222MAB CCR06CG183GRV CFB1/2C101J CFB1/2C102J CN20C102K M39014/01-1317 M39014/01-1572V M39014/01-1594V M39014/02-1236 M39014/02-1321V M39014/02-1345V M39014/22-0351 M39014/22-0695 M39014/220767 M39014/220788 M39014/22-1005 MA405E334MAA MD015A103KAB SL301E105MAB KTD101B684M32A0B00 CCR07CG473KR CCR05CG820JP TKC-TMC1206-05-1501-J?? TKC-TMC1206-05-1801-J TKC-TMC1206-05-20R0-F TKC-TMC1206-05-3901-J TKC-TMC1206-05-44R2-F TKC-TMC1206-05-4703-J?? TKC-TMC2512-05-1211-F 100B5R1CT500X 100B3R9CT500X M39014/22-0869 M39014/220556 M39014/22-1045