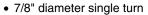
Vishay Spectrol



⁷/₈" (22.2 mm) Conductive Plastic **Potentiometer, Bushing Mount Type**



FEATURES





- Compact size, advanced design technology
- Offer a cost effective solution to your potentiometer requirements
- Suitable model for all industrial applications

ELECTRICAL SPECIFICATIONS			
PARAMETER			
Resistance	Standard range, 1 k Ω to 50 k Ω		
Tolerance	STANDARD ± 20 %	SPECIAL TO ± 10 %	
Linearity (Independent)	STANDARD ± 2.0 %	SPECIAL ± 1.0 %	
Output Smoothness	0.1 %	maximum	
TCR	± 600 ppm/°C maximum		
Power Rating	1.0 W at 70 °C derated to 0 W at 125 °C		
Electrical Travel	340	0° ± 3°	
End Voltage	0.5 % maximum		
Dielectric Withstanding Voltage	1000 V _{RMS} , 60 Hz		
Insulation Resistance	1000 MΩ, 500 V _{DC}		

MECHANICAL SPECIFICATIONS			
PARAMETER			
Rotation	360° continuous (optional mechanical stops 340° ± 3°)		
Mounting	3/8 - 32 UNEF - 2A		
Operating Torque Maximum	Starting and running 3.68 mNm (0.5 oz in)		
Shaft Tolerance Maximum			
Runout	0.13 mm (0.005")		
End Play 0.25 mm (0.010")			
Radial Play	0.13 mm (0.005")		
Weight	17.5 g (0.62 oz.)		

ORDERING INFORMATION/DESCRIPTION									
357	В		0	10K	20 %	Α	BO50	0 P 22	e4
MODEL	STYLE		FEATURES	OHMIC VALUE	TOLERANCE ON OHMIC VALUE	LINEARITY	PACKAGING	SHAFT TYPE	LEAD
	Bushing	0	Non turn pin and continuous rotation				Box of 50 pieces	Shaft diameter 0 = 6.0 mm or 1 = 6.35 (1/4")	Finish
		1	No non turn pin and continuous rotation	From 1K to 50 K	Or	X: ± 2 % A: ± 1 %		Shaft type P = plain S = slotted FMF (from Mounting face)	
		2	Non turn pin, with stops on rotation					Range from 12 mm to 75 mm in 1 mm increments	
		3	No non turn pin with stops on rotation						

SAP PART NUMBERING GUIDELINES						
357B	2	203	M	Х	B25	1S22
MODEL	FEATURES	OHMIC VALUE	TOLERANCE ON OHMIC VALUE	LINEARITY	PACKAGING	SHAFT TYPE
		203 = 20K	M: ± 20 %/K: ± 10 %	X: ± 2 %	Box of 50 Pieces	

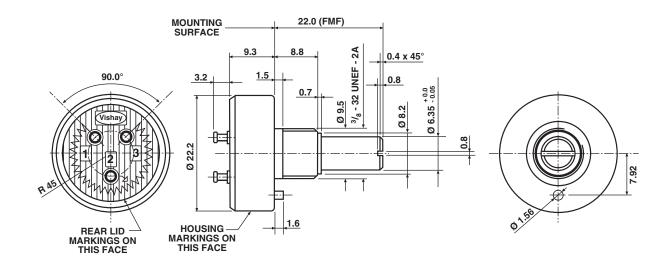
Vishay Spectrol

$^{7}/_{8}$ " (22.2 mm) Conductive Plastic Potentiometer, Bushing Mount Type

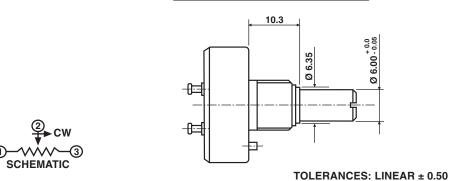


DIMENSIONS in millimeters

Ø 6.35 mm SHAFT VERSION



Ø 6.0 mm SHAFT VARIATION: METRIC



ENVIRONMENTAL CE	FOIFIGATIONS
ENVIRONMENTAL SF	PECIFICATIONS
Vibration	15 g, 10 to 2000 Hz
Shock	50 g
Load Life	1000 h
Storage Temperature Range	- 55 °C to + 125 °C
Life	5 000 000 shaft revolutions
Materials:	
Housing:	Thermoplastic housing
Bushing:	Brass, nickel plated
Rear Lid:	Alumina
Shaft:	Stainless steel
Terminals:	Turret type, solder plated
Bushing Mount Hardware	
Lockwasher Internal Tooth:	Steel, nickel plated
Panel Nut:	Brass nickel plated

MARKING				
Unit Indentification	Manufacturer's name and model number, resistance value and tolerance, linearity specification date code and terminal identification			

ANGULAR ± 2°

RESISTANCE VALUE		
Ohms	1K, 2K, 5K, 10K, 20K, 50K	

Document Number: 57059 Revision: 15-Nov-07



Vishay

Disclaimer

All product specifications and data are subject to change without notice.

Vishay Intertechnology, Inc., its affiliates, agents, and employees, and all persons acting on its or their behalf (collectively, "Vishay"), disclaim any and all liability for any errors, inaccuracies or incompleteness contained herein or in any other disclosure relating to any product.

Vishay disclaims any and all liability arising out of the use or application of any product described herein or of any information provided herein to the maximum extent permitted by law. The product specifications do not expand or otherwise modify Vishay's terms and conditions of purchase, including but not limited to the warranty expressed therein, which apply to these products.

No license, express or implied, by estoppel or otherwise, to any intellectual property rights is granted by this document or by any conduct of Vishay.

The products shown herein are not designed for use in medical, life-saving, or life-sustaining applications unless otherwise expressly indicated. Customers using or selling Vishay products not expressly indicated for use in such applications do so entirely at their own risk and agree to fully indemnify Vishay for any damages arising or resulting from such use or sale. Please contact authorized Vishay personnel to obtain written terms and conditions regarding products designed for such applications.

Product names and markings noted herein may be trademarks of their respective owners.

Document Number: 91000 Revision: 18-Jul-08

www.vishay.com

X-ON Electronics

Largest Supplier of Electrical and Electronic Components

Click to view similar products for Potentiometers category:

Click to view products by Vishay manufacturer:

Other Similar products are found below:

58C2-2 590SX1N32F103SS 591SXJ48S252SC 591SXP56S252SC 591SXP56S503SC D31409 70B1G048K502X-A 70B1M032S502W 70B1N056S202W 70B8N056F502W 70J8N048S104U 70L1N040P103W 70L1N048P103X 70L1N048S103W GA2L040S102UC GA2L040S103UC GS1G044P103UA GS1N048P103UA GS1T032S103UA A43-1500 A43-20K A47-200K A4720K RA20LASD251A 132-2-0-202 132-0-0-202 RK14K1220-F25-C0-A103 RK14K1220F25C0C104 RK14K1220-F25-C1-B103 14910FAGJSX10102KA 14910FBGLFY00103KA 14910AABHSX10103KA 14910FAGJSX10104KA 152-01031 C0342008 5K P270-109A J97589 23M728 248BBHS0XB25104MA RV170F-10-15R1-B500K-0021 RV8NAYSB104A 917523A A43-40 A43-750 A43S-5 A47-15K A4750K SPPG048S103U SPPG056P103U SWE-10