

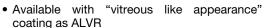
Vishay Huntington

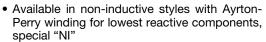
Wirewound Resistors, Commercial Power, Silicone Coated, Axial Lead



FEATURES

- High temperature coating (> 350 °C)
- All welded construction





 Material categorization: for definitions of compliance please see www.vishay.com/doc?99912





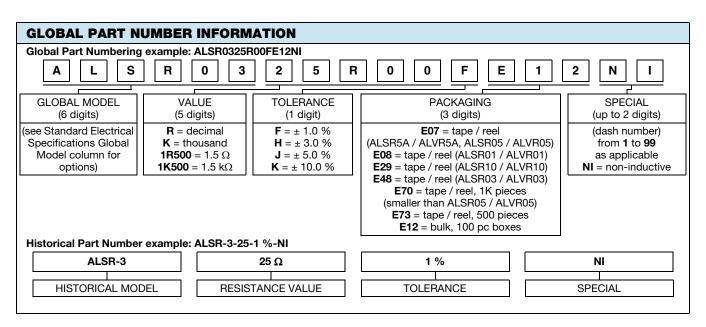
ROHS COMPLIANT HALOGEN

> FREE GREEN (5-2008)

STAND	STANDARD ELECTRICAL SPECIFICATIONS										
GLOBAL MODEL	HISTORICAL MODEL	POWER RATING $^{(1)}$ $P_{25~{\rm ^{\circ}C}}$ W CHARACTERISTIC U +250 $^{\circ}$ C	POWER RATING ⁽¹⁾ P _{25 °C} W CHARACTERISTIC V +350 °C	$\begin{array}{c} \text{RESISTANCE} \\ \text{RANGE} \\ \Omega \end{array}$	TOLERANCE (2)	WEIGHT (typical) g					
ALSR01	ALSR-1	1	-	0.10 to 6.37K	1, 3, 5, 10	0.27					
ALVR01	ALVR-1	1	-	0.10 to 6.37K	1, 3, 5, 10	0.27					
ALSR03	ALSR-3	3	-	0.10 to 12K	1, 3, 5, 10	0.68					
ALVR03	ALVR-3	3	-	0.10 to 12K	1, 3, 5, 10	0.68					
ALSR5A	ALSR-5A	4	5	0.10 to 40.3K	1, 3, 5, 10	2.1					
ALVR5A	ALVR-5A	4	5	0.10 to 40.3K	1, 3, 5, 10	2.1					
ALSR05	ALSR-5	5	7	0.10 to 58.5K	1, 3, 5, 10	3.2					
ALVR05	ALVR-5	5	7	0.10 to 58.5K	1, 3, 5, 10	3.2					
ALSR10	ALSR-10	7	10	0.10 to 92K	1, 3, 5, 10	4.9					
ALVR10	ALVR-10	7	10	0.10 to 92K	1, 3, 5, 10	4.9					

Notes

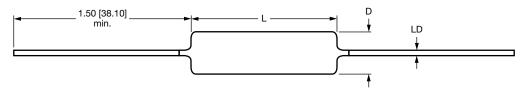
⁽²⁾ Other tolerances may be available, contact factory.



⁽¹⁾ Vishay Huntington ALSR / ALVR models have two power ratings depending on operation temperature and stability requirements. Models not available for characteristic V are: ALSR01, ALVR01, ALSR03, and ALVR03.

Vishay Huntington

DIMENSIONS in inches [millimeters]



	DIMENSIONS in inches [millimeters]				
GLOBAL MODEL	L ± 0.032 [0.813]	D ± 0.032 [0.813]	LD ± 0.002 [0.051]		
ALSR01	0.406 [10.31]	0.110 [2.79]	0.020 [0.508]		
ALVR01	0.406 [10.31]	0.110 [2.79]	0.020 [0.508]		
ALSR03	0.500 [12.70]	0.180 [4.57]	0.032 [0.813]		
ALVR03	0.500 [12.70]	0.180 [4.57]	0.032 [0.813]		
ALSR5A	0.920 [23.37]	0.200 [5.08]	0.032 [0.813]		
ALVR5A	0.920 [23.37]	0.200 [5.08]	0.032 [0.813]		
ALSR05	0.875 [22.23]	0.312 [7.92]	0.032 [0.813]		
ALVR05	0.875 [22.23]	0.312 [7.92]	0.032 [0.813]		
ALSR10	1.730 [43.94]	0.312 [7.92]	0.032 [0.813]		
ALVR10	1.730 [43.94]	0.312 [7.92]	0.032 [0.813]		

MATERIAL SPECIFICATIONS

Element: copper-nickel alloy or nickel-chrome alloy, depending on resistance value

Core: ceramic: steatite or alumina, depending on physical

size

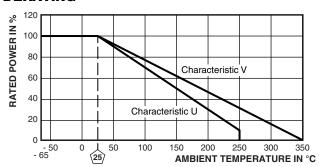
End Caps: stainless steel

Coating: special high temperature silicone or special formula of "vitreous like appearance" coating on ALVR

Terminals: tinned Copper clad steel

Part Marking: HEI, model, value, tolerance, date code

DERATING



TECHNICAL SPECIFICATIONS						
PARAMETER	UNIT	RESISTOR CHARACTERISTICS				
Temperature Coefficient	ppm/°C	\pm 30 for 10 Ω and above; \pm 50 for 1 Ω to 9.9 Ω ; \pm 90 for 0.5 Ω to 0.99 Ω				
Terminal Strength	lb	10 minimum				
Dielectric Withstanding Voltage	V_{AC}	500 for 1 W and 1000 for 3 W and above				
Operating Temperature Range	°C	Characteristic U = -65 to +250, characteristic V = -65 to +350				
Maximum Working Voltage	V	(P x R) ^{1/2}				

PERFORMANCE						
TEST	CONDITIONS OF TEST	TEST LIMITS (CHARACTERISTIC V)				
Thermal Shock	Rated power applied until thermally stable, then a minimum of 15 min at -55 °C	$\pm (2.0 \% + 0.05 \Omega) > \Delta R$				
Short Time Overload	5x rated power (3 W and smaller), 10x rated power (4 W and larger) for 5 s	$\pm (2.0 \% + 0.05 \Omega) > \Delta R$				
Dielectric Withstanding Voltage	500 V _{RMS} , 1 min for 1 W and 1000 V _{RMS} , 1 min for 3 W and above	$\pm (0.1 \% + 0.05 \Omega) > \Delta R$				
Low Temperature Storage	-65 °C for 24 h	$\pm (2.0 \% + 0.05 \Omega) > \Delta R$				
High Temperature Exposure	250 h at U = +250 °C, V = +350 °C	$\pm (4.0 \% + 0.05 \Omega) > \Delta R$				
Mechanical Shock	MIL-STD-202 method 213, 100 g's for 6 ms, 10 shocks	$\pm (0.2 \% + 0.05 \Omega) > \Delta R$				
Vibration	Frequency varied 10 Hz to 2000 Hz, 20 g peak, 2 directions 6 h each	$\pm (0.2 \% + 0.05 \Omega) > \Delta R$				
Load Life	2000 h at rated power, +25 °C, 1.5 h "ON", 0.5 h "OFF"	$\pm (3.0 \% + 0.05 \Omega) > \Delta R$				
Moisture Resistance	MIL-STD-202 method 106, 7b not applicable	$\pm (2.0 \% + 0.05 \Omega) > \Delta R$				



Legal Disclaimer Notice

Vishay

Disclaimer

ALL PRODUCT, PRODUCT SPECIFICATIONS AND DATA ARE SUBJECT TO CHANGE WITHOUT NOTICE TO IMPROVE RELIABILITY, FUNCTION OR DESIGN OR OTHERWISE.

Vishay Intertechnology, Inc., its affiliates, agents, and employees, and all persons acting on its or their behalf (collectively, "Vishay"), disclaim any and all liability for any errors, inaccuracies or incompleteness contained in any datasheet or in any other disclosure relating to any product.

Vishay makes no warranty, representation or guarantee regarding the suitability of the products for any particular purpose or the continuing production of any product. To the maximum extent permitted by applicable law, Vishay disclaims (i) any and all liability arising out of the application or use of any product, (ii) any and all liability, including without limitation special, consequential or incidental damages, and (iii) any and all implied warranties, including warranties of fitness for particular purpose, non-infringement and merchantability.

Statements regarding the suitability of products for certain types of applications are based on Vishay's knowledge of typical requirements that are often placed on Vishay products in generic applications. Such statements are not binding statements about the suitability of products for a particular application. It is the customer's responsibility to validate that a particular product with the properties described in the product specification is suitable for use in a particular application. Parameters provided in datasheets and/or specifications may vary in different applications and performance may vary over time. All operating parameters, including typical parameters, must be validated for each customer application by the customer's technical experts. Product specifications do not expand or otherwise modify Vishay's terms and conditions of purchase, including but not limited to the warranty expressed therein.

Except as expressly indicated in writing, Vishay products are not designed for use in medical, life-saving, or life-sustaining applications or for any other application in which the failure of the Vishay product could result in personal injury or death. Customers using or selling Vishay products not expressly indicated for use in such applications do so at their own risk. Please contact authorized Vishay personnel to obtain written terms and conditions regarding products designed for such applications.

No license, express or implied, by estoppel or otherwise, to any intellectual property rights is granted by this document or by any conduct of Vishay. Product names and markings noted herein may be trademarks of their respective owners.

Material Category Policy

Vishay Intertechnology, Inc. hereby certifies that all its products that are identified as RoHS-Compliant fulfill the definitions and restrictions defined under Directive 2011/65/EU of The European Parliament and of the Council of June 8, 2011 on the restriction of the use of certain hazardous substances in electrical and electronic equipment (EEE) - recast, unless otherwise specified as non-compliant.

Please note that some Vishay documentation may still make reference to RoHS Directive 2002/95/EC. We confirm that all the products identified as being compliant to Directive 2002/95/EC conform to Directive 2011/65/EU.

Vishay Intertechnology, Inc. hereby certifies that all its products that are identified as Halogen-Free follow Halogen-Free requirements as per JEDEC JS709A standards. Please note that some Vishay documentation may still make reference to the IEC 61249-2-21 definition. We confirm that all the products identified as being compliant to IEC 61249-2-21 conform to JEDEC JS709A standards.

Revision: 02-Oct-12 Document Number: 91000

X-ON Electronics

Largest Supplier of Electrical and Electronic Components

Click to view similar products for Wirewound Resistors - Through Hole category:

Click to view products by Vishay manufacturer:

Other Similar products are found below:

75822-2K4 90J56R PW10-39R-5% ALSR1-20 EP3WS47RJ RWR81S1000BRB12 RWR81S12R4FRB12 RWR81SR511FRB12

RWR81SR619FRBSL RWR89S9310FPB12 27J1K0 93J62RE AC10000002208JAB00 1HJ-25 FSQ5WR47J 25J39K 25J5R0-B 25W1D0

272-303-JBW 280-PRM5-150-RC CP0005270R0JE1491 CPCC0510R00JE32 CPCC051R000JB31 CPW052K500JE143

CPW05700R0JE143 C1010RJL CA000210R00JE14 VPR5F1500 RS02B887R0FE73 RWR74SR604FRB12 RWR84S1001FRB12

RWR84S20R0FSBSL RWR89S6190FSB12 CPW055R000JB143 ULW5-39R0JT075 W31-R47JA1 W31-R047JA1 VP25K-120 VC3D900

ULW5-68RJT075 65888-3R3 CB5JB10R0 CPW151K500JE313 RWR80N3400FSB12 RWR81S1000FRB12 RWR81S1000FSB12

RWR89S6R81FRB12 RWR89N30R1FRB12 RWR81S4R99FPB12 RWR74S4R02FRRSL