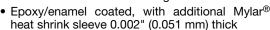


Carbon Film Resistors, General Purpose, High Voltage



FEATURES

- Ratings to 10 W, 40 kV
- · Available with either radial lugs or axial leads





• ± 20 % tolerance standard, tolerances of ± 15 %,

 \pm 10 % and \pm 5 % available

• See models D and G for special purpose high RoHS' voltage carbon film resistors

 Material categorization: for definitions of compliance please see www.vishay.com/doc?99912

Note

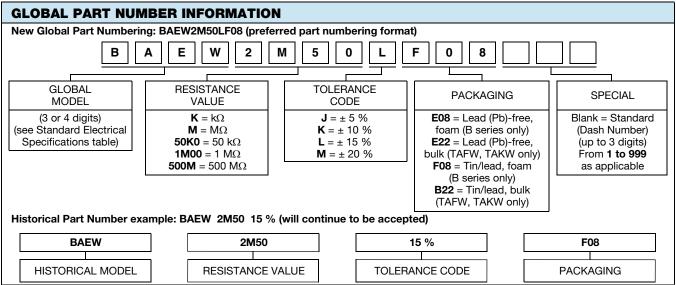
This datasheet provides information about parts that are RoHS-compliant and / or parts that are non-RoHS-compliant. For example, parts with lead (Pb) terminations are not RoHS-compliant. Please see the information / tables in this datasheet for details.

STANDARD ELECTRICAL SPECIFICATIONS						
GLOBAL MODEL	POWER RATING P _{25 °C} W	MAXIMUM WORKING VOLTAGE (1) V	RESISTANCE RANGE ⁽²⁾ Ω	TOLERANCE (3) ± %	STYLE	
BAEW	0.5	2.5K	50K to 500M	5, 10, 15, 20	2	
BAKW	1	5K	100K to 500M	5, 10, 15, 20	2	
BBF	1	3.5K	50K to 500M	5, 10, 15, 20	1	
BBFW	1	3.5K	50K to 500M	5, 10, 15, 20	2	
BBM	2	7.5K	50K to 500M	5, 10, 15, 20	1	
BBMW	2	7.5K	50K to 500M	5, 10, 15, 20	2	
BBR	3	15K	100K to 500M	5, 10, 15, 20	1	
BBRW	3	15K	100K to 500M	5, 10, 15, 20	2	
BBV	5	30K	200K to 500M	5, 10, 15, 20	1	
BFQ	4	15K	100K to 500M	5, 10, 15, 20	1	
BFT	6	25K	200K to 500M	5, 10, 15, 20	1	
BFW	10	40K	400K to 500M	5, 10, 15, 20	1	
TAFW	1	5K	1M to 500M	5, 10, 15, 20	3	
TAKW	1.5	7.5K	1M to 500M	5, 10, 15, 20	3	

Notes

Continuous working voltage shall be $\sqrt{P \times R}$ or maximum working voltage, whichever is less.

 $[\]pm$ 20 % standard, \pm 5 %, \pm 10 %, and \pm 15 % are available.

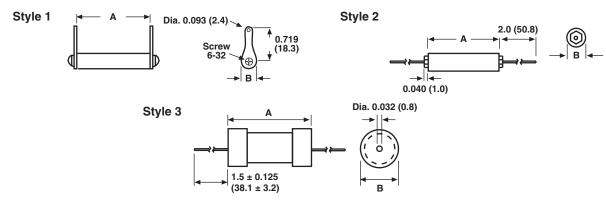


For additional information on packaging, refer to the Through Hole Resistor Packaging document (www.vishay.com/doc?31544).

All resistance values are calibrated at 100 V_{DC}-calibration at other voltages available on request. Contact factory for availability of values outside the listed range.



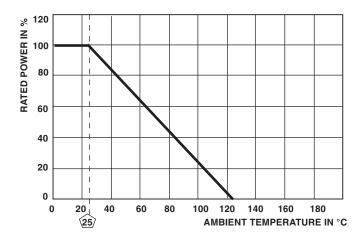
DIMENSIONS in inches (millimeters)

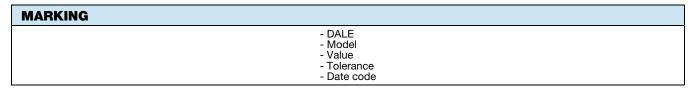


GLOBAL MODEL	STYLE	A	В
BAEW	2	0.75 (19.05)	0.250 (6.35)
BAKW	2	1.50 (38.10)	0.250 (6.35)
BBF	1	1.00 (25.40)	0.313 (7.95)
BBFW	2	1.00 (25.40)	0.313 (7.95)
BBM	1	1.75 (44.45)	0.313 (7.95)
BBMW	2	1.75 (44.45)	0.313 (7.95)
BBR	1	3.00 (76.20)	0.313 (7.95)
BBRW	2	3.00 (76.20)	0.313 (7.95)
BBV	1	5.50 (139.70)	0.313 (7.95)
BFQ	1	2.50 (63.50)	0.563 (14.30)
BFT	1	4.00 (101.60)	0.563 (14.30)
BFW	1	6.50 (165.10)	0.563 (14.30)
TAFW	3	1.05 ± 0.05 (26.70 ± 1.30)	0.275 ± 0.020 (7.00 ± 0.50)
TAKW	3	1.55 ± 0.05 (39.40 ± 1.30)	0.275 ± 0.020 (7.00 ± 0.50)

Note

DERATING





Models B axial leads are #20 AWG tinned copper. All other dimensional tolerances for styles 1 and 2, unless otherwise specified are ± 0.016"
 [0.406 mm] or ± 1 %, whichever is greater.



Legal Disclaimer Notice

Vishay

Disclaimer

ALL PRODUCT, PRODUCT SPECIFICATIONS AND DATA ARE SUBJECT TO CHANGE WITHOUT NOTICE TO IMPROVE RELIABILITY, FUNCTION OR DESIGN OR OTHERWISE.

Vishay Intertechnology, Inc., its affiliates, agents, and employees, and all persons acting on its or their behalf (collectively, "Vishay"), disclaim any and all liability for any errors, inaccuracies or incompleteness contained in any datasheet or in any other disclosure relating to any product.

Vishay makes no warranty, representation or guarantee regarding the suitability of the products for any particular purpose or the continuing production of any product. To the maximum extent permitted by applicable law, Vishay disclaims (i) any and all liability arising out of the application or use of any product, (ii) any and all liability, including without limitation special, consequential or incidental damages, and (iii) any and all implied warranties, including warranties of fitness for particular purpose, non-infringement and merchantability.

Statements regarding the suitability of products for certain types of applications are based on Vishay's knowledge of typical requirements that are often placed on Vishay products in generic applications. Such statements are not binding statements about the suitability of products for a particular application. It is the customer's responsibility to validate that a particular product with the properties described in the product specification is suitable for use in a particular application. Parameters provided in datasheets and / or specifications may vary in different applications and performance may vary over time. All operating parameters, including typical parameters, must be validated for each customer application by the customer's technical experts. Product specifications do not expand or otherwise modify Vishay's terms and conditions of purchase, including but not limited to the warranty expressed therein.

Hyperlinks included in this datasheet may direct users to third-party websites. These links are provided as a convenience and for informational purposes only. Inclusion of these hyperlinks does not constitute an endorsement or an approval by Vishay of any of the products, services or opinions of the corporation, organization or individual associated with the third-party website. Vishay disclaims any and all liability and bears no responsibility for the accuracy, legality or content of the third-party website or for that of subsequent links.

Except as expressly indicated in writing, Vishay products are not designed for use in medical, life-saving, or life-sustaining applications or for any other application in which the failure of the Vishay product could result in personal injury or death. Customers using or selling Vishay products not expressly indicated for use in such applications do so at their own risk. Please contact authorized Vishay personnel to obtain written terms and conditions regarding products designed for such applications.

No license, express or implied, by estoppel or otherwise, to any intellectual property rights is granted by this document or by any conduct of Vishay. Product names and markings noted herein may be trademarks of their respective owners.

X-ON Electronics

Largest Supplier of Electrical and Electronic Components

Click to view similar products for Carbon Film Resistors - Through Hole category:

Click to view products by Vishay manufacturer:

Other Similar products are found below:

RCFQ-100-5TA RCFQ-100K-5TA RCFQ-10-5TA RCFQ-11-5TA RCFQ-12-5TA RCFQ-150K-5TA RCFQ-15K-5TA RCFQ-160-5TA RCFQ-160K-5TA RCFQ-180-5TA RCFQ-18-5TA RCFQ-18K-5TA RCFQ-220-5TA RCFQ-240K-5TA RCFQ-24-5TA RCFQ-270K-5TA RCFQ-270K-5TA RCFQ-330K-5TA RCFQ-33K-5TA RCFQ-360-5TA RCFQ-360K-5TA RCFQ-390K-5TA RCFQ-430K-5TA RCFQ-43-5TA RCFQ-47-5TA RCFQ-62-5TA RCFQ-680-5TA RCFQ-750-5TA RCFQ-91-5TA RCFQ-91K-5TA 150-04720 OM1625 OMT200L ON2725E 23ESA473MLA50N CF1/4-8.2M-5% CFB1/2C101J CFB1/2C102J CFR16J1K0 CFR50J8K2 CFS1/2C512J RCFQ-110-5TA RCFQ-110K-5TA RCFQ-11K-5TA RCFQ-120K-5TA RCFQ-130-5TA RCFQ-13-5TA RCFQ-150-5TA RCFQ-15-5TA RCFQ-1-5TA