
RoHS<sup>3</sup>

COMPLIANT

GREEN

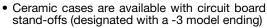


# Wirewound Resistors, Commercial Power, Four Terminal, Low Value



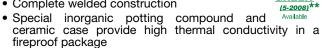
#### **FEATURES**

- Low inductance
- · Extremely low resistance values
- · Current sensing
- · Low temperature coefficients
- · High power to size ratio





• Complete welded construction



Compliant to RoHS Directive 2002/95/EC

#### **Notes**

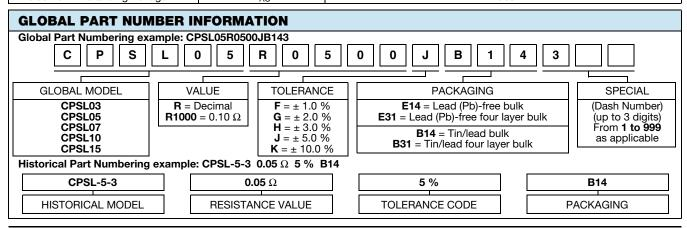
- Pb containing terminations are not RoHS compliant, exemptions may apply
- \*\* Please see document "Vishay Material Category Policy": www.vishay.com/doc?99902

#### **SCHEMATIC**



STANDARD ELECTRICAL SPECIFICATIONS					
GLOBAL MODEL	HISTORICAL MODEL	POWER RATING P <sub>40 °C</sub> W	RESISTANCE RANGE $\Omega$	TOLERANCE ± %	WEIGHT (typical) g
CPSL035	CPSL-3-5	3	0.01 to 0.10	1, 3, 5, 10	4.0
CPSL033	CPSL-3-3	3	0.01 to 0.10	1, 3, 5, 10	4.2
CPSL055	CPSL-5-5	5	0.01 to 0.10	1, 3, 5, 10	5.2
CPSL053	CPSL-5-3	5	0.01 to 0.10	1, 3, 5, 10	5.4
CPSL075	CPSL-7-5	7	0.01 to 0.10	1, 3, 5, 10	7.6
CPSL105	CPSL-10-5	10	0.01 to 0.10	1, 3, 5, 10	10.2
CPSL155	CPSL-15-5	15	0.01 to 0.10	1, 3, 5, 10	18.9

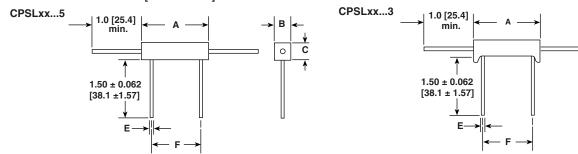
TECHNICAL SPECIFICATIONS					
PARAMETER	UNIT	CPSL RESISTOR CHARACTERISTICS			
Temperature Coefficient	ppm/°C	± 100 maximum			
Short Time Overload	-	5 x rated power for 5 s			
Maximum Working Voltage	V	$(P \times R)^{1/2}$			
Operating Temperature Range	°C	- 65 to + 275			
Terminal Strength	lb	10 minimum			
Dielectric Withstanding Voltage	V <sub>AC</sub>	1000			



Revision: 22-Dec-11 Document Number: 30217



### **DIMENSIONS** in inches [millimeters]



GLOBAL MODEL	DIMENSIONS in inches [millimeters]					
	A <sup>(1)</sup> ± 0.031 [0.794]	B ± 0.031 [0.794]	C ± 0.031 [0.794]	D ± 0.031 [0.794]	E ± 0.001 [0.025]	F ± 0.063 [1.59]
CPSL035	0.875 [22.22]	0.313 [7.94]	0.313 [7.94]	-	0.036 [0.914]	0.563 [14.30]
CPSL033	0.875 [22.22]	0.313 [7.94]	0.313 [7.94]	0.375 [9.52]	0.036 [0.914]	0.563 [14.30]
CPSL055	0.875 [22.22]	0.375 [9.52]	0.344 [8.73]	-	0.036 [0.914]	0.563 [14.30]
CPSL053	0.875 [22.22]	0.375 [9.52]	0.344 [8.73]	0.438 [11.11]	0.036 [0.914]	0.563 [14.30]
CPSL075	1.391 [35.32]	0.375 [9.52]	0.344 [8.73]	-	0.036 [0.914]	1.000 [25.40]
CPSL105	1.875 [47.62]	0.375 [9.52]	0.344 [8.73]	-	0.036 [0.914]	1.375 [34.93]
CPSL155	1.875 [47.62]	0.500 [12.70]	0.500 [12.70]	=	0.036 [0.914]	1.375 [34.93]

#### Note

#### **MATERIAL SPECIFICATIONS**

**Element:** Self-supporting copper-nickel alloy or nickel-chrome alloy, depending on resistance value

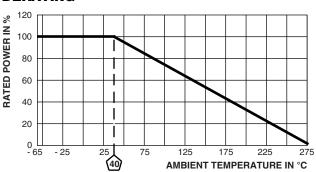
**Body:** Steatite ceramic case with inorganic potting compound

Terminals: Tinned copper

Part Marking: Dale, model, wattage, value, tolerance, date

code

### **DERATING**



PERFORMANCE				
TEST	CONDITIONS OF TEST	TEST LIMITS		
Thermal Shock	- 55 °C to + 275 °C, 5 cycles, 30 min dwell time	$\pm$ (5.0 % + 0.05 $\Omega$ ) $\Delta R$		
Short Time Overload	5 x rated power for 5 s	$\pm$ (4.0 % + 0.05 $\Omega$ ) $\Delta R$		
Dielectric Withstanding Voltage	1000 V <sub>RMS</sub> for 1 min	$\pm$ (2.0 % + 0.05 $\Omega$ ) $\Delta R$		
Low Temperature Operation	- 65 °C, full rated working voltage for 45 min	$\pm$ (3.0 % + 0.05 $\Omega$ ) $\Delta R$		
Bias Humidity	75 °C, 90 % to 100 % RH, 240 h	$\pm$ (5.0 % + 0.05 $\Omega$ ) $\Delta R$		
Load Life	1000 h at rated power, + 40 °C, 1.5 h "ON", 0.5 h "OFF"	$\pm$ (5.0 % + 0.05 $\Omega$ ) $\Delta R$		
Terminal Strength	5 s to 10 s 10 pound pull test, torsion test - 3 alternating directions, 360° each	$\pm$ (1.0 % + 0.05 $\Omega$ ) $\Delta R$		
Resistance to Solder Heat	Terminal immersed 3.5 s in molten solder at 1/8" to 3/16" from body	± (1.0 % + 0.05 Ω) ΔR		

<sup>(1)</sup> Potting compound may extend outside of ceramic case up to 0.060 [1.52] maximum per side.



# **Legal Disclaimer Notice**

Vishay

## **Disclaimer**

ALL PRODUCT, PRODUCT SPECIFICATIONS AND DATA ARE SUBJECT TO CHANGE WITHOUT NOTICE TO IMPROVE RELIABILITY, FUNCTION OR DESIGN OR OTHERWISE.

Vishay Intertechnology, Inc., its affiliates, agents, and employees, and all persons acting on its or their behalf (collectively, "Vishay"), disclaim any and all liability for any errors, inaccuracies or incompleteness contained in any datasheet or in any other disclosure relating to any product.

Vishay makes no warranty, representation or guarantee regarding the suitability of the products for any particular purpose or the continuing production of any product. To the maximum extent permitted by applicable law, Vishay disclaims (i) any and all liability arising out of the application or use of any product, (ii) any and all liability, including without limitation special, consequential or incidental damages, and (iii) any and all implied warranties, including warranties of fitness for particular purpose, non-infringement and merchantability.

Statements regarding the suitability of products for certain types of applications are based on Vishay's knowledge of typical requirements that are often placed on Vishay products in generic applications. Such statements are not binding statements about the suitability of products for a particular application. It is the customer's responsibility to validate that a particular product with the properties described in the product specification is suitable for use in a particular application. Parameters provided in datasheets and / or specifications may vary in different applications and performance may vary over time. All operating parameters, including typical parameters, must be validated for each customer application by the customer's technical experts. Product specifications do not expand or otherwise modify Vishay's terms and conditions of purchase, including but not limited to the warranty expressed therein.

Except as expressly indicated in writing, Vishay products are not designed for use in medical, life-saving, or life-sustaining applications or for any other application in which the failure of the Vishay product could result in personal injury or death. Customers using or selling Vishay products not expressly indicated for use in such applications do so at their own risk. Please contact authorized Vishay personnel to obtain written terms and conditions regarding products designed for such applications.

No license, express or implied, by estoppel or otherwise, to any intellectual property rights is granted by this document or by any conduct of Vishay. Product names and markings noted herein may be trademarks of their respective owners.

# **X-ON Electronics**

Largest Supplier of Electrical and Electronic Components

## Click to view similar products for vishay manufacturer:

Other Similar products are found below:

M39006/22-0577H Y00892K49000BR13L VSKT250-16PBF M8340109M6801GGD03 NTCALUG01A103F291L ITU1341SM3 VS-MBRB1545CTPBF 1KAB100E 1KAB20E CP0005150R0JE1490 S472M69Z5UR84K0R MKP1848C65090JY5L 562R5GAD47RR CRCW1210360RFKEA VSMF4720-GS08 TSOP34438SS1V CRCW04024021FRT7 001789X LTO050FR0500JTE3 CRCW08054K00FKTA LVR10R0200FE03 009923A CRCW2010331JR02 CS6600552K000B8768 CSC07A0110K0GPA M34C156K100BZSS M39003/01-2289 M39003/01-2784 M39006/25-0133 M39006/25-0228 M64W101KB40 M64Z501KB40 CW001R5000JS73 CW0055R000JE12 CW0056K800JB12 CW0106K000JE73 672D826H075EK5C CWR06JC105KC CWR06NC475JC MAL219699001E3 MCRL007035R00JHB00 92MT80KPBF PTF56100K00QYEK PTN0805H1502BBTR1K RCWL1210R130JNEA RH005220R0FE02 RH005330R0FC02 RH010R0500FC02 132B20103 RH1007R000FJ01