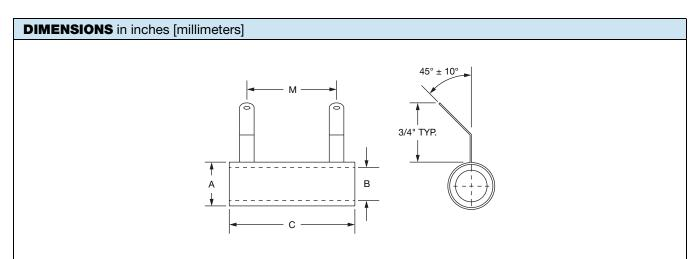


Aluminum Electrolytic Capacitors - Accessories (Vishay BCcomponents)

RESISTORS FOR TERMINAL MOUNTING

Resistors are used to balance the voltage over a series connection of screw terminal capacitors or to ensure discharge to a safe voltage after power down. Vishay provides the <u>CMS series of resistors</u>, which are suited for direct mounting on the terminals of screw terminal capacitors.



DIAMETER	MODEL		CORE DIMENSIO	TERMINAL DESIGNATION			
		A TYPICAL	B ± 0.031 [0.79]	C ± 0.062 [1.59]	M ± 0.0118 [0.3]	CM HOLE DIAMETER TYPICAL	CA HOLE DIAMETER TYPICAL
Ø 50 mm	CMS16	0.562 [14.27]	0.312 [7.92]	1.250 [31.75]	0.875 [22.23]	0.196 [4.98]	0.265
Ø 65 mm	CMS20	0.562 [14.27]	0.312 [7.92]	1.75 [44.45]	1.13 [28.7]	0.196 [4.98]	0.265 [6.73]
Ø 76 mm	0.562	0.312	1.75	1.254	0.196	0.265	
Ø 90 mm	<u>CIVI522</u>	CMS22 [14.27]	[7.92]	[44.45]	[31.85]	[4.98]	[6.73]

MOUNTING ACCESSORIES

CLAMPS FOR ST TYPES

To facilitate vertical mounting, a series of rigid clamps is available. These are made of zinc plated steel, chromium (III) passivated, or stainless steel (\varnothing D = 76 mm).



The clamps have either two or three mounting lugs, may be easily slipped over the capacitor and then clamped with a nut and bolt. Five types of clamps are available, one for each case diameter.

RoHS COMPLIANT

They are delivered without nuts or bolts.

To avoid damaging the insulation sleeve, do not overtighten the clamp screw.



DIMENSIONS in millimeters **AND AVAILABLE FORMS**

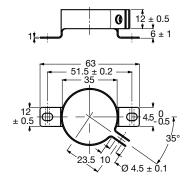


Fig. 1 - Dimensional outline of clamp for case \emptyset D = 35 mm

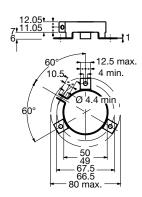


Fig. 2 - Dimensional outline of clamp for case Ø D = 50 mm

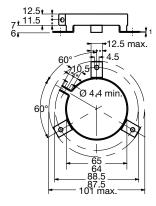


Fig. 3 - Dimensional outline of clamp for case \emptyset D = 65 mm

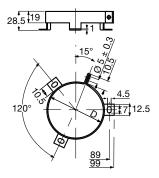


Fig. 4 - Dimensional outline of clamp for case \emptyset D = 76 mm

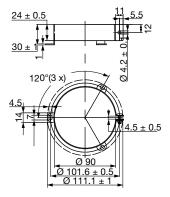


Fig. 5 - Dimensional outline of clamp for case \emptyset D = 90 mm

Table 1

MOUNTING CLAMPS FOR SCREW TERMINALS					
CASE DIAMETER	ORDERING CODE				
35	MAL804324031E3				
50	MAL804324051E3				
65	MAL804324061E3				
76	MAL804323321E3				
90	MAL804324921E3				

NUTS AND WASHERS FOR STB-VERSIONS

When mounting with the bolt, which is an integral part of the case, standard metal M8 and M12 nuts and washers may be used; the maximum permissible torque is 4 Nm for M8 nuts and 10 Nm for M12 nuts.

If insulated mounting is required, synthetic nuts and rubber washers are available; for these nuts the maximum permissible torque is 2 Nm (M8) and 4 Nm (M12).

DIMENSIONS in millimeters **AND AVAILABLE FORMS**

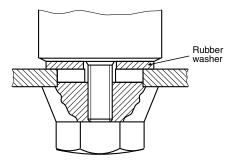


Fig. 6 - Insulated mounting

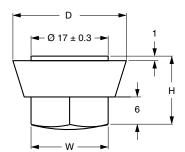


Fig. 7 - Synthetic cap nut; see Table 2 for dimensions D, H and W

Table 2

SYNTHETIC CAP NUTS							
CASE DIAMETER (mm) THREAD		D (mm)	H (mm)	W ⁽¹⁾ (mm)	MIN. THREADED DEPTH (mm)	ORDERING CODE	
35	M8	25	15	17	11.5	MAL804305561E3	
≥ 50	M12	30	20	19	15.5	MAL804305571E3	

Note

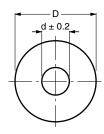


Fig. 8 - Rubber washer; thickness 2 mm

RUBBER WASHERS					
D (mm)	d (mm)	ORDERING CODE			
34	8.4	MAL804305591E3			
49	13.0	MAL804305531E3			
64	13.0	MAL804305521E3			
74	13.0	MAL804313001E3			
88	13.0	MAL804329961E3			

⁽¹⁾ Dimension W is measured across flats.



CLAMPS FOR SL-VERSIONS, \emptyset D = 25 mm, 30 mm, 35 mm, and 40 mm

To facilitate vertical mounting, a series of rigid clamps made of zinc plated steel is available. These are made of zinc plated steel, chromium (III) passivated.



The clamps have two mounting lugs, may be easily slipped over the capacitor and then clamped with a nut and bolt. Four types of clamps are available, one for each case diameter.

RoHS COMPLIANT

They are delivered without nuts or bolts.

To avoid damaging the insulation sleeve, do not overtighten the clamp screw.

DIMENSIONS in millimeters

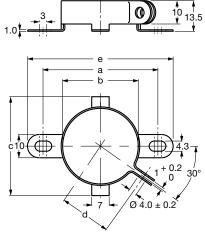
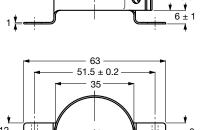


Fig. 9 - Dimensional outline of clamp for case \emptyset D = 25 mm, 30 mm and 40 mm



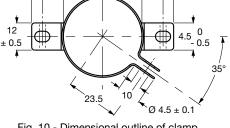


Fig. 10 - Dimensional outline of clamp for case Ø D = 35 mm

Table 3

MOUNTING CLAMPS FOR SOLDER LUGS						
CASE DIAMETER (mm)	a (mm)	b (mm)	c (mm)	d (mm)	e (mm)	ORDERING CODE
25	41.5 ± 0.2	25	35	18.5	56	MAL804324011E3
30	46.5 ± 0.2	30	40	21	61	MAL804324021E3
35	51.5 ± 0.2	35	-	23.5	63	MAL804324031E3
40	56.5 ± 0.2	40	50	26	71	MAL804324041E3

X-ON Electronics

Largest Supplier of Electrical and Electronic Components

Click to view similar products for Capacitor Hardware category:

Click to view products by Vishay manufacturer:

Other Similar products are found below:

B44020B0002B030 B44020J0006B012 B44020J0007B012 B44030J0036B000 SG12000P FN322-3-05 300-100-075 31762-87

B44020A0002B025 B44030J0051B000 B44030J0064B000 B44030J0090B000 31762-45 340-400 4586-48 B44020B0001B025

B44030A0051B000 B44030A0036B000 2353 2788 124586-0026A B44030A0064B000 2785 2789 307-500 31762-132 31762-51 32107-3

4586-97A 125562-03 VR1B VR3B VR6B VR6A VR4 VR10B TH17 32108-2 2740 302-200 32107-1 32107-2 VR8 VR4A VR1A 2738

125562-02 3896 MAL804324041E3 MAL804324031E3