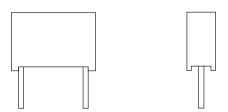


## MKP1840

Vishay Roederstein

# AC and Pulse Metallized Polypropylene Film Capacitors MKP Radial Potted Type



### **FEATURES**

 Material categorization: for definitions of compliance please see www.vishay.com/doc?99912





# RoHS

HALOGEN FREE

GREEN (5-2008)

#### **APPLICATIONS**

- Pulse operations
- SMPS and thyristor circuits
- Storage, filter, timing, sample and hold circuits

QUICK REFERENCE DATA	
Capacitance range	4700 pF to 10 μF
Capacitance tolerances	± 20 % (M), ± 10 % (K), ± 5 % (J)
Climatic testing class according to IEC 60068	55/100/56
Operating temperature range	-55 °C to +100 °C
Dielectric	Polypropylene film
Electrodes	Metallized
Construction	Extended metallized film (refer to general information following the link in note below table)
Coating	Flame retardant plastic case, epoxy resin sealed UL-class 94 V-0
Leads	Tinned wire
Rated voltages (U <sub>R</sub> )	100 V <sub>DC</sub> , 160 V <sub>DC</sub> , 250 V <sub>DC</sub> , 400 V <sub>DC</sub> , 630 V <sub>DC</sub>
Insulation resistance	Measured at 100 V <sub>DC</sub> after one minute <b>For C ≤ 0.33 μF:</b> 25 000 MΩ (U <sub>R</sub> 100 V <sub>DC</sub> )
Permissible AC voltages (RMS) up to 60 Hz	63 V <sub>AC</sub> , 100 V <sub>AC</sub> , 160 V <sub>AC</sub> , 220 V <sub>AC</sub> , 250 V <sub>AC</sub>
Test voltage (electrode/electrode)	1.6 x U <sub>R</sub> for 2 s
Time constant	Measured at 100 V <sub>DC</sub> after one minute <b>For C &gt; 0.33 μF:</b> 30 000 s minimum value
Temperature coefficient	-250 x 10 <sup>-6</sup> /°C (typical value)
Capacitance drift	Up to +40 °C, < 0.5 % for a period of two years
Dielectric absorption	0.05 % (typical value) according to IEC 60068-2-21
Derating for DC and AC category voltage U <sub>C</sub>	At +85 °C: $U_C = 1.0 U_R$ At +100 °C: $U_C = 0.7 U_R$
Self inductance	~ 6 nH measured with 2 mm long leads
Pull test on leads	≥ 30 N in direction of leads according to IEC 60068-2-21

#### Note

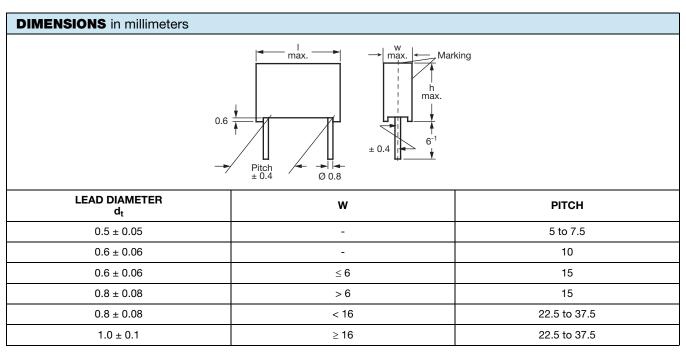
• For further details, please refer to the general information available at www.vishay.com/doc?26033





www.vishay.com

# Vishay Roederstein



MAXIMUM PULSE RISE TIME								
РСМ	MAXIMUM PULSE RISE TIME dV/dt [V/μs]							
(mm)	100 V <sub>DC</sub>	160 V <sub>DC</sub>	250 V <sub>DC</sub>	400 V <sub>DC</sub>	630 V <sub>DC</sub>			
5	390	-	-	-	-			
7.5	-	240	300	-	-			
10	-	175	220	380	510			
15	-	100	125	200	280			
22.5	-	60	75	120	160			
27.5	-	45	60	95	120			
37.5	-	30	40	65	85			

#### Note

• If the maximum pulse voltage is less than the rated voltage higher dV/dt values can be permitted.

DISSIPATION FACTOR tan $\delta$						
MEASURED AT	C ≤ 0.1 μF	0.1 μF < C ≤ 1.0 μF	C > 1.0 μF			
1 kHz	≤ 10 x 10 <sup>-4</sup>	≤ 10 x 10 <sup>-4</sup>	≤ 40 x 10 <sup>-4</sup>			
10 kHz	≤ 10 x 10 <sup>-4</sup>	≤ 10 x 10 <sup>-4</sup>	-			
100 kHz	≤ 10 x 10 <sup>-4</sup>	-	-			
	Maximum values					



### **MKP1840**

www.vishay.com

# Vishay Roederstein

	040	CARACITANCE	VOLTA 05		DIMENSIONS	2014
U <sub>RDC</sub> (V)	CAP. (µF)	CAPACITANCE CODE	VOLTAGE CODE	V <sub>AC</sub>	w x h x l (mm)	PCM (mm)
	0.0047	-247			3.5 x 8.0 x 7.2	5.0
	0.0068	-268			3.5 x 8.0 x 7.2	5.0
	0.010	-310			3.5 x 8.0 x 7.2	5.0
	0.015	-315			3.5 x 8.0 x 7.2	5.0
100	0.022	-322	01	63	3.5 x 8.0 x 7.2	5.0
	0.033	-333			3.5 x 8.0 x 7.2	5.0
	0.047	-347			4.5 x 9.0 x 7.2	5.0
	0.068	-368			4.5 x 9.0 x 7.2	5.0
	0.100	-410			6.0 x 11.0 x 7.2	5.0
	0.033	-333			3.0 x 8.0 x 10.0	7.5
	0.047	-347			3.0 x 8.0 x 10.0	7.5
	0.068	-368			4.0 x 10.0 x 12.5	10.0
	0.10	-410			4.0 x 10.0 x 12.5	10.0
	0.15	-415			5.0 x 11.0 x 12.5	10.0
	0.22	-422			5.0 x 11.0 x 17.5	15.0
	0.33	-433			6.0 x 12.0 x 17.5	15.0
160	0.47	-447	16	100	7.0 x 13.5 x 17.5	15.0
100	0.68	-468	10	100	8.5 x 15.0 x 17.5	15.0
	1.0	-510			7.0 x 16.5 x 26.0	22.5
	1.5	-515			8.5 x 18.0 x 26.0	22.5
	2.2	-522			9.0 x 19.0 x 31.5	27.5
	3.3	-533			11.0 x 21.0 x 31.0	27.5
	4.7	-547			12.5 x 22.5 x 41.5	37.5
	6.8	-568			14.5 x 24.5 x 41.5	37.5
	10.0	-610			16.0 x 28.5 x 41.5	37.5
	0.010	-310			3.0 x 8.0 x 10.0	7.5
	0.015	-315			3.0 x 8.0 x 10.0	7.5
	0.022	-322			3.0 x 8.0 x 10.0	7.5
	0.033	-333			4.0 x 10.0 x 12.5	10.0
	0.047	-347			4.0 x 10.0 x 12.5	10.0
	0.068	-368			4.0 x 10.0 x 12.5	10.0
	0.10	-410			4.0 x 10.0 x 12.5	10.0
	0.15	-415			5.0 x 11.0 x 17.5	15.0
	0.22	-422			5.0 x 11.0 x 17.5	15.0
250	0.33	-433	25	160	6.0 x 12.0 x 17.5	15.0
	0.47	-447			7.0 x 13.5 x 17.5	15.0
	0.68	-468			6.0 x 15.5 x 26.0	22.5
	1.0	-510			7.0 x 16.5 x 26.0	22.5
	1.5	-515			9.0 x 19.0 x 31.5	27.5
	2.2	-522			11.0 x 21.0 x 31.0	27.5
	3.3	-533			13.0 x 23.0 x 31.0	27.5
	4.7	-547			12.5 x 22.5 x 41.5	37.5
	6.8	-568			14.5 x 24.5 x 41.5	37.5
	10.0	-610			16.0 x 28.5 x 41.5	37.5





www.vishay.com

# Vishay Roederstein

ELECTRICAL DATA								
U <sub>RDC</sub> (V)	CAP. (μF)	CAPACITANCE CODE	VOLTAGE CODE	V <sub>AC</sub>	DIMENSIONS w x h x l (mm)	PCM (mm)		
	0.010	-310			4.0 x 10.0 x 12.5	10.0		
	0.015	-315			4.0 x 10.0 x 12.5	10.0		
	0.022	-322			4.0 x 10.0 x 12.5	10.0		
	0.033	-333			4.0 x 10.0 x 12.5	10.0		
	0.047	-347			5.0 x 11.0 x 17.5	15.0		
	0.068	-368			5.0 x 11.0 x 17.5	15.0		
	0.10	-410			5.0 x 11.0 x 17.5	15.0		
	0.15	-415	]		6.0 x 12.0 x 17.5	15.0		
400	0.22	-422	40	220	7.0 x 13.5 x 17.5	15.0		
	0.33	-433			6.0 x 15.5 x 26.0	22.5		
	0.47	-447			7.0 x 16.5 x 26.0	22.5		
	86.0	-468			9.0 x 19.0 x 31.5	27.5		
	1.0	-510			11.0 x 21.0 x 31.0	27.5		
	1.5	-515			13.0 x 23.0 x 31.0	27.5		
	2.2	-522			12.5 x 22.5 x 41.5	37.5		
	3.3	-533			14.5 x 24.5 x 41.5	37.5		
	4.7	-547			18.0 x 32.5 x 41.5	37.5		
	0.010	-310			4.0 x 10.0 x 12.5	10.0		
	0.015	-315			4.0 x 10.0 x 12.5	10.0		
	0.022	-322			4.0 x 10.0 x 12.5	10.0		
	0.033	-333			5.0 x 11.0 x 17.5	15.0		
	0.047	-347			5.0 x 11.0 x 17.5	15.0		
	0.068	-368			5.0 x 11.0 x 17.5	15.0		
	0.10	-410	63		6.0 x 12.0 x 17.5	15.0		
630	0.15	-415		250 <sup>(1)</sup>	6.0 x 15.5 x 26.0	22.5		
	0.22	-422			7.0 x 16.5 x 26.0	22.5		
	0.33	-433			8.5 x 18.0 x 26.0	22.5		
	0.47	-447			9.0 x 19.0 x 31.5	27.5		
	0.68	-468			11.0 x 21.0 x 31.0	27.5		
	1.0	-510			13.0 x 23.0 x 31.0	27.5		
	1.5	-515			14.5 x 24.5 x 41.5	37.5		
	2.2	-522			16.0 x 28.5 x 43.0	37.5		

#### Notes

Please refer to X-capacitors in our catalog "RFI Suppression Components".

RECOMMENDED PACKAGING								
LETTER CODE	TYPE OF PACKAGING	HEIGHT (H) (mm)	REEL DIAMETER (mm)	ORDERING CODE EXAMPLES	PCM 7.5 TO 10	PCM 15	PCM 22.5 TO 27.5	PCM 37.5
D	Ammo	16.5	S <sup>(1)</sup>	MKP1840310405D	х	х	=	=
G	Ammo	18.5	S <sup>(1)</sup>	MKP1840310405G	х	х	=	=
F	Reel	16.5	350	MKP1840310405F	х	х	-	-
W	Reel	18.5	350	MKP1840310405W	х	х	-	-
V	Reel	18.5	500	MKP1840522255V	-	х	х	=
G	Ammo	18.5	L (2)	MKP1840522255G	-	-	х	-
-	Bulk	-	-	MKP1840547255	х	х	х	х

#### Notes

Further C-values upon request.

<sup>(1)</sup> Not suitable for mains applications.

<sup>(1)</sup> S = box size 55 mm x 210 mm x 340 mm (w x h x l)

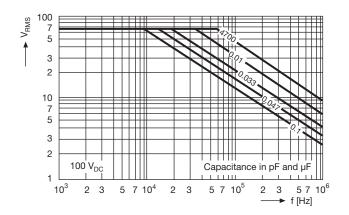
 $<sup>^{(2)}</sup>$  L = box size 60 mm x 360 mm x 510 mm (w x h x l)

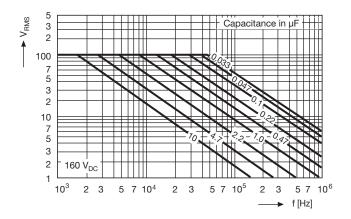


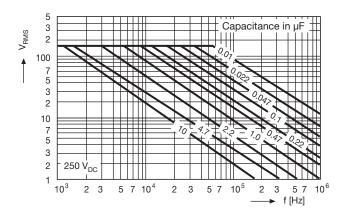
www.vishay.com

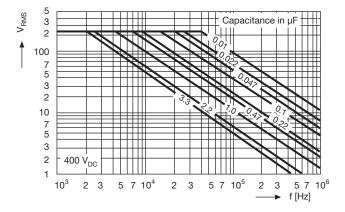
### Vishay Roederstein

### PERMISSIBLE AC VOLTAGE VS. FREQUENCY

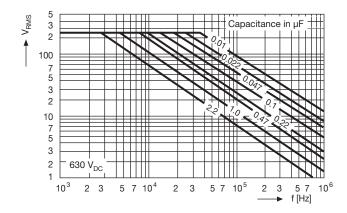


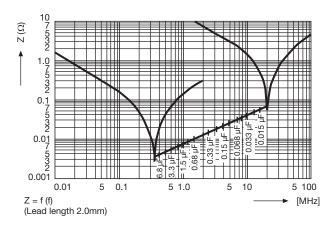






### **IMPEDANCE VS. FREQUENCY**







### **Legal Disclaimer Notice**

Vishay

### **Disclaimer**

ALL PRODUCT, PRODUCT SPECIFICATIONS AND DATA ARE SUBJECT TO CHANGE WITHOUT NOTICE TO IMPROVE RELIABILITY, FUNCTION OR DESIGN OR OTHERWISE.

Vishay Intertechnology, Inc., its affiliates, agents, and employees, and all persons acting on its or their behalf (collectively, "Vishay"), disclaim any and all liability for any errors, inaccuracies or incompleteness contained in any datasheet or in any other disclosure relating to any product.

Vishay makes no warranty, representation or guarantee regarding the suitability of the products for any particular purpose or the continuing production of any product. To the maximum extent permitted by applicable law, Vishay disclaims (i) any and all liability arising out of the application or use of any product, (ii) any and all liability, including without limitation special, consequential or incidental damages, and (iii) any and all implied warranties, including warranties of fitness for particular purpose, non-infringement and merchantability.

Statements regarding the suitability of products for certain types of applications are based on Vishay's knowledge of typical requirements that are often placed on Vishay products in generic applications. Such statements are not binding statements about the suitability of products for a particular application. It is the customer's responsibility to validate that a particular product with the properties described in the product specification is suitable for use in a particular application. Parameters provided in datasheets and / or specifications may vary in different applications and performance may vary over time. All operating parameters, including typical parameters, must be validated for each customer application by the customer's technical experts. Product specifications do not expand or otherwise modify Vishay's terms and conditions of purchase, including but not limited to the warranty expressed therein.

Except as expressly indicated in writing, Vishay products are not designed for use in medical, life-saving, or life-sustaining applications or for any other application in which the failure of the Vishay product could result in personal injury or death. Customers using or selling Vishay products not expressly indicated for use in such applications do so at their own risk. Please contact authorized Vishay personnel to obtain written terms and conditions regarding products designed for such applications.

No license, express or implied, by estoppel or otherwise, to any intellectual property rights is granted by this document or by any conduct of Vishay. Product names and markings noted herein may be trademarks of their respective owners.

### **X-ON Electronics**

Largest Supplier of Electrical and Electronic Components

Click to view similar products for Film Capacitors category:

Click to view products by Vishay manufacturer:

Other Similar products are found below:

F339X134748MIP2T0 F450KG153J250ALH0J 750-1018 FKP1-1500160010P15 FKP1R031007D00JYSD FKP1R031507E00JYSD FKP1R031507E00JYSD FKP1U024707E00KYSD 82DC4100CK60J 82EC1100DQ50K PFR5101J100J11L16.5TA18 PME261JB5220KR19T0 A451GK223M040A A561ED221M450A QXJ2E474KTPT QXL2B333KTPT R49AN347000A1K EEC2G505HQA406 B25668A6676A375 B25673A4282E140 BFC233868148 BFC2370GC222 C3B2AD44400B20K C4ASWBU3220A3EK CB027C0473J-- CB17710184J-- CB182K0184J-- 23PW210 950CQW5H-F SBDC3470AA10J SCD105K122A3-22 2N3155 A571EH331M450A FKP1-2202KV5P15 FKS3-680040010P10 QXL2E473KTPT 445450-1 B25669A3996J375 46KI322000M1M 46KR415050M1K 4BSNBX4100ZBFJ MKP383510063JKP2T0 MKPY2-.02230020P15 MKT 1813-368-015 4055292001 46KN410000N1K EEC2E106HQA405 EEC2G205HQA402 EEC2G805HQA415 P409CP224M250AH470 82EC2150DQ50K