

www.vishay.com

Vishay Dale

NTC Thermistors, SMD 0402, 0603, 0805, 1206 Chip







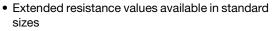


ADDITIONAL RESOURCES



| QUICK REFERENCE DATA | | | | | | |
|--|--|------|--|--|--|--|
| PARAMETER | VALUE | UNIT | | | | |
| Resistance value at 25 °C | 4.7K to 350K | Ω | | | | |
| Tolerance on R ₂₅ -value | \pm 1, \pm 2, \pm 3, \pm 5, \pm 10 | % | | | | |
| B _{25/75} -value | 3477 to 4064 | K | | | | |
| B _{25/85} -value | 3486 to 4073 | K | | | | |
| Tolerance on B _{25/85} -value, B _{25/75} -value | ± 3 | % | | | | |
| Operating temperature range at zero power (intermittent) | -40 to +125 (150) | °C | | | | |

FEATURES





 Wraparound Ni barrier terminations with 100 % Sn

ROHS COMPLIANT HALOGEN FREE

- NTHS1206 curve 1 is AEC-Q200 qualified
- · High-density monolithic construction with glass overcoat
- Material categorization: for definitions of compliance please see <u>www.vishav.com/doc?99912</u>

APPLICATIONS

Temperature sensing, protection and compensation in industrial, telecom and consumer applications. Examples are:

- Battery chargers
- Power suppliers
- Office equipment
- LCD compensation
- In-car entertainment

DESIGN-IN SUPPORT

For complete curve computation please visit the "My Vishay NTC curve" at: www.vishay.com/thermistors/ntc-curve-list/ or send your part number to thermistor1@vishay.com to obtain a calculation spreadsheet.

| NTHS PRODUCT DATA AND R_{25} RESISTANCE RANGE AVAILABILITY | | | | | | | | |
|--|---------------------------|---------------------------|--------------|--------------------------|------------------|------------------|---------------------------------|--|
| CURVE | B _{25/75} (K) | B _{25/85} (K) | TCR (%/K) | NTHS0402 (kΩ) | NTHS0603 (kΩ) | NTHS0805 (kΩ) | NTHS1206 ⁽²⁾ (kΩ) | R ₂₅ ± TOL. AVAILABILITY |
| 2 | 3477 | 3486 | -3.84 | 10 to 12 | 6.8 to 12 | 4.7 to 10 | 6 to 10 | 3, 5, 10 |
| 11 | 3691 | 3715 | -4.13 | 30 to 34 | 22 to 32 | 15 to 30 | 20 to 33 | 3, 5, 10 |
| 1 | 3964 | 3974 | -4.39 | 68 to 100 ⁽¹⁾ | 50 to 100 | 33 to 78 | 38 to 100 ⁽²⁾ | 1, 2, 3, 5, 10 |
| 5 | 3964 | 3974 | -4.39 | 47 to 50 | 40 to 50 | 25 to 47 | 30 to 44 | 3, 5, 10 |
| 17 | 4064 | 4073 | -4.50 | 250 | 150 to 220 | 100 to 200 | 100 to 220 | 3, 5, 10 |
| Maximum dissipation at 25 °C in mW | | | 80 | 125 | 210 | 280 | | |
| Dissipation factor in mW/K | | | 2.0 | 3.0 | 3.5 | 4.0 | | |
| Thermal time constant in s | | | 5 | 8 | 10 | 13 | | |

Notes

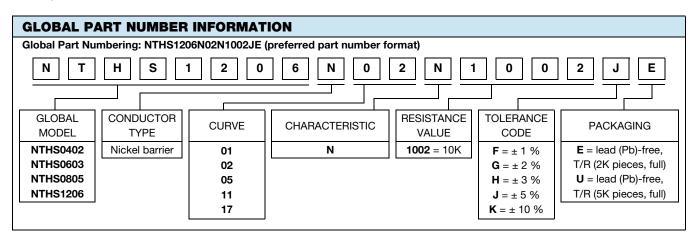
- $^{(1)}$ Only R_{25} tolerance values \pm 3 %, \pm 5 %, and \pm 10 % are available for NTHS0402N01N types
- (2) NTHS1206 curve 1 parts are AEC-Q200 qualified

| STANDARD RESISTANCE VALUES at 25 °C in Ω | | | | | | | | | |
|---|------|-----|-----|-----|-----|------|------|------|------|
| 4.7K | 6.8K | 12K | 20K | 30K | 47K | 68K | 150K | 220K | 330K |
| 5.0K | 10K | 15K | 22K | 33K | 50K | 100K | 200K | 250K | |

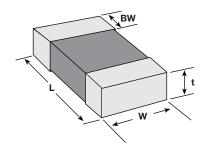
Note

• Most popular and available values





DIMENSIONS in inches (millimeters)



| PART NUMBER | L | w | BW | t _{max.} |
|-------------|---------------|---------------|-------------------|-------------------|
| NTHS0402 | 0.040 ± 0.004 | 0.022 ± 0.006 | 0.010 ± 0.004 | 0.028 |
| | (1.02 ± 0.10) | (0.56 ± 0.15) | (0.25 ± 0.10) | (0.71) |
| NTHS0603 | 0.063 ± 0.008 | 0.031 ± 0.008 | 0.010 ± 0.006 | 0.039 |
| | (1.60 ± 0.20) | (0.80 ± 0.20) | (0.25 ± 0.15) | (1.00) |
| NTHS0805 | 0.079 ± 0.008 | 0.049 ± 0.008 | 0.012 ± 0.006 | 0.057 |
| | (2.01 ± 0.20) | (1.25 ± 0.20) | (0.30 ± 0.15) | (1.45) |
| NTHS1206 | 0.126 ± 0.008 | 0.063 ± 0.008 | 0.018 ± 0.008 | 0.071 |
| | (3.20 ± 0.20) | (1.60 ± 0.20) | (0.46 ± 0.20) | (1.80) |

Note

• Thickness of the part is depending on the resistance value and curve



Legal Disclaimer Notice

Vishay

Disclaimer

ALL PRODUCT, PRODUCT SPECIFICATIONS AND DATA ARE SUBJECT TO CHANGE WITHOUT NOTICE TO IMPROVE RELIABILITY, FUNCTION OR DESIGN OR OTHERWISE.

Vishay Intertechnology, Inc., its affiliates, agents, and employees, and all persons acting on its or their behalf (collectively, "Vishay"), disclaim any and all liability for any errors, inaccuracies or incompleteness contained in any datasheet or in any other disclosure relating to any product.

Vishay makes no warranty, representation or guarantee regarding the suitability of the products for any particular purpose or the continuing production of any product. To the maximum extent permitted by applicable law, Vishay disclaims (i) any and all liability arising out of the application or use of any product, (ii) any and all liability, including without limitation special, consequential or incidental damages, and (iii) any and all implied warranties, including warranties of fitness for particular purpose, non-infringement and merchantability.

Statements regarding the suitability of products for certain types of applications are based on Vishay's knowledge of typical requirements that are often placed on Vishay products in generic applications. Such statements are not binding statements about the suitability of products for a particular application. It is the customer's responsibility to validate that a particular product with the properties described in the product specification is suitable for use in a particular application. Parameters provided in datasheets and / or specifications may vary in different applications and performance may vary over time. All operating parameters, including typical parameters, must be validated for each customer application by the customer's technical experts. Product specifications do not expand or otherwise modify Vishay's terms and conditions of purchase, including but not limited to the warranty expressed therein.

Except as expressly indicated in writing, Vishay products are not designed for use in medical, life-saving, or life-sustaining applications or for any other application in which the failure of the Vishay product could result in personal injury or death. Customers using or selling Vishay products not expressly indicated for use in such applications do so at their own risk. Please contact authorized Vishay personnel to obtain written terms and conditions regarding products designed for such applications.

No license, express or implied, by estoppel or otherwise, to any intellectual property rights is granted by this document or by any conduct of Vishay. Product names and markings noted herein may be trademarks of their respective owners.

X-ON Electronics

Largest Supplier of Electrical and Electronic Components

Click to view similar products for NTC Thermistors category:

Click to view products by Vishay manufacturer:

Other Similar products are found below:

GA10K4D25 GAG22K7MCD419 118-253FAJ-P01 121-202EAC-P01 123-802EAJ-P01 128-105NDP-Q02 129-202VME-S01 135-103LZF-J02 135-503LAD-J01 B57620C472K962 B57620C5103K062 199-303KAF-A02 GA100K6MBD1 B57423V2473H062 B57471V2474H062 B57620C5102J062 B57620C5223J062 111-802EAJ-901 112-103FAG-H02 111-182CAG-H01 112-103FAF-H01 112-202EAJ-B02 118-202CAJ-P01 NTC0805J100K B57442V5103J62 B57401V2103H62 NTC0805J3K3 PTCTL8NR100HBE 194303KEVA01 NTCACAPE3C90193 GAG10K3976B1 B57620C0103K062 B57250V2104F360 GAG10K3976A1 NXRT15WB473FA1B040 50070974-003-01 B57250V2473F560 189-602LDR-A01 135-105QAF-J02 B57421V2153J062 B57230V2103H260 B57471V2684H062 B57471V2333H062 126-153YJC-B01 NTCALUG01A103G NTCS0603E3333FHT GA10K4D67 118-802EAJ-P01 121-103FAC-Q02 GA10K3CG582