COMPLIANT



3/8" Square Panel Potentiometer Miniature - Cermet - Fully Sealed

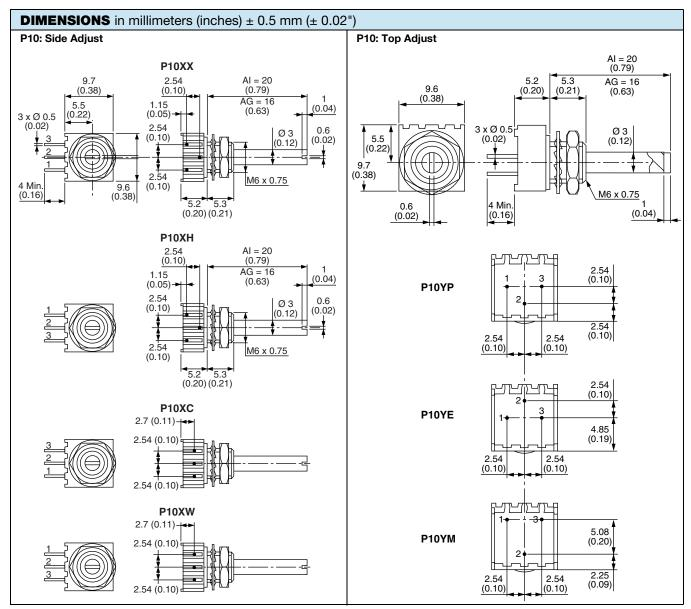


P10 panel potentiometer combines the very good setting stability offered by Vishay Sfernice trimmers (due to their proprietary multifinger wiper), with a mechanical life of 10 000 cycles.

It is an ideal choice to set and control parameters such as temperature, time, volume levels, etc.

FEATURES

- Industrial grade
- 0.5 W at 70 °C
- Cermet element
- Miniature compact
- · Plastic housing and shaft
- Fully sealed
- 7 standard pin styles
- Test according to CECC 41000 or IEC 60393-1
- 10 000 cycles rotational life
- Material categorization: For definitions of compliance please see <u>www.vishay.com/doc?99912</u>



Revision: 24-Sep-15 1 Document Number: 51030



ELECTRICAL SPECIFICATIONS						
Resistive element				ermet		
Electrical travel			250	° ± 15°		
Standard resistance values				to 2 MΩ		
Tolerance	10 % - 5 % on request					
Taper	Linear A (8) 100 (100					
Power rating	0.5 W at 70 °C					
Circuit diagram	$ \begin{array}{c} a \\ \bigcirc \\ (1) \\ b \\ \bigcirc \\ \end{array} $ $ \begin{array}{c} c \\ (3) \\ (3) $					
	Ī	Standard	Max. Power	Max. Working	Max. Cur.	
		W	W	V	mA	
		100	0.5	7	70	
		200	0.5	10	50	
		500	0.5	15.8	32	
		1K	0.5	22.4	22	
		2K	0.5	31.8	16	
Standard registence element det-		5K	0.5	50.0	10	
Standard resistance element data		10K	0.5	70.7	7	
		20K	0.5	100	5	
		50K	0.5	158	3.2	
		100K	0.5	224	2.2	
		200K	0.28	250	1.3	
		500K	0.13	250	0.5	
		1M	0.06	250	0.25	
		2M	0.028	250	0.13	
Temperature coefficient (typical)			+ 150	nnm/°C		
Contact resistance variation (typical)	± 150 ppm/°C 1 % Rn or 2 Ω					
End resistance (Typical)	1 % An or 2 Ω 1 Ω					
Dielectric strength (RMS)	1000 V					
Insulation resistance (300 V _{DC})						
insulation resistance (500 V _{DC})	$10^6\mathrm{M}\Omega$					



Vishay Sfernice

MECHANICAL SPECIFICATIONS				
Mechanical travel	290° ± 5			
Operating torque (typical)	2 Ncm max.	2.83 ozinch max.		
End stop torque	7 Ncm max.	9.9 ozinch max.		
Tightening torque of mounting nut	25 Ncm max.	2.2 lb-inch max.		
Unit weight	1 g	3.5 10 ⁻² oz.		
Terminals	e3: Pure Sn			
Shafts	Standard shaft 20 mm length (R or Al code) and 16 mm length (D or AG code) is measured from the mounting face to the free end of the shaft. Vishay guarantee is lost if the customer modifies the shaft himself.			
Hardware	Nuts and washer are supplied seperately (not mounted on the potentiometer) in a small bag placed in the packaging.			

ENVIRONMENTAL SPECIFICATIONS			
Temperature range	-55 °C to +125 °C		
Climatic category	55/100/56		
Sealing	Fully sealed - Container IP67		

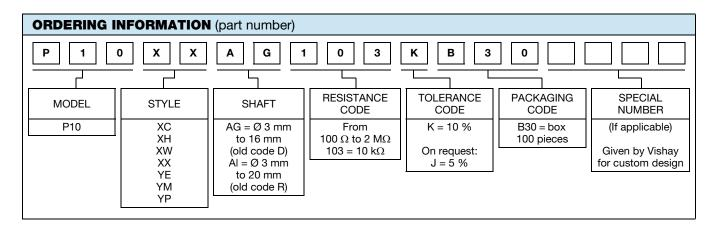
MARKING	
Vishay trademark Model Ohmic value code Tolerance code Manufacturing date code Marking of terminals 3	The ohmic value is indicated by a 3 figures code: The first two digits are significant figures, the third digit is the multiplier: Example: $101 = 100 \ \Omega$ $102 = 1000 \ \Omega$ $503 = 50 \ 000 \ \Omega$ The manufacturing date is indicated by a figures code. The first two digits are the year, the last two digits are the week.

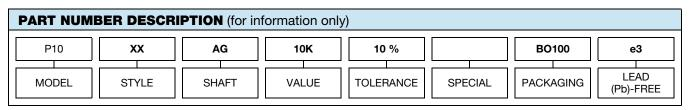
PERFORMANCES					
TESTS	CONDITIONS	TYPICAL VALUES AND DRIFTS			
12313		$\Delta R_{T}/R_{T}$ (%)	$\Delta R_{1-2}/R_{1-2}$ (%)	OTHER	
Electrical endurance	1000 h at rated power 90'/30' - ambient temp. 70 °C	± 1 %	± 2 %	Contact resistance variation: 1 %	
Climatic sequence	Phase A dry heat 100 °C Phase B damp heat Phase C cold -55 °C Phase D damp heat 5 cycles	± 1 %	± 2 %	-	
Damp heat, steady state	56 days 40 °C 93 % HR	± 1 %	± 2 %	Dielectric strength: 1000 V_{RMS} Insulation resistance: $> 10^4 \ M\Omega$	
Change of temperature	5 cycles -55 °C at 100 °C	± 1 %	-	$\Delta V_{1-2}/V_{1-3} \le \pm 2 \%$	
Mechanical endurance	10 000 cycles	± 3 %	-	Contact resistance variation: \leq 2 % R _n	
Shock	50 g's at 11 ms 3 successive shocks in 3 directions	± 0.5 %	± 1 %	-	
Vibration	10 Hz to 55 Hz 0.75 mm or 10 <i>g</i> 's during 6 h	± 0.5 %	-	$\Delta V_{1-2}/V_{1-3} \le \pm 1 \%$	

Note

• Nothing stated herein shall be construed as a guarantee of quality or durability.

Vishay Sfernice





RELATED DOCUMENTS	
APPLICATION NOTES	
Potentiometers and Trimmers	www.vishay.com/doc?51001
Guidelines for Vishay Sfernice Resistive and Inductive Components	www.vishay.com/doc?52029



Legal Disclaimer Notice

Vishay

Disclaimer

ALL PRODUCT, PRODUCT SPECIFICATIONS AND DATA ARE SUBJECT TO CHANGE WITHOUT NOTICE TO IMPROVE RELIABILITY, FUNCTION OR DESIGN OR OTHERWISE.

Vishay Intertechnology, Inc., its affiliates, agents, and employees, and all persons acting on its or their behalf (collectively, "Vishay"), disclaim any and all liability for any errors, inaccuracies or incompleteness contained in any datasheet or in any other disclosure relating to any product.

Vishay makes no warranty, representation or guarantee regarding the suitability of the products for any particular purpose or the continuing production of any product. To the maximum extent permitted by applicable law, Vishay disclaims (i) any and all liability arising out of the application or use of any product, (ii) any and all liability, including without limitation special, consequential or incidental damages, and (iii) any and all implied warranties, including warranties of fitness for particular purpose, non-infringement and merchantability.

Statements regarding the suitability of products for certain types of applications are based on Vishay's knowledge of typical requirements that are often placed on Vishay products in generic applications. Such statements are not binding statements about the suitability of products for a particular application. It is the customer's responsibility to validate that a particular product with the properties described in the product specification is suitable for use in a particular application. Parameters provided in datasheets and/or specifications may vary in different applications and performance may vary over time. All operating parameters, including typical parameters, must be validated for each customer application by the customer's technical experts. Product specifications do not expand or otherwise modify Vishay's terms and conditions of purchase, including but not limited to the warranty expressed therein.

Except as expressly indicated in writing, Vishay products are not designed for use in medical, life-saving, or life-sustaining applications or for any other application in which the failure of the Vishay product could result in personal injury or death. Customers using or selling Vishay products not expressly indicated for use in such applications do so at their own risk. Please contact authorized Vishay personnel to obtain written terms and conditions regarding products designed for such applications.

No license, express or implied, by estoppel or otherwise, to any intellectual property rights is granted by this document or by any conduct of Vishay. Product names and markings noted herein may be trademarks of their respective owners.

Material Category Policy

Vishay Intertechnology, Inc. hereby certifies that all its products that are identified as RoHS-Compliant fulfill the definitions and restrictions defined under Directive 2011/65/EU of The European Parliament and of the Council of June 8, 2011 on the restriction of the use of certain hazardous substances in electrical and electronic equipment (EEE) - recast, unless otherwise specified as non-compliant.

Please note that some Vishay documentation may still make reference to RoHS Directive 2002/95/EC. We confirm that all the products identified as being compliant to Directive 2002/95/EC conform to Directive 2011/65/EU.

Vishay Intertechnology, Inc. hereby certifies that all its products that are identified as Halogen-Free follow Halogen-Free requirements as per JEDEC JS709A standards. Please note that some Vishay documentation may still make reference to the IEC 61249-2-21 definition. We confirm that all the products identified as being compliant to IEC 61249-2-21 conform to JEDEC JS709A standards.

Revision: 02-Oct-12 Document Number: 91000

X-ON Electronics

Largest Supplier of Electrical and Electronic Components

Click to view similar products for Potentiometers category:

Click to view products by Vishay manufacturer:

Other Similar products are found below:

590SX1N32F103SS 006-0-1 591SXJ48S252SC 591SXP56S252SC 591SXP56S503SC D31409 70B1G048K502X-A 70B1M032S502W
70B1N056S202W 70B8N056F502W 70J8N048S104U 70L1N040P103W 70L1N048P103X 70L1N048S103W 81R1A-R22-A20L 85A2A-B28-B27/R51 GS1G044P103UA GS1T032S103UA A47-200K A4720K RA20LASD251A 132-0-0-502 132-2-0-202 132-0-0-102 132-0-0-103 132B00301 RK14K1220-F25-C0-A103 RK14K1220F25C0C104 RK14K1220-F25-C1-B103 14910AABHSX10102KA
14910F0GJSX10105KA 14910FAGJSX10102KA 14910FBGLFY00103KA 14910AABHSX10502KA 14910FAGJSX10104KA ASM6674E
152-01031 P140KH1-F15AR50K P170SPD-FC15BR10K P231-EC20BR5K P270-109A J97589 P9A2R000FISX1103MA
248BBHS0XB25104MA 248BBHS0XB25503MA RV170F-10-15R1-B500K-0021 RV24AF-10-15R1-B500-3 A43-750 A47-15K A4750K