
Vishay Dale Thin Film

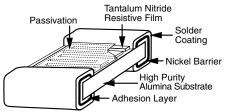
Precision Automotive Thin Film Chip Resistors, AEC-Q200 Qualified, 2 kV ESD Rating



www.vishay.com

These chip resistors are available in wraparound terminations styles in 8 case sizes. They incorporate self passivated enhanced tantalum nitride resistor film to give superior performance on moisture resistance, electrostatic discharge, voltage coefficient, power handling and resistance stability. The terminations consist of an adhesion layer, a leach resistant nickel barrier, and solder coating (lead (Pb)-free). This product will out-perform all requirements of AEC-Q200.

CONSTRUCTION



FEATURES

- Resistance range: 2.5 Ω to 3 M Ω
- AEC-Q200 qualified
- AEC-Q200 ESD rated class 1C (2 kV)
- Laser trimmed to any value
- Moisture resistant to MIL-STD-202, method 202
- Tantalum nitride resistor film on high purity alumina substrate
- 100 % visual inspected per MIL-PRF-55342
- Laser-trimmed tolerances to ± 0.1 %
- Load life stability < 0.05 % at 1000 h at 70 °C
- Very low noise and voltage coefficient (< -30 dB, < 0.1 ppm/V)
- Sulfur resistant (per ASTM B809-95 humid vapor test)
- Material categorization: for definitions of compliance please see <u>www.vishay.com/doc?99912</u>

TYPICAL PERFORMANCE

	ABSOLUTE	
TCR	25	
TOL.	0.1	

TEST	SPECIFICATIONS	CONDITIONS	
Material	Tantalum nitride		
Resistance Range	2.5 Ω to 3 MΩ	-	
TCR: Absolute	± 25 ppm/°C to ± 100 ppm/°C	-55 °C to +125 °C	
Tolerance: Absolute	± 0.1 % to ± 1.0 %	+25 °C	
Stability: Absolute	± 0.05 %	2000 h at 70 °C rated power	
Stability: Ratio	Not applicable	-	
Voltage Coefficient	Less than 0.1 ppm/V	-	
Working Voltage	75 V to 200 V	-	
Operating Temperature Range	-55 °C to +155 °C	-	
Storage Temperature Range	-55 °C to +155 °C	-	
Noise	< -30 dB	-	
Shelf Life Stability: Absolute	100 ppm	1 year at 25 °C	

COMPONENT RATINGS				
CASE SIZE	POWER RATING (mW)	WORKING VOLTAGE (V)	RESISTANCE RANGE (Ω)	
0402	50	75	20 to 51K	
0603	150	75	2.5 to 130K	
0805	200	100	10 to 301K	
1206	400	200	10 to 1M	
1505	400	150	10 to 1M	
2208	750	150	10 to 1.75M	
2010	800	200	10 to 2M	
2512	1000	200	10 to 3M	

Revision: 27-Nov-2019

1 For technical questions, contact: <u>thinfilm@vishay.com</u> Document Number: 60024



RoHS COMPLIANT HALOGEN FREE GREEN (5-2008)

PAT



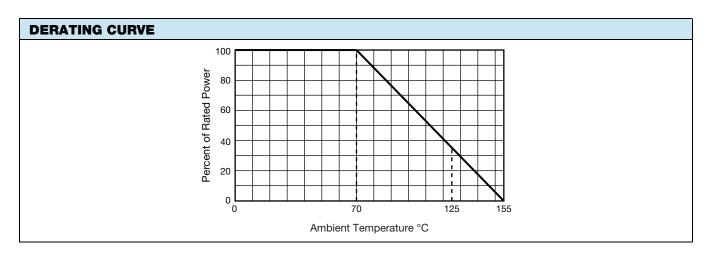
www.vishay.com

PAT

DIMENSIONS in inches

CASE SIZE	L	W	Т	D	E
0402	0.041 ± 0.003	0.022 ± 0.003	0.015 ± 0.003	0.010 ± 0.005	0.010 ± 0.005
0603	0.064 ± 0.006	0.032 ± 0.005	0.015 ± 0.003	0.012 ± 0.005	0.015 ± 0.005
0805	0.080 ± 0.006	0.050 ± 0.005	0.015 ± 0.003	0.015 ± 0.005	0.015 ± 0.005
1206	0.126 ± 0.008	0.063 ± 0.005	0.015 ± 0.003	0.020 + 0.005 / - 0.010	0.020 + 0.005 / - 0.010
1505	0.155 ± 0.007	0.050 ± 0.005	0.015 ± 0.003	0.015 ± 0.005	0.015 ± 0.005
2010	0.209 ± 0.009	0.098 ± 0.005	0.015 ± 0.003	0.020 ± 0.005	0.020 ± 0.005
2208	0.230 ± 0.007	0.075 ± 0.005	0.015 ± 0.003	0.020 ± 0.005	0.020 ± 0.005
2512	0.259 ± 0.009	0.124 ± 0.005	0.015 ± 0.003	0.020 ± 0.005	0.020 ± 0.005

ENVIRONMENTAL TESTS (Vishay Performance vs. AEC-Q200 Requirements)				
ENVIRONMENTAL TEST		CONDITIONS	LIMITS PER AEC-Q200	TYPICAL VISHAY PERFORMANCE
Resistance Temperature Chara	cteristic	-55 °C to +125 °C	± 50 ppm/°C	± 35 ppm/°C
Max. Ambient Temp. at Rated V	Vattage		+70 °C	+70 °C
Max. Ambient Temp. at Power	Derating		+150 °C	+150 °C
High Temperature Storage	ΔR	MIL-STD-202, 108, 1000 h at 125 °C	± 0.1 %	+ 0.016 %
Temperature Cycling	ΔR	JESD22, JA-104, 1000 cycles, -55 °C to +125 °C	± 0.15 %	+ 0.013 %
Moisture Resistance	ΔR	MIL-STD-202, 106	± 0.20 %	+ 0.0010 %
Biased Humidity	ΔR	MIL-STD-202, 103, 1000 h at 85 °C, 85 % RH, 10 % P	± 0.10 %	+ 0.004 %
Life	ΔR	MIL-STD-202, 108 at 125 °C, 1000 h	± 0.1 %	+ 0.0220 %
Mechanical Shock	ΔR	MIL-STD-202, method 213, condition C	± 0.1 %	+ 0.004 %
Vibration	ΔR	MIL-STD-202 method 204, 10 Hz to 2 kHz	± 0.1 %	+ 0.0030 %
Resistance to Soldering Heat	ΔR	MIL-STD-202 method 210, condition D	± 0.10 %	+ 0.0150 %
Electrostatic Discharge	ΔR	AEC-Q200-002 at 2 kV, human body	± 0.10 %	- 0.032 %
Solderability	Visual	J-STD-002, method B and B1	95 %	Acceptable
Terminal Strength	ΔR	AEC-Q200-006 at 1 kg for 60 s	± 0.10 %	+ 0.009 %
Flame Retardance	Visual	AEC-Q200-001 para 4.0		Acceptable

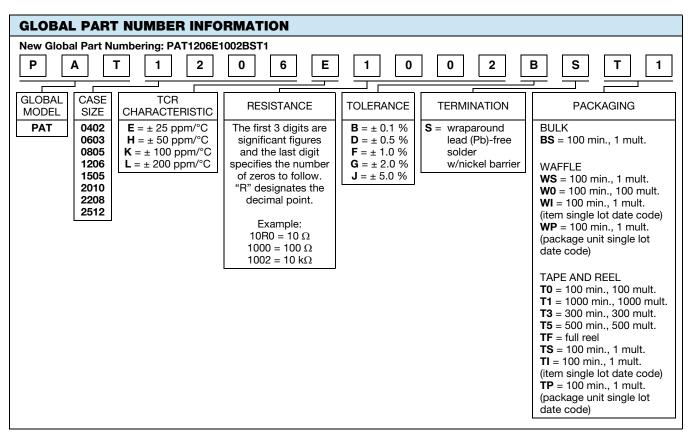


Revision: 27-Nov-2019

Document Number: 60024

For technical questions, contact: <u>thinfilm@vishay.com</u> THIS DOCUMENT IS SUBJECT TO CHANGE WITHOUT NOTICE. THE PRODUCTS DESCRIBED HEREIN AND THIS DOCUMENT ARE SUBJECT TO SPECIFIC DISCLAIMERS, SET FORTH AT <u>www.vishay.com/doc?91000</u> www.vishay.com

Vishay Dale Thin Film



Note

⁽¹⁾ Preferred packaging code

RESISTANCE	TCR (ppm/°C)	TOLERANCE (%)
10 Ω to 1 MΩ	25, 50, 100, 200	0.1, 0.5, 1, 2, 5
5 Ω to 10 Ω	100, 200	1, 2, 5
1.0 Ω to 5 Ω	200	1, 2, 5



Vishay

Disclaimer

ALL PRODUCT, PRODUCT SPECIFICATIONS AND DATA ARE SUBJECT TO CHANGE WITHOUT NOTICE TO IMPROVE RELIABILITY, FUNCTION OR DESIGN OR OTHERWISE.

Vishay Intertechnology, Inc., its affiliates, agents, and employees, and all persons acting on its or their behalf (collectively, "Vishay"), disclaim any and all liability for any errors, inaccuracies or incompleteness contained in any datasheet or in any other disclosure relating to any product.

Vishay makes no warranty, representation or guarantee regarding the suitability of the products for any particular purpose or the continuing production of any product. To the maximum extent permitted by applicable law, Vishay disclaims (i) any and all liability arising out of the application or use of any product, (ii) any and all liability, including without limitation special, consequential or incidental damages, and (iii) any and all implied warranties, including warranties of fitness for particular purpose, non-infringement and merchantability.

Statements regarding the suitability of products for certain types of applications are based on Vishay's knowledge of typical requirements that are often placed on Vishay products in generic applications. Such statements are not binding statements about the suitability of products for a particular application. It is the customer's responsibility to validate that a particular product with the properties described in the product specification is suitable for use in a particular application. Parameters provided in datasheets and / or specifications may vary in different applications and performance may vary over time. All operating parameters, including typical parameters, must be validated for each customer application by the customer's technical experts. Product specifications do not expand or otherwise modify Vishay's terms and conditions of purchase, including but not limited to the warranty expressed therein.

Except as expressly indicated in writing, Vishay products are not designed for use in medical, life-saving, or life-sustaining applications or for any other application in which the failure of the Vishay product could result in personal injury or death. Customers using or selling Vishay products not expressly indicated for use in such applications do so at their own risk. Please contact authorized Vishay personnel to obtain written terms and conditions regarding products designed for such applications.

No license, express or implied, by estoppel or otherwise, to any intellectual property rights is granted by this document or by any conduct of Vishay. Product names and markings noted herein may be trademarks of their respective owners.

X-ON Electronics

Largest Supplier of Electrical and Electronic Components

Click to view similar products for Vishay manufacturer:

Other Similar products are found below :

M39006/22-0577H M39006/22-0608H/96 Y00892K49000BR13L VS-12CWQ10FNPBF M8340109M6801GGD03 VS-MBRB1545CTPBF 1KAB100E CCF5020K0FKR36 CCF5010K0FKE36 VSMF4720-GS08 001789X 593D106X9020C2TE3 LT0050FR0500JTE3 LVR10R0200FE03 CRCW12063K01FKEA CRCW12063K30FKEAHP 009923A CRHV1206AF80M0FKET CS6600552K000B8768 M39003/01-2784 CW0106K000JE73 672D826H075EK5C CWR06JC105KC CWR06NC475JC MAL202118471E3 MAL213660221E3 MAL213666102E3 MAL215058102E3 MAL219699001E3 PTF56100K00QYEK PTN0805H1502BBTR1K RCL12252K20JNEG RCWL1210R130JNEA RE65G2211C02 RH005220R0FE02 RH005330R0FC02 RH010R0500FC02 132B20103 RH0507R000FC02 RH1007R000FJ01 RH2503R500FE01 RH254R220FS03 RH-50-40R2-1%-C02 134D336X9075C6 132B00301 DG9426EDQ-T1-GE3 138D685X0075C2 RN55C1242FB14 RN55D3010FB14 RN55D4022FRE6