


High Power Aluminum Nitride, Wraparound Surface Mount, Precision Thin Film Non-Magnetic Chip Resistor (up to 6 W)



PCNM series chip resistors are designed on aluminum nitride ceramic substrates with enlarged backside terminations to reduce the thermal resistance between the topside resistor layer and the solder joint on the end users circuit assembly.

Actual power handling capability is limited by the end user mounting process. As with any high power chip resistor the ability to remove the heat is critical to the overall performance of the device.

FEATURES

- High thermal conductivity aluminum nitride substrate
- Power rating up to 6.0 W
- Resistance range 2 Ω to 30.1 $k\Omega$
- Resistor tolerance to ± 0.1 %
- TCR to ± 25 ppm/°C
- Flame resistant UL 94 V-0

APPLICATIONS

- Power supplies
- Power switching
- · Braking system

TYPICAL PERFORMANCE

	ABSOLUTE
TCR	25
TOL.	0.1

STANDARD ELECTRICAL SPECIFICATIONS				
TEST	SPECIFICATIONS	CONDITIONS		
Material	Nichrome	-		
Resistance Range	2 Ω to 30.1 kΩ	-		
TCR: Absolute	25 ppm/°C (standard) and 100 ppm/°C	-		
Tolerance: Absolute	0.1 %, 0.25 %, 0.5 %, 1.0 % and 5.0 %	-55 °C to +150 °C		
Power Rating: Resistor	0.5 W to 6.0 W ⁽¹⁾	Maximum at +70 °C		
Stability: Absolute	ΔR 1.0 %	1000 h at +70 °C		
Voltage Coefficient	< 0.1 ppm/V	-		
Working Voltage	75 V to 200 V	-		
Operating Temperature Range	-55 °C to +155 °C	-		
Storage Temperature Range	-55 °C to +155 °C	-		
Noise	< -30 dB	-		
Shelf Life Stability: Absolute	± 0.01 %	1 year at +25 °C		

Note

⁽¹⁾ Dependant on component mounting by user.

COMPONENT RATINGS			
CASE SIZE	POWER RATING (mW)	WORKING VOLTAGE (V)	RESISTANCE RANGE (Ω)
1206	2000 (2)	200	2 to 30.1K
2512	6000 ⁽²⁾	200	2 to 30.1K

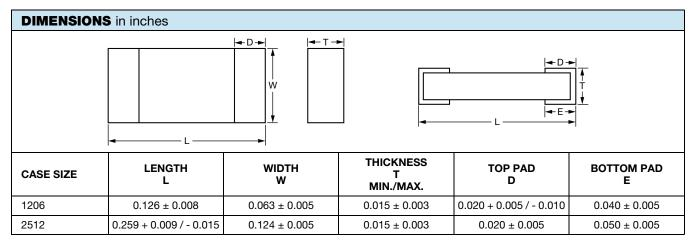
Notes

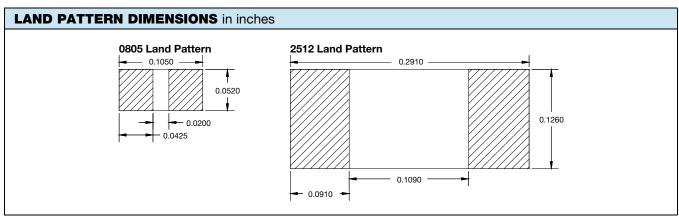
- 0603 and 0805 case size under engineering qualification.
- (2) Dependant on component mounting by user.



Vishay Dale Thin Film

ENVIRONMENTAL TESTS			
ENVIRONMENTAL TEST	LIMITS MIL-PRF-55342 CHARACTERISTIC "H"	TYPICAL VISHAY PERFORMANCE	
Resistance temperature characteristic	± 50 ppm/°C	± 25 ppm/°C	
Maximum ambient temperature at rated wattage	+70 °C	+70 °C	
Maximum ambient temperature at power derating	+150 °C	+150 °C	
Thermal shock	± 0.25 %	± 0.10 %	
Low temperature operation	± 0.25 %	± 0.10 %	
Short time overload	± 0.1 %	± 0.10 %	
High temperature exposure	± 0.2 %	± 0.10 %	
Resistance to soldering heat	± 0.25 %	± 0.10 %	
Moisture resistance	± 0.4 %	± 0.50 %	
Life at +70 °C for 1000 h	± 0.5 %	± 1.00 %	

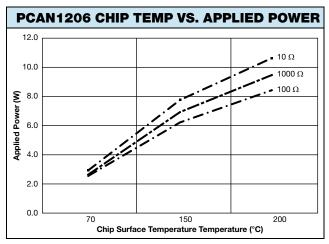




STANDARD MATERIAL SPECIFICATIONS		
Resistive element	Nichrome	
Substrate material	Aluminum nitride	
Terminations (tin / lead)	Tin / lead solder over nickel barrier	
Terminations (lead (Pb)-free)	Tin / silver / copper (Sn96.5 / Ag3.0 / Cu0.5) solder over nickel barrier	

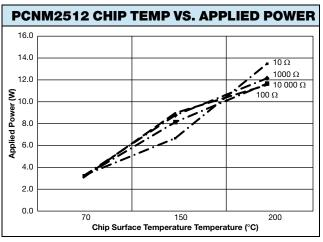


Vishay Dale Thin Film



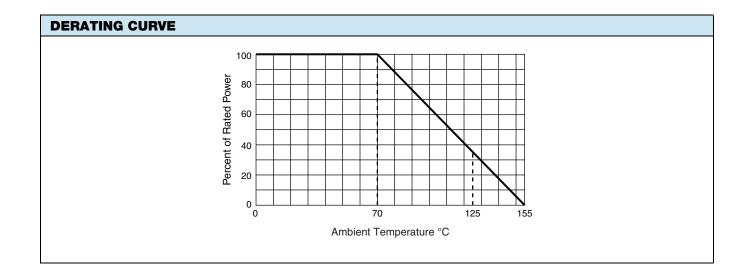
Note

 Chip surface temperature measured using FLIR SC645 thermal imaging system with an approximate test card surface temperature of 75 °C.



Note

 Chip surface temperature measured using FLIR SC645 thermal imaging system with an approximate test card surface temperature of 75 °C.

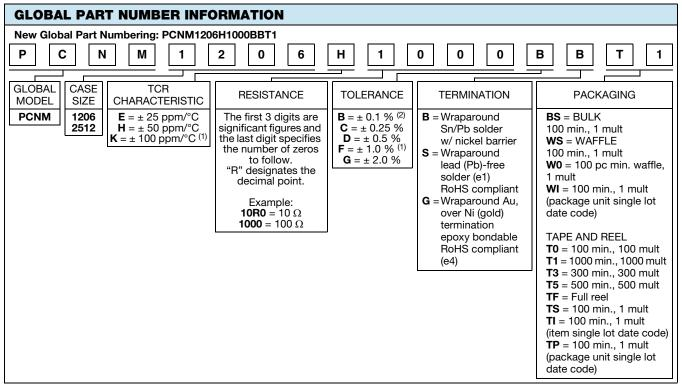






www.vishay.com

Vishay Dale Thin Film



Notes

- $^{(1)}\,$ Less than 10 Ω 100 ppm/°C and 1 % tolerance best.
- (2) Available on 10 Ω and higher.



Legal Disclaimer Notice

Vishay

Disclaimer

ALL PRODUCT, PRODUCT SPECIFICATIONS AND DATA ARE SUBJECT TO CHANGE WITHOUT NOTICE TO IMPROVE RELIABILITY, FUNCTION OR DESIGN OR OTHERWISE.

Vishay Intertechnology, Inc., its affiliates, agents, and employees, and all persons acting on its or their behalf (collectively, "Vishay"), disclaim any and all liability for any errors, inaccuracies or incompleteness contained in any datasheet or in any other disclosure relating to any product.

Vishay makes no warranty, representation or guarantee regarding the suitability of the products for any particular purpose or the continuing production of any product. To the maximum extent permitted by applicable law, Vishay disclaims (i) any and all liability arising out of the application or use of any product, (ii) any and all liability, including without limitation special, consequential or incidental damages, and (iii) any and all implied warranties, including warranties of fitness for particular purpose, non-infringement and merchantability.

Statements regarding the suitability of products for certain types of applications are based on Vishay's knowledge of typical requirements that are often placed on Vishay products in generic applications. Such statements are not binding statements about the suitability of products for a particular application. It is the customer's responsibility to validate that a particular product with the properties described in the product specification is suitable for use in a particular application. Parameters provided in datasheets and / or specifications may vary in different applications and performance may vary over time. All operating parameters, including typical parameters, must be validated for each customer application by the customer's technical experts. Product specifications do not expand or otherwise modify Vishay's terms and conditions of purchase, including but not limited to the warranty expressed therein.

Except as expressly indicated in writing, Vishay products are not designed for use in medical, life-saving, or life-sustaining applications or for any other application in which the failure of the Vishay product could result in personal injury or death. Customers using or selling Vishay products not expressly indicated for use in such applications do so at their own risk. Please contact authorized Vishay personnel to obtain written terms and conditions regarding products designed for such applications.

No license, express or implied, by estoppel or otherwise, to any intellectual property rights is granted by this document or by any conduct of Vishay. Product names and markings noted herein may be trademarks of their respective owners.

Revision: 13-Jun-16 1 Document Number: 91000

X-ON Electronics

Largest Supplier of Electrical and Electronic Components

Click to view similar products for Thin Film Resistors - SMD category:

Click to view products by Vishay manufacturer:

Other Similar products are found below:

```
M55342K06B34E0RT3 D55342E07B379BR-TR AR02BTC1872 AR02BTC18R7 AR02BTC3830 AR02BTC4220 AR02BTC4222

AR02BTC5100 AR02BTC5111 AR02BTC5762 AR02BTC8251 AR02BTC8452 AR03BTC0110 AR03BTC0120 AR03BTC0330

AR03BTC0390 AR03BTC1102 AR03BTC1103 AR03BTC1201 AR03BTC2000 AR03BTC2201 AR03BTC2203 AR03BTC2490

AR03BTC3003 AR03BTC3302 AR03BTC3901 AR03BTC4220 AR03BTC4223N AR03BTC5602 AR03BTC5603 AR03BTC5900

AR03BTC7500 AR03BTC9100 AR03BTC9103 AR03BTC9760 AR05BTC0280 AR05BTC1000 AR05BTC1100 AR05BTC1201

AR05BTC1202 AR05BTC1300 AR05BTC14R3 AR05BTC1500 AR05BTC1523 AR05BTC1620 AR05BTC1622 AR05BTC1623

AR05BTC1760 AR05BTC1800 AR05BTC1823
```