RER Military

www.vishay.com

Vishay Dale

Wirewound Resistors, Military/Established Reliability MIL-PRF-39009 Qualified, Type RER, R Level

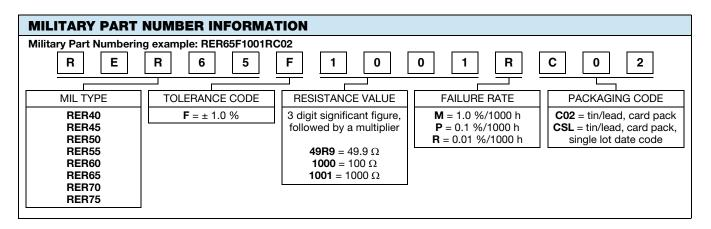


FEATURES

- Aluminum heat sink housing
- Molded construction for total environmental protection
- Qualified to MIL-PRF-39009
- Complete welded construction
- Non-inductive styles manufactured with Ayrton-Perry winding for lowest reactive components
- Mounts on chassis to utilize heat-sink effect

STANDARD ELECTRICAL SPECIFICATIONS								
MILITARY MODEL	VISHAY REFERENCE MODEL	POWER RATING P _{25 °C} W		TOLERANCE ± %	WEIGHT (typical) g			
RER40	ENH05	5	1 to 1.65K	1	3.3			
RER45	ENH10	10	1 to 2.8K	1	8.8			
RER50	ENH25	20	1 to 6.04K	1	16.5			
RER55	ENH50	30	1 to 4.99K	1	35			
RER60	ERH05	5	0.10 to 3.32K	1	3			
RER65	ERH10	10	0.10 to 5.62K	1	6			
RER70	ERH25	20	0.10 to 12.1K	1	13			
RER75	ERH50	30	0.10 to 39.2K	1	28			

TECHNICAL SPECIFICATIONS								
PARAMETER	UNIT	RER40/RER60	RER45/RER65	RER50/RER70	RER55/RER75			
Free Air Power Rating at 25 °C	W	3	6	8	10			
Temperature Coefficient	ppm/°C	\pm 20 for 20 Ω and above; \pm 50 for 1 Ω to 19.9 $\Omega;$ \pm 100 for 0.1 Ω to 0.99 Ω						
Maximum Working Voltage	V	(P x R) ^{1/2}						
Insulation Resistance	Ω	10 000 M Ω minimum dry, 1000 M Ω minimum after moisture test						
Solderability	-	Meets requirements of ANSI J-STD-002						
Operating Temperature Range	°C	-55 to +250						



Revision: 05-Jan-18

1 For technical questions, contact: <u>ww2aresistors@vishay.com</u> Document Number: 30200

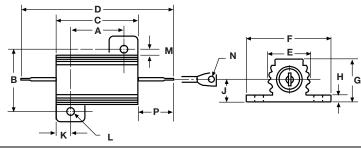
THIS DOCUMENT IS SUBJECT TO CHANGE WITHOUT NOTICE. THE PRODUCTS DESCRIBED HEREIN AND THIS DOCUMENT ARE SUBJECT TO SPECIFIC DISCLAIMERS, SET FORTH AT www.vishay.com/doc?91000

RER Military



Vishay Dale

DIMENSIONS



MILITARY	DIMENSIONS in inches [millimeters]													
MODEL	Α	В	С	D	E	F	G	Н	J	К	L	М	N	Р
RER40 RER60	0.444 ± 0.005 [11.280 ± 0.127]		0.600 ± 0.031 [15.240 ± 0.787]		0.334 ± 0.015 [8.480 ± 0.381]	0.646 ± 0.015 [16.410 ± 0.381]	0.320 ± 0.015 [8.130 ± 0.381]	0.065 ± 0.010 [1.650 ± 0.254]	0.133 ± 0.010 [3.380 ± 0.254]	0.078 ± 0.010 [1.980 ± 0.254]	0.093 ± 0.005 [2.360 ± 0.127]	0.078 ± 0.015 [1.980 ± 0.381]	0.050 ± 0.005 [1.270 ± 0.127]	0.266 ± 0.062 [6.760 ± 1.570]
RER45 RER65	0.562 ± 0.005 [14.270 ± 0.127]	0.625 ± 0.005 [15.880 ± 0.127]		1.375 ± 0.062 [34.930 ± 1.570]	[10.670	[20.320	[9.910	0.075 ± 0.010 [1.900 ± 0.254]	0.165 ± 0.010 [4.190 ± 0.254]	0.093 ± 0.010 [2.360 ± 0.254]	[2.390	0.102 ± 0.015 [2.590 ± 0.381]	0.085 ± 0.005 [2.160 ± 0.127]	0.312 ± 0.062 [7.920 ± 1.570]
RER50 RER70	0.719 ± 0.005 [18.260 ± 0.127]	0.781 ± 0.005 [19.840 ± 0.127]	[26.970		[13.970	1.080 ± 0.015 [27.430 ± 0.381]	[13.870	0.075 ± 0.010 [1.900 ± 0.254]	0.231 ± 0.010 [5.870 ± 0.254]	0.172 ± 0.010 [4.370 ± 0.254]	[3.180	0.115 ± 0.015 [2.920 ± 0.381]	0.085 ± 0.005 [2.160 ± 0.127]	0.438 ± 0.062 [11.130 ± 1.570]
RER55 RER75	1.562 ± 0.005 [39.670 ± 0.127]			2.781 ± 0.062 [70.640 ± 1.570]	[16.000		[15.490		0.260 ± 0.010 [6.600 ± 0.254]	0.196 ± 0.010 [4.980 ± 0.254]	[3.180	0.107 ± 0.015 [2.720 ± 0.381]	$\begin{array}{c} 0.085 \\ \pm \ 0.005 \\ [2.160 \\ \pm \ 0.127] \end{array}$	0.438 ± 0.062 [11.130 ± 1.570]

MATERIAL SPECIFICATIONS

Element: copper-nickel alloy or nickel-chrome alloy, depending on resistance value

Core: ceramic, steatite or alumina, depending on physical size

Encapsulant: silicone molded construction

Housing: aluminum with hard anodic coating

End Caps: stainless steel

Standard Terminals: tinned Copperweld®

Part Marking: source code, JAN, military PIN, date/lot code

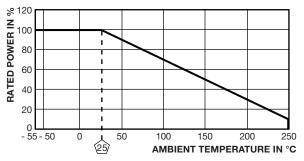
POWER RATING

Vishay RER resistor wattage ratings are based on mounting to the proper heat sink. RER40, RER45, RER60, RER65: 4" x 6" x 2" x 0.040" thick

RER40, RER45, RER60, RER65: 4" x 6" x 2" x 0.040" thick aluminum chassis

RER50, RER55, RER70, RER75: 5" x 7" x 2" x 0.040" thick aluminum chassis

DERATING



PERFORMANCE						
TEST	CONDITIONS OF TEST	TEST LIMITS				
Low Temperature Operation	Apply rated power until thermal stability, remove power subject to air temperature of -55 °C for 15 min to 30 min	± (0.5 % + 0.01 Ω) Δ <i>R</i>				
Short Time Overload	5 x rated power for 5 s	± (0.3 % + 0.01 Ω) Δ <i>R</i>				
Dielectric Withstanding Voltage	1000 V_{RMS} (RER40, RER45, RER50, RER60, RER65, RER70), 2000 V_{RMS} (RER55 and RER75), 1 min duration	± (0.2 % + 0.01 Ω) ΔR				
Low Temperature Storage	-55 °C for 24 h	± (0.3 % + 0.01 Ω) Δ <i>R</i>				
High Temperature Exposure	250 °C for 2000 h	± (1.0 % + 0.01 Ω) Δ <i>R</i>				
Moisture Resistance	MIL-STD-202, method 106	\pm (0.5 % + 0.01 Ω) Δ <i>R</i>				
Shock, Specified Pulse	MIL-STD-202, method 213, condition I	\pm (0.2 % + 0.01 Ω) Δ <i>R</i>				
Vibration, High Frequency	MIL-STD-202, method 204, condition D	± (0.2 % + 0.01 Ω) Δ <i>R</i>				
Load Life	2000 h at rated power, +25 °C, 1.5 h "ON", 0.5 h "OFF"	± (1.0 % + 0.01 Ω) Δ <i>R</i>				
Extended Life	10 000 h at rated power, +25 °C, 1.5 h "ON", 0.5 h "OFF"	± (2.0 % + 0.01 Ω) Δ <i>R</i>				
Terminal Strength	MIL-STD-202, method 211, condition A 5 pound (RER40, RER45, RER60, RER65), 10 pound (RER50, RER55,RER70, RER75)	± (0.2 % + 0.01 Ω) Δ <i>R</i>				

Document Number: 30200



Vishay

Disclaimer

ALL PRODUCT, PRODUCT SPECIFICATIONS AND DATA ARE SUBJECT TO CHANGE WITHOUT NOTICE TO IMPROVE RELIABILITY, FUNCTION OR DESIGN OR OTHERWISE.

Vishay Intertechnology, Inc., its affiliates, agents, and employees, and all persons acting on its or their behalf (collectively, "Vishay"), disclaim any and all liability for any errors, inaccuracies or incompleteness contained in any datasheet or in any other disclosure relating to any product.

Vishay makes no warranty, representation or guarantee regarding the suitability of the products for any particular purpose or the continuing production of any product. To the maximum extent permitted by applicable law, Vishay disclaims (i) any and all liability arising out of the application or use of any product, (ii) any and all liability, including without limitation special, consequential or incidental damages, and (iii) any and all implied warranties, including warranties of fitness for particular purpose, non-infringement and merchantability.

Statements regarding the suitability of products for certain types of applications are based on Vishay's knowledge of typical requirements that are often placed on Vishay products in generic applications. Such statements are not binding statements about the suitability of products for a particular application. It is the customer's responsibility to validate that a particular product with the properties described in the product specification is suitable for use in a particular application. Parameters provided in datasheets and / or specifications may vary in different applications and performance may vary over time. All operating parameters, including typical parameters, must be validated for each customer application by the customer's technical experts. Product specifications do not expand or otherwise modify Vishay's terms and conditions of purchase, including but not limited to the warranty expressed therein.

Except as expressly indicated in writing, Vishay products are not designed for use in medical, life-saving, or life-sustaining applications or for any other application in which the failure of the Vishay product could result in personal injury or death. Customers using or selling Vishay products not expressly indicated for use in such applications do so at their own risk. Please contact authorized Vishay personnel to obtain written terms and conditions regarding products designed for such applications.

No license, express or implied, by estoppel or otherwise, to any intellectual property rights is granted by this document or by any conduct of Vishay. Product names and markings noted herein may be trademarks of their respective owners.

X-ON Electronics

Largest Supplier of Electrical and Electronic Components

Click to view similar products for vishay manufacturer:

Other Similar products are found below :

 M39006/22-0577H
 Y00892K49000BR13L
 VSKT250-16PBF
 M8340109M6801GGD03
 NTCALUG01A103F291L
 ITU1341SM3
 VS

 MBRB1545CTPBF
 1KAB100E
 1KAB20E
 CP0005150R0JE1490
 S472M69Z5UR84K0R
 MKP1848C65090JY5L
 562R5GAD47RR

 CRCW1210360RFKEA
 VSMF4720-GS08
 TSOP34438SS1V
 CRCW04024021FRT7
 001789X
 CRCW08054K00FKTA
 LVR10R0200FE03

 CRCW12063K30FKEAHP
 009923A
 CRCW2010331JR02
 CRCW25128K06FKEG
 CS6600552K000B8768
 CSC07A0110K0GPA

 M34C156K100BZSS
 M39003/01-2289
 M39003/01-2784
 M39006/25-0133
 M39006/25-0228
 M64W101KB40
 M64Z501KB40

 CW001R5000JS73
 CW0055R000JE12
 CW0056K800JB12
 CW0106K000JE73
 672D826H075EK5C
 CWR06JC105KC
 CWR06NC475JC

 MAL219699001E3
 MCRL007035R00JHB00
 92MT80KPBF
 PTF56100K00QYEK
 PTN0805H1502BBTR1K
 RCWL1210R130JNEA

 RH005220R0FE02
 RH005330R0FC02
 RH010R0500FC02
 132B20103
 132B20103