ERH, ENH

Vishay Dale

Wirewound Resistors, Military/Established Reliability

MIL-PRF-39009 Qualified, Type RER, R Level


FEATURES

- Aluminum heat sink housing
- · Molded construction for total environmental protection
- Qualified to MIL-PRF-39009
- Complete welded construction
- Available in non-inductive styles (type ENH) with Aryton-Perry winding for lowest reactive components
- · Mounts on chassis to utilize heat-sink effect

STANDARD ELECTRICAL SPECIFICATIONS								
MODEL	MIL-PRF-39009	W RESISTANCE RANGE			WEIGHT (Typical)			
	ТҮРЕ	MOUNTED	FREE AIR	±1% Ω	g			
ENH-5	RER40	5	3	1 - 1.65k	3.3			
ENH-10	RER45	10	6	1 - 2.8k	8.8			
ENH-25	RER50	20	8	1 - 6.04k	16.5			
ENH-50	RER55	30	10	1 - 4.99k	35			
ERH-5	RER60	5	3	0.10 - 3.32k	3			
ERH-10	RER65	10	6	0.10 - 5.62k	6			
ERH-25	RER70	20	8	0.10 - 12.1k	13			
ERH-50	RER75	30	10	0.10 - 39.2k	28			

TECHNICAL SPECIFICATIONS						
PARAMETER	UNIT	ERH, ENH RESISTOR CHARACTERISTICS				
Temperature Coefficient	ppm/°C	\pm 100 for 0.1 Ω to 0.99 Ω,\pm 50 for 1 Ω to 19.9 Ω,\pm 20 for 20 Ω and above				
Dielectric Withstanding Voltage	V _{AC}	1000 for ERH-5 ERH-10 and ERH-25, 2000 for ERH-50				
Short Time Overload	-	5 x rated power for 5 seconds				
Maximum Working Voltage	V	(P x R) ^{1/2}				
Insulation Resistance	Ω	10,000 Megohm minimum dry, 1000 Megohm minimum after moisture test				
Terminal Strength	lb	5 pull for ERH-5 and ERH-10, 10 pull for ERH-25 and ERH-50				
Solderability -		Meets requirements of ANSI J-STD-002				
Operating Temperature Range	°C	- 55/+ 250				

ORDERING INFORMATION										
RER50 MILITARY TYPE	F TOLERANCE	49R9 RESISTANCE	R FAILURE RATE							



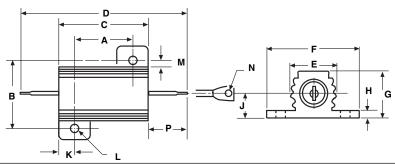


DIMENSIONS

Wirewound Resistors, Military/Established, Reliability

ERH, ENH

Vishay Dale



MODEL		DIMENSIONS in inches [millimeters]												
	Α	В	С	D	Е	F	G	н	J	К	L	М	N	Р
ERH-5 ENH-5	0.444 ± 0.005 [11.280 ± 0.127]	0.490 ± 0.005 [12.450 ± 0.127]	0.600 ± 0.031 [15.240 ± 0.787]	1.125 ± 0.062 [28.580 ± 1.570]	0.334 ± 0.015 [8.480 ± 0.381]	0.646 ± 0.015 [16.410 ± 0.381]	0.320 ± 0.015 [8.130 ± 0.381]	0.065 ± 0.010 [1.650 ± 0.254]	0.133 ± 0.010 [3.380 ± 0.254]	0.078 ± 0.010 [1.980 ± 0.254]	0.093 ± 0.005 [2.360 ± 0.127]	0.078 ± 0.015 [1.980 ± 0.381]	0.050 ± 0.005 [1.270 ± 0.127]	0.266 ± 0.062 [6.760 ± 1.570]
ERH-10 ENH-10		0.625 ± 0.005 [15.880 ± 0.127]	0.750 ± 0.031 [19.050 ± 0.787]	1.375 ± 0.062 [34.930 ± 1.570]	0.420 ± 0.015 [10.670 ± 0.381]	0.800 ± 0.015 [20.320 ± 0.381]	0.390 ± 0.015 [9.910 ± 0.381]	0.075 ± 0.010 [1.900 ± 0.254]	0.165 ± 0.010 [4.190 ± 0.254]	0.093 ± 0.010 [2.360 ± 0.254]	0.094 ± 0.005 [2.390 ± 0.127]	0.102 ± 0.015 [2.590 ± 0.381]	0.085 ± 0.005 [2.160 ± 0.127]	0.312 ± 0.062 [7.920 ± 1.570]
ERH-25 ENH-25		0.781 ± 0.005 [19.840 ± 0.127]	1.062 ± 0.031 [26.970 ± 0.787]	1.938 ± 0.062 [49.230 ± 1.570]	0.550 ± 0.015 [13.970 ± 0.381]	1.080 ± 0.015 [27.430 ± 0.381]	0.546 ± 0.015 [13.870 ± 0.381]	0.075 ± 0.010 [1.900 ± 0.254]	0.231 ± 0.010 [5.870 ± 0.254]	0.172 ± 0.010 [4.370 ± 0.254]	0.125 ± 0.005 [3.180 ± 0.127]	0.115 ± 0.015 [2.920 ± 0.381]	0.085 ± 0.005 [2.160 ± 0.127]	0.438 ± 0.062 [11.130 ± 1.570]
ERH-50 ENH-50	1.562 ± 0.005 [39.670 ± 0.127]	0.844 ± 0.005 [21.440 ± 0.127]	1.968 ± 0.031 [49.990 ± 0.787]	2.781 ± 0.062 [70.640 ± 1.570]	$\begin{array}{c} 0.630 \\ \pm \ 0.015 \\ [16.000 \\ \pm \ 0.381] \end{array}$	1.140 ± 0.015 [28.960 ± 0.381]	0.610 ± 0.015 [15.490 ± 0.381]	0.088 ± 0.010 [2.240 ± 0.254]	0.260 ± 0.010 [6.600 ± 0.254]	$\begin{array}{c} 0.196 \\ \pm \ 0.010 \\ [4.980 \\ \pm \ 0.254] \end{array}$	0.125 ± 0.005 [3.180 ± 0.127]	0.107 ± 0.015 [2.720 ± 0.381]	0.085 ± 0.005 [2.160 ± 0.127]	0.438 ± 0.062 [11.130 ± 1.570]

MATERIAL SPECIFICATIONS

Element: Copper-nickel alloy or nickel-chrome alloy, depending on resistance value

Core: Ceramic, steatite or alumina, depending on physical size

Encapsulant: Silicone molded construction

Housing: Aluminum with hard anodic coating

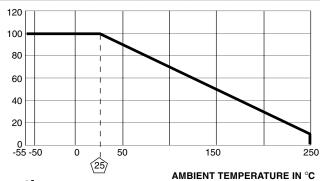
End Caps: Stainless steel

Standard Terminals: Tinned Copperweld®

Part Marking: Source Code, JAN, Military PIN, Date/Lot Code

APPLICABLE MIL SPECIFICATION

MIL-PRF-39009: This is the military specification covering housed chassis mount established reliability power wirewound resistors. Vishay ERH and ENH resistors are listed as qualified on the MIL-PRF-39009 QPL.



Derating POWER RATING

Vishay ERH and ENH resistor wattage ratings are based on mounting to the proper heat sink.

ERH-5 and ERH-10: 4" x 6" x 2" x 0.040" thick aluminum chassis ERH-25 and ERH-50: 5" x7" x 2" x 0.040" thick aluminum chassis

PERFORMANCE

TEST	CONDITIONS OF TEST	TEST LIMITS
Low Temperature Operation	Apply rated power until thermal stability, remove power subject to air temperature of - 55° C for 15 to 30 minutes	± (0.5% + 0.01Ω) ΔR
Short Time Overload	5 x rated power for 5 seconds	± (0.3% + 0.01Ω) ΔR
Dielectric Withstanding Voltage	1000Vrms (RER 40, 45, 50, 60, 65, 70), 2000Vrms (RER55 and 75), one minute duration	± (0.2% + 0.01Ω) ΔR
Low Temperature Storage	- 55°C for 24 hours	± (0.3% + 0.01Ω) ΔR
High Temperature Exposure	250°C for 2000 hours	± (1.0% + 0.01Ω) ΔR
Moisture Resistance	MIL-STD-202 Method 106	± (0.5% + 0.01Ω) ΔR
Shock, Specified Pulse	MIL-STD-202 Method 213, Condition 1	± (0.2% + 0.01Ω) ΔR
Vibration, High Frequency	MIL-STD-202, Method 204, Condition D	± (0.2% + 0.01Ω) ΔR
Load Life	2000 hours at rated power, + 25°C, 1.5 hours "ON", 0.5 hours "OFF"	± (1.0% + 0.01Ω) ΔR
Extended Life	10,000 hours at rated power, + 25°C, 1.5 hours "ON", 0.5 hours "OFF"	± (2.0% + 0.01Ω) ΔR
Terminal Strength	MIL-STD-202, Method 211, Condition A 5 pound (RER40, 45, 60, 65), 10 pound (RER50, 55, 70, 75)	± (0.2% + 0.01Ω) ΔR



Vishay

Notice

Specifications of the products displayed herein are subject to change without notice. Vishay Intertechnology, Inc., or anyone on its behalf, assumes no responsibility or liability for any errors or inaccuracies.

Information contained herein is intended to provide a product description only. No license, express or implied, by estoppel or otherwise, to any intellectual property rights is granted by this document. Except as provided in Vishay's terms and conditions of sale for such products, Vishay assumes no liability whatsoever, and disclaims any express or implied warranty, relating to sale and/or use of Vishay products including liability or warranties relating to fitness for a particular purpose, merchantability, or infringement of any patent, copyright, or other intellectual property right.

The products shown herein are not designed for use in medical, life-saving, or life-sustaining applications. Customers using or selling these products for use in such applications do so at their own risk and agree to fully indemnify Vishay for any damages resulting from such improper use or sale.

X-ON Electronics

Largest Supplier of Electrical and Electronic Components

Click to view similar products for Wirewound Resistors - Chassis Mount category:

Click to view products by Vishay manufacturer:

Other Similar products are found below :

HD300HLR71J VK100NA-50 40/70MJ2K00BE L75J1K0E VK100NA250 L100J150E-MT1 L50J500E-MT1 SL130J100K-12 HSC1004R0F F30J20R HSC1008R0F HSX25R22J L100J40K CL65J10R HSW600 47R J HSW600 1R J L12NJ20R 75342-400 HSW600 22R J VRH320 1K K VRH320 100R K 968.15 110M C E HSW600 4R7 J 40/70MJ230R0HE 1-2176247-6 1-2176248-5 C1500K12R FST02515E50R00KEE3 AG5NFR68E AG12NFR68E AG12NFR47E AG12NFR56E AG12NFR33E CL25J39R AG12NFR22E 850J220E AG12NFR10E CL225J30K 810F7R7E LN100J75RE D50K100-B L225J6K0E 21025K538-5R0KE LN80J30R C300KR75E D50K25R-B LN80J14R L50JR60E L100J400E LN50J7K5