

Vishay Dale

Metal Film Resistors, Axial, Military/Established Reliability, MIL-PRF-39017 Qualified, Type RLR



FEATURES

- Meets requirements of MIL-PRF-39017
 Failure rate: Verified failure rate (contact factory for current level)
- Epoxy coated construction provides superior moisture protection
- Traceability of materials and processing
 Monthly lot acceptance testing
- Very low noise (-40 dB)
- Extensive stocking program at distributors and factory in ± 1 % and ± 2 % tolerances
 Vishay Dale has complete capability to develop specific
- reliability programs designed to customer requirements

STANDARD	STANDARD ELECTRICAL SPECIFICATIONS							
VISHAY DALE MODEL	MIL-PRF-39017 STYLE	MIL SPEC. SHEET	POWER RATING 70 °C W	RESISTANCE RANGE ⁽¹⁾ Ω	TOLERANCE ± %	TEMPERATURE COEFFICIENT ± ppm/°C	MAXIMUM WORKING VOLTAGE ⁽⁴⁾ V	LIFE FAILURE RATE ⁽²⁾
ERL05, ERL0519 ⁽³⁾	RLR05	05	0.125	4.7 to 301K 302K to 1M	1, 2	100	200	M, P, R, S M, P, R
ERL07, ERL0723 ⁽³⁾	RLR07	01	0.25	1 to 9.76 10 to 3.01M 3.02M to 10M	1, 2	100	250	M M, P, R, S M, P, R
ERL20, ERL2011 ⁽³⁾	RLR20	02	0.50	4.3 to 3.01M	1, 2	100	350	M, P, R, S
ERL32, ERL321 ⁽³⁾	RLR32	03	1.0	1 to 2.7M	1, 2	100	500	M, P, R

Notes

Extended Resistance Range: DSCC has created a series of drawings intended to support extended resistance ranges left otherwise void by the discontinuation of MIL-R-39008 RCR carbon composition resistors. Vishay Dale is listed as a resource on these drawings as follows:

DSCC DRAWING NUMBER	VISHAY DALE MODEL	POWER RATING P _{70 °C} W	RESISTANCE RANGE Ω	TOLERANCE ± %	TEMPERATURE COEFFICIENT ± ppm/°C	MAXIMUM WORKING VOLTAGE V ⁽⁴⁾
98020	ERL0536, ERL0537 ⁽³⁾	0.125	1.1M to 22M	2, 5, 10	350	200
99011	ERL07100, ERL07101 ⁽³⁾	0.25	11M to 22M	2, 5, 10	350	250
98021	ERL2036, ERL2037 ⁽³⁾	0.50	3.3M to 22M	2, 5, 10	350	350
98022	ERL3236, ERL3237 ⁽³⁾	1.0	3M to 22M	2, 5, 10	350	350
97004	ERL621, ERL622 ⁽³⁾	2.0	10 to 2.7M 3M to 22M	1, 2, 5, 10	100 350	500

Low inductance: DSCC has created a drawing intended to support a resistor which exhibits low inductance over a frequency range of 1 MHz to 30 MHz. Vishay Dale is listed as a resource on these drawings as follows:

DSCC DRAWING NUMBER	VISHAY DALE MODEL	POWER RATING P _{70 °C} W	RESISTANCE RANGE Ω	MAXIMUM INDUCTANCE nH	TOLERANCE ± %	TEMPERATURE COEFFICIENT ± ppm/°C	MAXIMUM WORKING VOLTAGE V ⁽⁴⁾
96002	ERL0762	0.25	1 to 10	10	1 0	100	250
90002	ENLU702	0.25	11 to 49.9	8	1, 2	100	230

These drawings can be viewed at: http://www.landandmaritime.dla.mil/Programs/MilSpec/ListDwgs.aspx?DocTYPE=DSCCdwg

(2)Consult factory for current QPL failure rates

(3) Hot solder dipped leads

(4) Continuous working voltage shall be $\sqrt{P \times R}$ or maximum working voltage, whichever is less.

TECHNICAL SPECIFICATIONS					
PARAMETER	UNIT	CONDITION			
Voltage Coefficient, max.	ppm/V	5/V when measured between 10 % and full rated voltage			
Dielectric Strength	V _{AC}	RLR05 = 300; RLR07 and RLR20 = 500; RLR32 = 1000			
Insulations Resistance	Ω	\geq 10 ⁹ min. dry; \geq 10 ¹¹ min. after moisture test			
Operating Temperature Range	°C	-65 to +150			
Terminal Strength	lb	2 lb pull test on RLR05; 5 lb pull test on all other sizes			
Solderability		Continuous satisfactory coverage when tested in accordance with MIL-STD-202, method 208			
Weight	g	RLR05 = 0.11; RLR07 = 0.35; RLR20 = 0.75; RLR32 = 1.05			



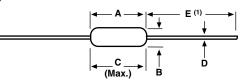
Vishay Dale

GLOBAL PART	GLOBAL PART NUMBER INFORMATION						
New Global Part N	umbering: RLR07C300	1FRR36 (prefer	red part r	numbe	ering format)		
RL	R 0 7	C 3 0	0	1	F R	R 3 6	
MIL STYLE	LEAD MATERIAL	RESISTANCE VALUE	TOLERA CODI	-	FAILURE RATE	PACKAGING	SPECIAL
RLR05 RLR07 RLR20 RLR32		3 digit significant figure, followed by a multiplier Use "R" for values < 100 Ω 1R00 = 1 Ω 3302 = 33 k Ω 1005 = 10 M Ω	$\mathbf{F} = \pm 1$ $\mathbf{G} = \pm 2$	2 %	M = 1.0 %/1000 $P = 0.1 %/1000$ $R = 0.01 %/1000$ $S = 0.001 %/100$	h BSL = tin/lead, bu	Ilk, de(Dash number) (Up to 3 digits) From 1 to 999 as applicable 1 = hot solder dip (32's)y)1 = hot solder dip (20's)s)19 = hot solder dip (20's)rR,dip (5's)
Historical Part Number Example: RLR07C3001FR (will continue to be accepted)							
RLR07	C	3001			F	R	R36
MIL STYLE	LEAD MATERIAL	RESISTANCE	E VALUE	TOLE	RANCE CODE	FAILURE RATE	PACKAGING

Note

For additional information on packaging, refer to the Through Hole Resistor Packaging document (<u>www.vishay.com/doc?31544</u>).

DIMENSIONS in inches (millimeters)



Note

⁽¹⁾ Lead length for product in bulk pack. For product supplied in tape and reel, the actual lead length would be based on the body size, tape spacing and lead trim.

VISHAY DALE MODEL	A	В	C (Max.)	D	E
ERL05	$\begin{array}{c} 0.150 \pm 0.020 \\ (3.81 \pm 0.51) \end{array}$	$\begin{array}{c} 0.066 \pm 0.008 \\ (1.68 \pm 0.21) \end{array}$	0.187 (4.75)	0.016 ± 0.002 (0.41 ± 0.05)	1.25 ± 0.266 (31.75 ± 6.76)
ERL07	0.250 + 0.031 - 0.046 (6.35 + 0.79 - 1.17)	$\begin{array}{c} 0.090 \pm 0.008 \\ (2.29 \pm 0.21) \end{array}$	0.300 (7.62)	$\begin{array}{c} 0.025 \pm 0.002 \\ (0.64 \pm 0.05) \end{array}$	1.50 ± 0.125 (38.10 ± 3.18)
ERL20	0.375 ± 0.041 (9.53 ± 1.04)	0.138 ± 0.023 (3.51 ± 0.58)	0.450 (11.43)	$\begin{array}{c} 0.032 \pm 0.002 \\ (0.81 \pm 0.05) \end{array}$	1.50 ± 0.125 (38.10 ± 3.18)
ERL32	0.562 ± 0.031 (14.27 ± 0.79)	$\begin{array}{c} 0.190 \pm 0.015 \\ (4.83 \pm 0.38) \end{array}$	0.625 (15.87)	0.032 + 0.002 - 0.001 (0.81 + 0.05 - 0.03)	1.50 ± 0.125 (38.10 ± 3.18)
ERL62	0.562 + 0.031 - 0.042 (14.27 + 0.79 - 1.07)	0.230 ± 0.015 (5.84 ± 0.38)	0.650 (16.51)	0.032 + 0.002 - 0.001 (0.81 + 0.05 - 0.03)	1.50 ± 0.125 (38.10 ± 3.18)

MATERIAL SPECIFICATIONS					
Element	Vacuum-deposited nickel-chrome alloy				
Core	Fire-cleaned high purity ceramic				
Encapsulation	Specially formulated epoxy compound				
Termination	Standard lead material is solder-coated copper. Solderable and weldable per MIL-STD-1276, Type C.				

POWER RATING

Power ratings are based on the following two conditions: 1. \pm 2.0 % maximum ΔR in 2000 h load life

2. +150 °C maximum operating temperature

APPLICABLE MIL-SPECIFICATIONS

MIL-PRF-39017:

The ERL series meets the electrical, environmental and dimensional requirements of MIL-PRF-39017.

MIL-PRF-22684:

MIL-PRF-39017 supercedes MIL-PRF-22684 on new designs. The ERL series meet or exceed MIL-PRF-22684 requirements.

Documentation:

Qualification and failure rate verfication test data is maintained by Vishay Dale and is available upon request. Lot traceability and identification data is maintained by Vishay Dale for five years.

CAGE CODE: 91637

Revision: 16-Sep-16

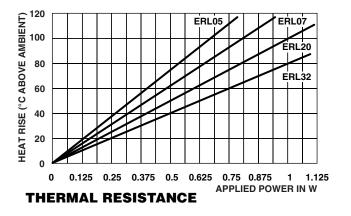
2 For technical questions, contact: <u>ff2aresistors@vishay.com</u> Document Number: 31023

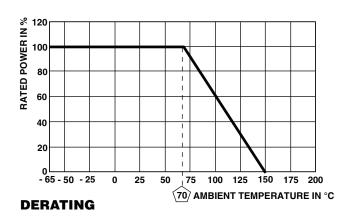
THIS DOCUMENT IS SUBJECT TO CHANGE WITHOUT NOTICE. THE PRODUCTS DESCRIBED HEREIN AND THIS DOCUMENT ARE SUBJECT TO SPECIFIC DISCLAIMERS, SET FORTH AT www.vishav.com/doc?91000



ERL (Military RLR)

Vishay Dale





MARKI	NG (per MIL-PRF-39017)		
		Tolerance: F = 1 %, G = 2 % - three significant figures and multiplier = JAN (Joint Army - Navy) brand	
RLR05: (3	lines)	RLR07: (4	lines)
210A	3-digit date code and lot code	214AJ	3-digit date code, lot code and JAN
1002	Value	RLR7C	Style ("0" omitted) and lead material
FSJD	Tolerance, failure rate, JAN and manufacturer's code	1300G	Value and tolerance
		RD	Failure rate and manufacturer's code
RLR20, RL	R32: (4 lines)		
91637	CAGE code		
RLR20C	Style and lead material		
4993FR	Value, tolerance and failure rate		
1225AJ	4-digit date code, lot code and JAN		



Vishay

Disclaimer

ALL PRODUCT, PRODUCT SPECIFICATIONS AND DATA ARE SUBJECT TO CHANGE WITHOUT NOTICE TO IMPROVE RELIABILITY, FUNCTION OR DESIGN OR OTHERWISE.

Vishay Intertechnology, Inc., its affiliates, agents, and employees, and all persons acting on its or their behalf (collectively, "Vishay"), disclaim any and all liability for any errors, inaccuracies or incompleteness contained in any datasheet or in any other disclosure relating to any product.

Vishay makes no warranty, representation or guarantee regarding the suitability of the products for any particular purpose or the continuing production of any product. To the maximum extent permitted by applicable law, Vishay disclaims (i) any and all liability arising out of the application or use of any product, (ii) any and all liability, including without limitation special, consequential or incidental damages, and (iii) any and all implied warranties, including warranties of fitness for particular purpose, non-infringement and merchantability.

Statements regarding the suitability of products for certain types of applications are based on Vishay's knowledge of typical requirements that are often placed on Vishay products in generic applications. Such statements are not binding statements about the suitability of products for a particular application. It is the customer's responsibility to validate that a particular product with the properties described in the product specification is suitable for use in a particular application. Parameters provided in datasheets and / or specifications may vary in different applications and performance may vary over time. All operating parameters, including typical parameters, must be validated for each customer application by the customer's technical experts. Product specifications do not expand or otherwise modify Vishay's terms and conditions of purchase, including but not limited to the warranty expressed therein.

Except as expressly indicated in writing, Vishay products are not designed for use in medical, life-saving, or life-sustaining applications or for any other application in which the failure of the Vishay product could result in personal injury or death. Customers using or selling Vishay products not expressly indicated for use in such applications do so at their own risk. Please contact authorized Vishay personnel to obtain written terms and conditions regarding products designed for such applications.

No license, express or implied, by estoppel or otherwise, to any intellectual property rights is granted by this document or by any conduct of Vishay. Product names and markings noted herein may be trademarks of their respective owners.

X-ON Electronics

Largest Supplier of Electrical and Electronic Components

Click to view similar products for Vishay manufacturer:

Other Similar products are found below :

M39006/22-0577H M39006/22-0608H/96 Y00892K49000BR13L VS-12CWQ10FNPBF M8340109M6801GGD03 VS-MBRB1545CTPBF 1KAB100E CCF5020K0FKR36 CCF5010K0FKE36 VSMF4720-GS08 001789X 593D106X9020C2TE3 LT0050FR0500JTE3 LVR10R0200FE03 CRCW12063K01FKEA CRCW12063K30FKEAHP 009923A CRHV1206AF80M0FKET CS6600552K000B8768 M39003/01-2784 CW0106K000JE73 672D826H075EK5C CWR06JC105KC CWR06NC475JC MAL202118471E3 MAL213660221E3 MAL213666102E3 MAL215058102E3 MAL219699001E3 PTF56100K00QYEK PTN0805H1502BBTR1K RCL12252K20JNEG RCWL1210R130JNEA RE65G2211C02 RH005220R0FE02 RH005330R0FC02 RH010R0500FC02 132B20103 RH0507R000FC02 RH1007R000FJ01 RH2503R500FE01 RH254R220FS03 RH-50-40R2-1%-C02 134D336X9075C6 132B00301 DG9426EDQ-T1-GE3 138D685X0075C2 RN55C1242FB14 RN55D3010FB14 RN55D4022FRE6