


Vishay

Wet Tantalum High Performance HI-TMP® Capacitors for -55 °C to +200 °C Operation



PERFORMANCE CHARACTERISTICS

Operating Temperature: -55 °C to +85 °C (to +200 °C with voltage derating)

Capacitance Tolerance: at 120 Hz, +25 °C; \pm 20 % standard; \pm 10 %

DC Leakage Current (DCL Max.): at +25 °C and above: leakage current shall not exceed the values listed in the Standard Ratings tables.

Life Test: capacitors are capable of withstanding life test at 200 °C at the applicable derated DC working voltage.

FEATURES

 High capacitance, high performance (shock and vibration)



HALOGEN

GREEN

(5-2008)

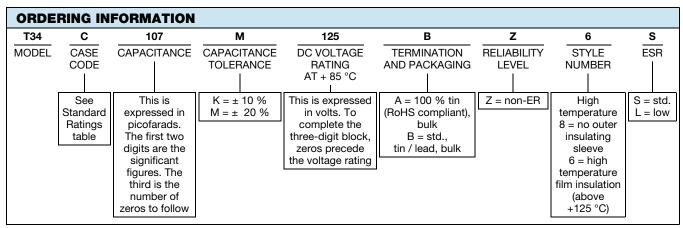
- · Hermetically sealed, tantalum case
- +200 °C high temperature
- Terminations: axial, standard tin / lead (SnPb)
- 100 % tin (RoHS-compliant) available
- · Mounting: through-hole
- Material categorization: for definitions of compliance please see www.vishav.com/doc?99912

Note

* This datasheet provides information about parts that are RoHS-compliant and / or parts that are non RoHS-compliant. For example, parts with lead (Pb) terminations are not RoHS-compliant. Please see the information / tables in this datasheet for details

APPLICATIONS

- Industrial
- Petroleum exploration
- · High temperature / high stress environment

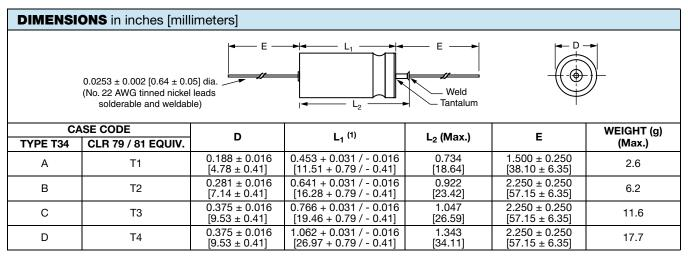


Note

• Packaging: The use of formed plastic trays for packing bulk components is standard

ARE SUBJECT TO SPECIFIC DISCLAIMERS, SET FORTH AT www.vishav.com/doc?91000





Note

⁽¹⁾ For insulated parts, add 0.015 inches [0.38 mm] to the diameter. The insulation shall lap over the ends of the capacitor body

STANDARD	RATINGS						
CAPACITANCE AT 25 °C 120 Hz (µF)	V _{DC} AT 200 °C	CASE CODE	PART NUMBER	MAX. ESR 120 Hz (Ω)	25 °C	MAX. DCL (μA) 85 °C / 125 °C	LIFE TEST PERFORMANCE (h AT +200 °C)
u /			50 V _{DC} AT +8	85 °C			
68	30	Α	T34A686(1)050(2)(3)(4)S	2.5	2	10	1000
220	30	В	T34B227(1)050(2)(3)(4)S	0.9	4	20	1000
470	25	С	T34C477(1)050(2)(3)(4)(S	0.75	3	25	2000
680	25	D	T34D687(1)050(2)(3)(4)S	0.7	5	7	1000
1500	25	D	T34D158(1)050(2)(3)(4)S	0.5	15	110	500
			60 V _{DC} AT +8	35 °C			
47	36	Α	T34A476(1)060(2)(3)(4)S	2.0	2	10	1000
150	36	В	T34B157(1)060(2)(3)(4)S	1.5	2	10	1000
390	30	С	T34C397(1)060(2)(3)(4)S	0.9	3	25	1000
560	36	D	T34D567(1)060(2)(3)(4)S	0.8	5	7	1000
			75 V _{DC} AT +8	35 °C			
33	45	Α	T34A336(1)075(2)(3)(4)S	2.5	2	10	2000
68	45	Α	T34A686(1)075(2)(3)(4)S	3.0	2	10	500
110	45	В	T34B117(1)075(2)(3)(4)S	1.3	2	10	1000
220	37	В	T34B227(1)075(2)(3)(4)S	1.8	5	50	1000
330	45	С	T34C337(1)075(2)(3)(4)S	1.0	3	25	1500
470	45	D	T34D477(1)075(2)(3)(4)S	0.9	5	50	1000
1000	45	D	T34D108(1)075(2)(3)(4)S	0.7	20	90	1000
			100 V _{DC} AT +	85 °C			
15	60	Α	T34A156(1)100(2)(3)(4)S	3.5	1	5	1000
33	60	Α	T34A336(1)100(2)(3)(4)S	3.0	2	10	2000
68	60	В	T34B686(1)100(2)(3)(4)S	2.1	2	10	1000
150	50	В	T34B157(1)100(2)(3)(4)S	1.3	7.5	25	1000
220	60	D	T34D227(1)100(2)(3)(4)S	1.2	5	50	1000
400	60	D	T34D407(1)100(2)(3)(4)S	0.8	10	150	1500
470	60	D	T34D477(1)100(2)(3)(4)S	0.7	15	150	1000
560	60	D	T34D567(1)100(2)(3)(4)S	1.0	25	200	1000
750	50	D (1)	T34D757(1)100(2)(3)(4)S	0.7	25	150	500

Notes

- Part number definitions:
 - (1) Capacitance tolerance: K, M
 - (2) Termination and packaging: A = 100 % tin, bulk; B = std., tin / lead, bulk
 - (3) Reliability level: $\vec{Z} = \text{non-ER}$
 - (4) Style number: 6 = high temperature film insulation, 8 = no film insulation
- (1) Requires export license for shipments outside the US. Contact marketing for availability

Vishay

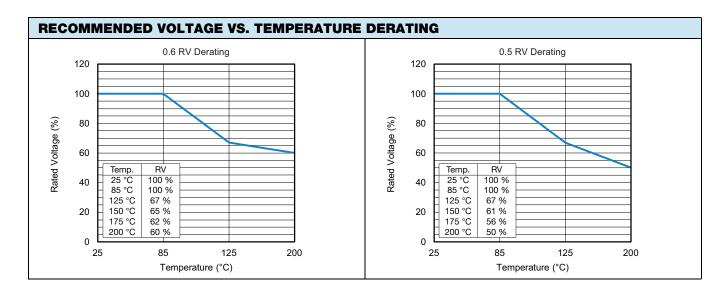
STANDARD RATINGS							
CAPACITANCE AT 25 °C	AT 25 °C V _{DC} CASE DART NUMBE	PART NUMBER	MAX. ESR 120 Hz	MAX. DCL (μΑ)		LIFE TEST PERFORMANCE	
120 Hz (μF)	AT 200 °C	CODE		(Ω)	25 °C	85 °C / 125 °C	(h AT +200 °C)
125 V _{DC} AT +85 °C							
10	75	Α	T34A106(1)125(2)(3)(4)S	5.5	1	5	1000
47	75	В	T34B476(1)125(2)(3)(4)S	2.3	2	20	1000
100	75	С	T34C107(1)125(2)(3)(4)S	1.8	3	35	1000
150	75	D	T34D157(1)125(2)(3)(4)S	1.6	5	50	1000
350	62	D	T34D357(1)125(2)(3)(4)S	0.8	25	250	2000

Notes

- Part number definitions:
 - (1) Capacitance tolerance: K, M
 - (2) Termination and packaging: A = 100 % tin, bulk; B = std., tin / lead, bulk
 - (3) Reliability level: Z = non-ER
 - (4) Style number: 6 = high temperature film insulation, 8 = no film insulation
- (1) Requires export license for shipments outside the US. Contact marketing for availability

TYPICAL PERFORMANCE CHARACTERISTICS OF T34 CAPACITORS

ELECTRICAL CHARACTERISTICS				
ITEM	PERFORMANCE CHARACTERISTICS			
Operating temperature range	-55 °C to +85 °C (to +200 °C with voltage derating)			
Capacitor tolerance	± 20 %, ± 10 % at 120 Hz, at +25 °C			
Capacitor change by temperature	Limit per Standard Ratings table			
ESR	Limit per Standard Ratings table, at +25 °C, 120 Hz			
DCL (leakage current)	Limit per Standard Ratings table			
Reverse voltage	There shall be no continuous reverse voltage. Transient reverse voltage surges are acceptable under the following conditions: a) The peak reverse voltage is equal to or less than 1.5 V and the product of the peak current times the duration of the reverse transient is 0.05 As or less b) The repetition rate of the reverse voltage surges is less than 10 Hz			
Surge voltage	The DC rated surge voltage is the maximum voltage to which the capacitors can be subjected under any conditions including transients and peak ripple at the highest line voltage. The DC surge voltage is 115 % of rated DC voltage.			





Vishay

PERFORMANCE CHARACTERISTICS			
ITEM	PERFORMANCE CHARACTERISTICS		
Life testing	Capacitors shall be capable of withstanding life test at temperature +200 °C at derated voltage. After the test, the capacitors shall meet the following requirements: a) Capacitance shall be within +10 %, -20 % of the initial value b) ESR shall not exceed 200 % of the applicable value from "Standard Ratings" table		

ENVIRONMENTAL CHARACTERISTICS			
ITEM	CONDITION	COMMENTS	
Seal	MIL-STD-202, method 112, condition C	When the capacitors are tested as specified there will be no evidence of leakage.	
Moisture resistance	MIL-STD-202, method 106	10 continuous cycles, 6 V _{DC}	
Barometric pressure (reduced)	MIL-STD-202, method 105, condition E	Altitude 150 000 feet	

MECHANICAL CHARACTERISTICS					
ITEM CONDITION		COMMENTS			
Shock (specified pulse)	MIL-STD-202, method 213	Test condition D (500 g)			
Vibration, high frequency	MIL-STD-202, method 204	Test condition H (80 g)			
Random vibration	MIL-STD-202, method 214	Test condition II-K (53.8 g)			
Thermal shock	MIL-STD-202, method 107	Test condition A, 30 cycles			
Solderability	MIL-STD-202, method 208	ANSI / J-STD-002, test A			
Terminal strength	MIL-STD-202, method 211	Condition A			
Resistance to solder heat	MIL-STD-202, method 210	Condition C			
Terminals	MIL-STD-1276	Terminals shall be as specified in MIL-STD-1276. The length and diameter of the terminals shall be as specified in Dimensions table. All terminals shall be permanently secured internally and externally, as applicable. All external joints shall be welded.			
Marking	MIL-STD-1285	Marking of capacitors conforms to method I of MIL-STD-1285 and include capacitance (in μF), capacitance tolerance letter, rated voltage, date code, lot symbol and Vishay trademark.			

SELECTOR GUIDES		
Tantalum Selector Guide	www.vishay.com/doc?49054	
Parameter Comparison Guide	www.vishay.com/doc?42088	



Legal Disclaimer Notice

Vishay

Disclaimer

ALL PRODUCT, PRODUCT SPECIFICATIONS AND DATA ARE SUBJECT TO CHANGE WITHOUT NOTICE TO IMPROVE RELIABILITY, FUNCTION OR DESIGN OR OTHERWISE.

Vishay Intertechnology, Inc., its affiliates, agents, and employees, and all persons acting on its or their behalf (collectively, "Vishay"), disclaim any and all liability for any errors, inaccuracies or incompleteness contained in any datasheet or in any other disclosure relating to any product.

Vishay makes no warranty, representation or guarantee regarding the suitability of the products for any particular purpose or the continuing production of any product. To the maximum extent permitted by applicable law, Vishay disclaims (i) any and all liability arising out of the application or use of any product, (ii) any and all liability, including without limitation special, consequential or incidental damages, and (iii) any and all implied warranties, including warranties of fitness for particular purpose, non-infringement and merchantability.

Statements regarding the suitability of products for certain types of applications are based on Vishay's knowledge of typical requirements that are often placed on Vishay products in generic applications. Such statements are not binding statements about the suitability of products for a particular application. It is the customer's responsibility to validate that a particular product with the properties described in the product specification is suitable for use in a particular application. Parameters provided in datasheets and / or specifications may vary in different applications and performance may vary over time. All operating parameters, including typical parameters, must be validated for each customer application by the customer's technical experts. Product specifications do not expand or otherwise modify Vishay's terms and conditions of purchase, including but not limited to the warranty expressed therein.

Except as expressly indicated in writing, Vishay products are not designed for use in medical, life-saving, or life-sustaining applications or for any other application in which the failure of the Vishay product could result in personal injury or death. Customers using or selling Vishay products not expressly indicated for use in such applications do so at their own risk. Please contact authorized Vishay personnel to obtain written terms and conditions regarding products designed for such applications.

No license, express or implied, by estoppel or otherwise, to any intellectual property rights is granted by this document or by any conduct of Vishay. Product names and markings noted herein may be trademarks of their respective owners.

X-ON Electronics

Largest Supplier of Electrical and Electronic Components

Click to view similar products for Tantalum Capacitors - Wet category:

Click to view products by Vishay manufacturer:

Other Similar products are found below:

M39006/22-0560/99 M39006/22-0600 M39006/22-0620/99 M39006/25-0198 M39006/25-0264H/99 93026-40KS M39006/22-0505

STA100-125T3MI M39006/22-0645H/99 M39006/22-0340TY9 M39006/22-0337 M39006/22-0087 M39006/22-0636 M39006/22-0660

M39006/31-0060 M39006/22-0660H TWAB157K060SBDZ0000 TWCE337K050SCYZ0700 TWCB227K030SCYZ0700

TWCA566K030SCYZ0700 TWCB127K050SCYZ0700 93026-51KS M39006/30-0660 M39006/25-0250 M39006/22-0550 M39006/22-0521

M39006/22-0422 M39006/22-0359 M39006/22-0269 M39006/22-0172 M39006/22-0151 M39006/22-0125 M39006/25-0242 M39006/25-0242 M39006/25-0240 M39006/22-0405 M39006/22-0085 M39006/22-0608H/96 M39006/22-0370 135D826X9075F6

T18D108K075EZSS 109D685X9125C2 109D256X9050F2E3 109D227X0030F0 109D146X0125F2 TWCA685K075SCSZ0000 1301710KS M39006/22-0082 M39006/22-0104