

Vishay Semiconductors

Small Signal Zener Diodes



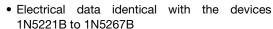
DESIGN SUPPORT TOOLS AVAILABLE



PRIMARY CHARACTERISTICS					
PARAMETER	VALUE	UNIT			
V _Z range nom.	2.4 to 75	V			
Test current I _{ZT}	1.7 to 20	mA			
V _Z specification	Thermal equilibrium				
Circuit configuration	Single				

FEATURES

- Very sharp reverse characteristic
- Very high stability





COMPLIANT

- Low reverse current level
- Standard Zener voltage tolerance ± 5 %
- AEC-Q101 qualified
- Material categorization: for definitions of compliance please see www.vishay.com/doc?99912

APPLICATIONS

Voltage stabilization

ORDERING INFORMATION						
DEVICE NAME	ORDERING CODE	TAPED UNITS PER REEL	MINIMUM ORDER QUANTITY			
TZM5221B to TZM5267B	TZM5221B to TZM5267B-series-GS18	10 000 (8 mm tape on 13" reel)	10 000/box			
TZM5221B to TZM5267B	TZM5221B to TZM5267B-series-GS08	2500 (8 mm tape on 7" reel)	12 500/box			

PACKAGE					
PACKAGE NAME	CKAGE NAME WEIGHT		MOISTURE SENSITIVITY LEVEL	SOLDERING CONDITIONS	
MiniMELF (SOD-80)	31 mg	UL 94 V-0	MSL level 1 (according J-STD-020)	Peak temperature max. 260 °C	

ABSOLUTE MAXIMUM RATINGS (T _{amb} = 25 °C, unless otherwise specified)						
PARAMETER	TEST CONDITION	SYMBOL VALUE		UNIT		
Power dissipation	$R_{thJA} = < 300 \text{ K/W}$	P _{tot}	500	mW		
Zener current		I _Z	P _{tot} /V _Z	mA		
Junction to ambient air	On PC board 50 mm x 50 mm x 1.6 mm	R _{thJA}	500	K/W		
Junction temperature		T _j	175	°C		
Storage temperature range		T _{stg}	-65 to +175	°C		
Forward voltage (max.)	I _F = 200 mA	V _F	1.1	V		



Vishay Semiconductors

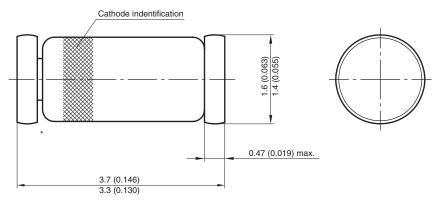
ELECTRICAL CHARACTERISTICS (T _{amb} = 25 °C, unless otherwise specified)									
	ZENER VOLTAGE RANGE (1)	E TEST CURRENT		REVERSE LEAKAGE CURRENT		DYNAMIC RESISTANCE		TEMPERATURE COEFFICIENT	
PART NUMBER	V _Z at I _{ZT1}	I _{ZT1}	I _{ZT2}	I _R a	t V _R	Z_Z at I_{ZT1}	Z _{ZK} at I _{ZT2}	TK _{VZ}	
	V	mA		μA V		Ω		%/K	
	NOM.	- "	., 	μ, ,	-	TYP.	TYP.	/0/ K	
TZM5221	2.4	20	0.25	< 100	1	< 30	< 1200	< -0.085	
TZM5221	2.5	20	0.25	< 100	1	< 30	< 1250	< -0.085	
TZM5223	2.7	20	0.25	< 75	1	< 30	< 1300	< -0.080	
TZM5224	2.8	20	0.25	< 75	1	< 30	< 1400	< -0.080	
TZM5225	3	20	0.25	< 50	1	< 29	< 1600	< -0.075	
TZM5226	3.3	20	0.25	< 25	1	< 28	< 1600	< -0.070	
TZM5227	3.6	20	0.25	< 15	1	< 24	< 1700	< -0.065	
TZM5228	3.9	20	0.25	< 10	1	< 23	< 1900	< -0.060	
TZM5229	4.3	20	0.25	< 5	1	< 22	< 2000	< ± 0.055	
TZM5230	4.7	20	0.25	< 5	2	< 19	< 1900	< ± 0.030	
TZM5231	5.1	20	0.25	< 5	2	< 17	< 1600	< ± 0.030	
TZM5232	5.6	20	0.25	< 5	3	< 11	< 1600	< +0.038	
TZM5233	6	20	0.25	< 5	3.5	< 7	< 1600	< +0.038	
TZM5234	6.2	20	0.25	< 5	4	< 7	< 1000	< +0.045	
TZM5235	6.8	20	0.25	< 3	5	< 5	< 750	< +0.050	
TZM5236	7.5	20	0.25	< 3	6	< 6	< 500	< +0.058	
TZM5237	8.2	20	0.25	< 3	6.5	< 8	< 500	< +0.062	
TZM5238	8.7	20	0.25	< 3	6.5	< 8	< 600	< +0.065	
TZM5239	9.1	20	0.25	< 3	7	< 10	< 600	< +0.068	
TZM5240	10	20	0.25	< 3	8	< 17	< 600	< +0.075	
TZM5241	11	20	0.25	< 2	8.4	< 22	< 600	< +0.076	
TZM5242	12	20	0.25	< 1	9.1	< 30	< 600	< +0.077	
TZM5243	13	9.5	0.25	< 0.5	9.9	< 13	< 600	< +0.079	
TZM5244	14	9	0.25	< 0.1	10	< 15	< 600	< +0.082	
TZM5245	15	8.5	0.25	< 0.1	11	< 16	< 600	< +0.082	
TZM5246	16	7.8	0.25	< 0.1	12	< 17	< 600	< +0.083	
TZM5247	17	7.4	0.25	< 0.1	13	< 19	< 600	< +0.084	
TZM5248	18	7	0.25	< 0.1	14	< 21	< 600	< +0.085	
TZM5249	19	6.6	0.25	< 0.1	14	< 23	< 600	< +0.086	
TZM5250	20	6.2	0.25	< 0.1	15	< 25	< 600	< +0.086	
TZM5251	22	5.6	0.25	< 0.1	17	< 29	< 600	< +0.087	
TZM5252	24	5.2	0.25	< 0.1	18	< 33	< 600	< +0.088	
TZM5253	25	5	0.25	< 0.1	19	< 35	< 600	< +0.089	
TZM5254	27	4.6	0.25	< 0.1	21	< 41	< 600	< +0.090	
TZM5255	28	4.5	0.25	< 0.1	21	< 44	< 600	< +0.091	
TZM5256	30	4.2	0.25	< 0.1	23	< 49	< 600	< +0.091	
TZM5257	33	3.8	0.25	< 0.1	25	< 58	< 700	< +0.092	
TZM5257	36	3.4	0.25	< 0.1	27	< 70	< 700	< +0.092 < +0.093	
TZM5259	39	3.2	0.25	< 0.1	30	< 80	< 800	< +0.093 < +0.094	
TZM5260	43	3.2	0.25	< 0.1	33	< 93	< 900	< +0.094 < +0.095	
TZM5261	47	2.7	0.25	< 0.1	36	105	< 1000	< +0.095	
TZM5262	51	2.7	0.25	< 0.1	39	125	< 1100	< +0.095 < +0.096	
TZM5263	56	2.2	0.25	< 0.1	43	150	< 1300	< +0.096 < +0.096	
TZM5264	60	2.2	0.25		43	170	< 1400	< +0.096 < +0.097	
TZM5264 TZM5265	62	2.1	0.25	< 0.1	46	170	< 1400	< +0.097 < +0.097	
TZM5266	68 75	1.8	0.25	< 0.1	52 56	230	< 1600	< +0.097	
TZM5267	75	1.7	0.25	< 0.1	56	270	< 1700	< +0.098	

Note

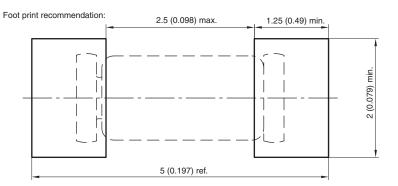
 $^{^{(1)}}$ Based on DC measurement at thermal equilibrium; case temperature maintained at 30 $^{\circ}$ C \pm 2 $^{\circ}$ C

Vishay Semiconductors

PACKAGE DIMENSIONS in millimeters (inches): MiniMELF (SOD-80)



^{*} The gap between plug and glass can be either on cathode or anode side



Document no.:6.560-5005.01-4 Rev. 8 - Date: 07.June.2006 96 12070



Legal Disclaimer Notice

Vishay

Disclaimer

ALL PRODUCT, PRODUCT SPECIFICATIONS AND DATA ARE SUBJECT TO CHANGE WITHOUT NOTICE TO IMPROVE RELIABILITY, FUNCTION OR DESIGN OR OTHERWISE.

Vishay Intertechnology, Inc., its affiliates, agents, and employees, and all persons acting on its or their behalf (collectively, "Vishay"), disclaim any and all liability for any errors, inaccuracies or incompleteness contained in any datasheet or in any other disclosure relating to any product.

Vishay makes no warranty, representation or guarantee regarding the suitability of the products for any particular purpose or the continuing production of any product. To the maximum extent permitted by applicable law, Vishay disclaims (i) any and all liability arising out of the application or use of any product, (ii) any and all liability, including without limitation special, consequential or incidental damages, and (iii) any and all implied warranties, including warranties of fitness for particular purpose, non-infringement and merchantability.

Statements regarding the suitability of products for certain types of applications are based on Vishay's knowledge of typical requirements that are often placed on Vishay products in generic applications. Such statements are not binding statements about the suitability of products for a particular application. It is the customer's responsibility to validate that a particular product with the properties described in the product specification is suitable for use in a particular application. Parameters provided in datasheets and / or specifications may vary in different applications and performance may vary over time. All operating parameters, including typical parameters, must be validated for each customer application by the customer's technical experts. Product specifications do not expand or otherwise modify Vishay's terms and conditions of purchase, including but not limited to the warranty expressed therein.

Except as expressly indicated in writing, Vishay products are not designed for use in medical, life-saving, or life-sustaining applications or for any other application in which the failure of the Vishay product could result in personal injury or death. Customers using or selling Vishay products not expressly indicated for use in such applications do so at their own risk. Please contact authorized Vishay personnel to obtain written terms and conditions regarding products designed for such applications.

No license, express or implied, by estoppel or otherwise, to any intellectual property rights is granted by this document or by any conduct of Vishay. Product names and markings noted herein may be trademarks of their respective owners.

X-ON Electronics

Largest Supplier of Electrical and Electronic Components

Click to view similar products for Zener Diodes category:

Click to view products by Vishay manufacturer:

Other Similar products are found below:

RKZ13B2KG#P1 DL5234B 1N4682 1N4691 1N4693 1N4732A 1N4733A-TR 1N4736A 1N4750A 1N4759ARL 1N5241B 1N5365B

1N5369B 1N747A 1N959B 1N964B 1N966B 1N968B 1N972B NTE149A NTE5116A NTE5121A NTE5147A NTE5152A NTE5155A

NTE5164A JANS1N4974US 1N4692 1N4700 1N4702 1N4704 1N4711 1N4714 1N4737A 1N4745ARL 1N4752A 1N4752ARL

1N4760ARL 1N5221B 1N5236B 1N5241BTR 1N5242BTR 1N5350B 1N5352B 1N961BRR1 1N964BRL RKZ5.1BKU#P6

3SMAJ5950B-TP 3SMBJ5925B-TP TDZTR24