


## Silicon PIN Photodiode



#### **DESCRIPTION**

VEMD5510CF is a high speed and high sensitive PIN photodiode. It is a low profile surface-mount device (SMD) including the chip with a 7.5 mm<sup>2</sup> sensitive area detecting visible light much like the human eye. The diode has its peak sensitivity at 540 nm and a low capacitance.

#### **FEATURES**

- Package type: surface-mount
- · Package form: top view
- Dimensions (L x W x H in mm): 5 x 4 x 0.9
- Radiant sensitive area (in mm<sup>2</sup>): 7.5
- Supression filter for infrared radiation
- Fast response times
- Angle of half sensitivity:  $\varphi = \pm 65^{\circ}$
- Floor life: 72 h, MSL 4, according to J-STD-020
- Material categorization: for definitions of compliance please see <a href="https://www.vishay.com/doc?99912">www.vishay.com/doc?99912</a>





ROHS COMPLIANT

FREE GREEN

## **APPLICATIONS**

- Wearables
- · Optical heart rate monitoring
- Ambient light sensors

PRODUCT SUMMARY				
COMPONENT	I <sub>ra</sub> (μΑ)	φ <b>(°)</b>	λ <sub>0.5</sub> (nm)	
VEMD5510CF	0.25	± 65	440 to 620	

#### Note

· Test conditions see table "Basic Characteristics"

ORDERING INFORMATION				
ORDERING CODE	PACKAGING	REMARKS	PACKAGE FORM	
VEMD5510CF	Tape and reel	MOQ: 1000 pcs, 1000 pcs/reel	Top view	
VEMD5510CF-GS15	Tape and reel	MOQ: 5000 pcs, 5000 pcs/reel	Top view	

### Note

· MOQ: minimum order quantity

<b>ABSOLUTE MAXIMUM RATINGS</b> (T <sub>amb</sub> = 25 °C, unless otherwise specified)					
PARAMETER	TEST CONDITION	SYMBOL	VALUE	UNIT	
Reverse voltage		V <sub>R</sub>	20	V	
Power dissipation	T <sub>amb</sub> ≤ 25 °C	P <sub>V</sub>	215	mW	
Junction temperature		Tj	110	°C	
Operating temperature range		T <sub>amb</sub>	-40 to +100	°C	
Storage temperature range		T <sub>stg</sub>	-40 to +100	°C	
Soldering temperature	According to reflow solder profile Fig. 8	T <sub>sd</sub>	260	°C	
Thermal resistance junction-to-ambient		R <sub>thJA</sub>	350	K/W	
ESD safety HBM	± 2000 V, 1.5 kΩ, 100 pF, 3 pulses	ESD <sub>HBM</sub>	≥ 2	kV	



#### www.vishay.com

# Vishay Semiconductors

<b>BASIC CHARACTERISTICS</b> (T <sub>amb</sub> = 25 °C, unless otherwise specified)						
PARAMETER	TEST CONDITION	SYMBOL	MIN.	TYP.	MAX.	UNIT
Forward voltage	I <sub>F</sub> = 50 mA	V <sub>F</sub>	-	0.9	1.3	V
Breakdown voltage	I <sub>R</sub> = 100 μA, E = 0	V <sub>(BR)</sub>	20	-	-	V
Reverse dark current	V <sub>R</sub> = 10 V, E = 0	I <sub>ro</sub>	-	0.2	10	nA
Diode capacitance	V <sub>R</sub> = 0 V, f = 1 MHz, E = 0	C <sub>D</sub>	-	80	-	pF
	V <sub>R</sub> = 3 V, f = 1 MHz, E = 0	C <sub>D</sub>	-	30	40	pF
Open circuit voltage	E <sub>V</sub> = 100 lx, CIE illuminant A	Vo	-	210	-	mV
Temperature coefficient of Vo	E <sub>V</sub> = 100 lx, CIE illuminant A	TK <sub>Vo</sub>	-	-2.3	-	mV/K
Short circuit current	E <sub>V</sub> = 100 lx, CIE illuminant A	l <sub>k</sub>	-	0.25	-	μΑ
Daviera l'alat avenuent	$E_e = 0.2 \text{ mW/cm}^2, \lambda = 525 \text{ nm}, V_R = 5 \text{ V}$	I <sub>ra</sub>	1.35	2.1	3.05	μΑ
Reverse light current	$E_V = 100 \text{ lx}$ , CIE illuminant A, $V_R = 5 \text{ V}$	I <sub>ra</sub>	0.16	0.25	0.39	μΑ
Angle of half sensitivity		φ	-	± 65	-	0
Wavelength of peak sensitivity		$\lambda_{p}$	-	540	-	nm
Range of spectral bandwidth		λ <sub>0.5</sub>	-	440 to 620	-	nm
Rise time	$V_R = 5 \text{ V}, R_L = 50 \Omega, \lambda = 525 \text{ nm}$	t <sub>r</sub>	-	40	-	ns
Fall time	$V_R = 5 \text{ V}, \ R_L = 50 \ \Omega, \ \lambda = 525 \text{ nm}$	t <sub>f</sub>	-	30	-	ns

## **BASIC CHARACTERISTICS** (T<sub>amb</sub> = 25 °C, unless otherwise specified)

Basic characteristics graphs to be extended to 110 °C ambient temperatures where applicable.

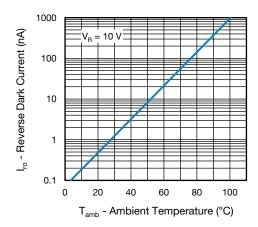


Fig. 1 - Reverse Dark Current vs. Ambient Temperature

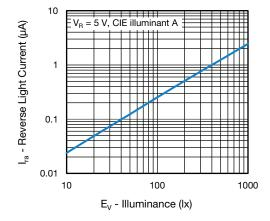


Fig. 2 - Reverse Light Current vs. Irradiance



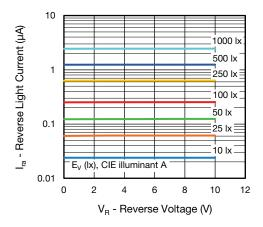


Fig. 3 - Reverse Light Current vs. Reverse Voltage

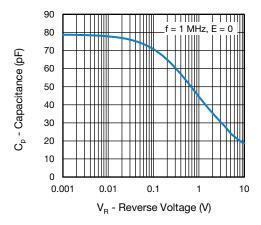


Fig. 4 - Diode Capacitance vs. Reverse Voltage

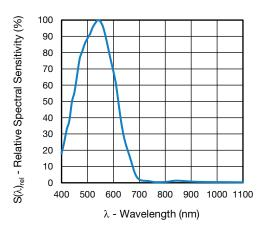


Fig. 5 - Relative Spectral Sensitivity vs. Wavelength

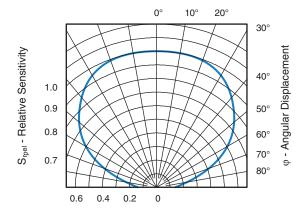
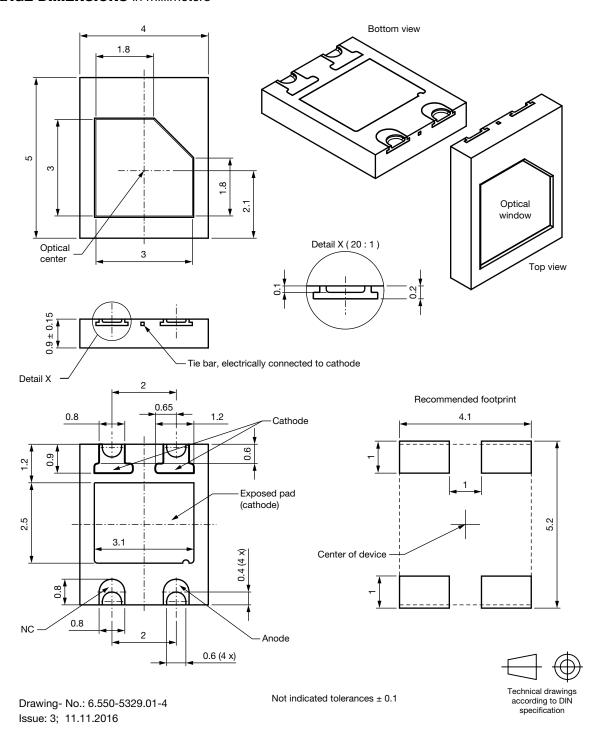


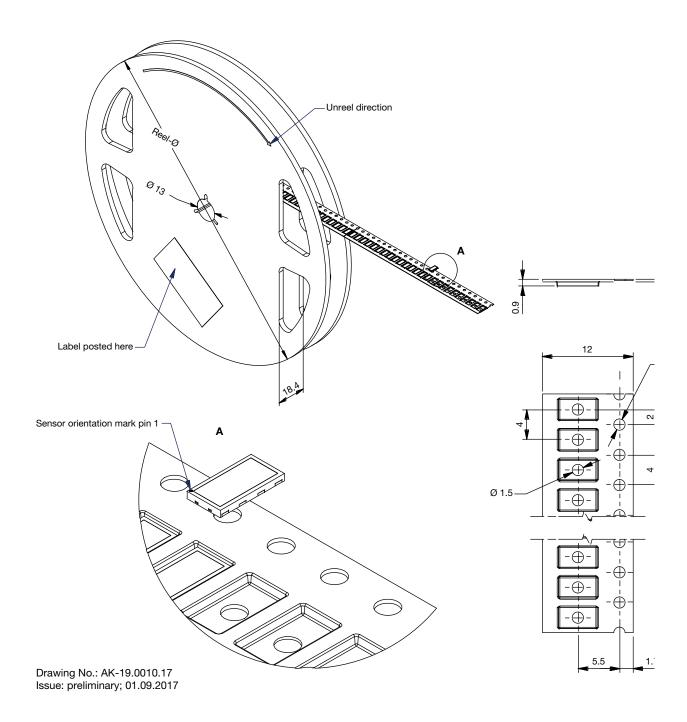
Fig. 6 - Relative Sensitivity vs. Angular Displacement



#### **PACKAGE DIMENSIONS** in millimeters



### TAPE AND REEL DIMENSIONS in millimeters





### **SOLDER PROFILE**

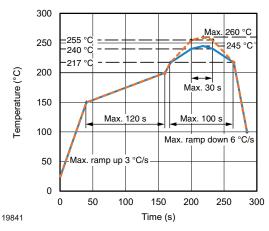


Fig. 7 - Lead (Pb)-free Reflow Solder Profile According to J-STD-020D

#### **DRYPACK**

Devices are packed in moisture barrier bags (MBB) to prevent the products from moisture absorption during transportation and storage. Each bag contains a desiccant.

#### **FLOOR LIFE**

Time between soldering and removing from MBB must not exceed the time indicated in J-STD-020:

Moisture sensitivity: level 4

Floor life: 72 h

Conditions:  $T_{amb}$  < 30 °C, RH < 60 %

#### **DRYING**

In case of moisture absorption devices should be baked before soldering. Conditions see J-STD-020 or recommended conditions:

192 h at 40 °C (+ 5 °C), RH < 5 %

or

96 h at 60 °C (+ 5 °C), RH < 5 %.



## **Legal Disclaimer Notice**

Vishay

## **Disclaimer**

ALL PRODUCT, PRODUCT SPECIFICATIONS AND DATA ARE SUBJECT TO CHANGE WITHOUT NOTICE TO IMPROVE RELIABILITY, FUNCTION OR DESIGN OR OTHERWISE.

Vishay Intertechnology, Inc., its affiliates, agents, and employees, and all persons acting on its or their behalf (collectively, "Vishay"), disclaim any and all liability for any errors, inaccuracies or incompleteness contained in any datasheet or in any other disclosure relating to any product.

Vishay makes no warranty, representation or guarantee regarding the suitability of the products for any particular purpose or the continuing production of any product. To the maximum extent permitted by applicable law, Vishay disclaims (i) any and all liability arising out of the application or use of any product, (ii) any and all liability, including without limitation special, consequential or incidental damages, and (iii) any and all implied warranties, including warranties of fitness for particular purpose, non-infringement and merchantability.

Statements regarding the suitability of products for certain types of applications are based on Vishay's knowledge of typical requirements that are often placed on Vishay products in generic applications. Such statements are not binding statements about the suitability of products for a particular application. It is the customer's responsibility to validate that a particular product with the properties described in the product specification is suitable for use in a particular application. Parameters provided in datasheets and / or specifications may vary in different applications and performance may vary over time. All operating parameters, including typical parameters, must be validated for each customer application by the customer's technical experts. Product specifications do not expand or otherwise modify Vishay's terms and conditions of purchase, including but not limited to the warranty expressed therein.

Except as expressly indicated in writing, Vishay products are not designed for use in medical, life-saving, or life-sustaining applications or for any other application in which the failure of the Vishay product could result in personal injury or death. Customers using or selling Vishay products not expressly indicated for use in such applications do so at their own risk. Please contact authorized Vishay personnel to obtain written terms and conditions regarding products designed for such applications.

No license, express or implied, by estoppel or otherwise, to any intellectual property rights is granted by this document or by any conduct of Vishay. Product names and markings noted herein may be trademarks of their respective owners.

# **X-ON Electronics**

Largest Supplier of Electrical and Electronic Components

Click to view similar products for Photodiodes category:

Click to view products by Vishay manufacturer:

Other Similar products are found below:

LTR-526AD OED-SP-7L LTR-536AB LTR-743DBM1-TA 67-21SYGC-S349-TR8 SFH 2200 A01 HFD3081-108-XBA BPW 34 S E9601
SFH 2713 SFH 2703 LTR-546AD BPV23FL BPW 34 FAS BPW 34 FS IG17X1000S4I IG22X250S4I VTD205H VTD205KH
VTP1232FH VTP4085H SFH 2400 OP913WSL OPF794 PD70-01C/TR7 LTR-536AD VTP8651H VTD206KH VTB1013H BPV23NF
OP905 LTR-516AD BPW 34 FS-Z VTD34FH QSB34CGR SFH 2500 FA PD15-22C/TR8 VEMD5510C SFH 2200 VEMD5510CF
SAH230M SAH230M2 SAH500M2 MTAPD-07-010 BP 104 FS BPV22F-AS12 BPW 21 BPW 34 SR-Z BPX 65 HSDL-5400#011 BPW
34 FASR