

LTH5MM12V Series 5mm (T-1 3/4) Through Hole LED Built in Resistor for 12VDC



LTH5MM12VFR4400 - White Water-Clear T-1 3/4 (5 mm) LED











Applications

- Automotive
- Indoor and Outdoor Indication
- Industrial
- Appliances and Consumer Equipments
- Storage Servers

- Boats
- Railway
- Electronic Devices
- Residential and Landscape Lighting
- Infrastructure

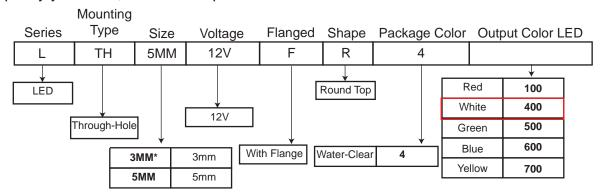
Key Features

- Made with InGaN (White)
- Through-hole technology
- Integrated resistor for 12VDC operation
- With Flange
- Water-Clear Lens
- LED Bulb Size: 5mm (T-1 3/4), also available in 3mm (T-1)

- RoHS and REACH Compliant
- High-Brightness LED
- Available in 5 colors (red, green, white, blue and yellow)
- Viewing Angle: 16° (red, green, yellow)
 and 20° (blue, white)
- Moisture Sensitive Level (MSL): 2

Ordering Data

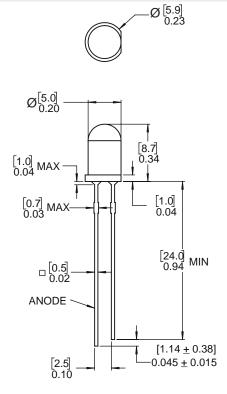
The LTH5MM12V Series is available in a range of standard features and options. To specify your LED, select one option from each column.



Part Numbers	Color
LTH5MM12VFR4100	Red
LTH5MM12VFR4400	White
LTH5MM12VFR4500	Green
LTH5MM12VFR4600	Blue
LTH5MM12VFR4700	Yellow

*For 3mm option, please consult LTH3MM12V Series' datasheet

Product Dimensions



Notes:

- 1. All dimensions are in [millimeters] inches.
- 2. Tolerance is $\pm [0.25]$ 0.01 unless otherwise noted.
- 3. The specifications, characteristics and technical data described in the datasheet are subject to change without prior notice.

Product Dimensions

ABSOLUTE MAXIMUM RATINGS

(Ta=25°C)

Parameter	Symbol	Ratings	Unit	
Peak Forward Current (duty 1/10 @ 1KHz)	IFP	100	mA	
Recommended Operating Current	IF(REC)	20	mA	
Power Dissipation	Po	85	mW	
Reverse Voltage	VR	5	V	
Electrostatic Discharge	ESD	200	V	
Operating Temperature Range	T _{OPR}	-40~+85	°C	
Storage Temperature Range	T _{STG}	-40~+100	°C	
Lead Soldering Temperature Range 1.6mm (1/16 inch) from body	T _{SOL}	260°C for 5 seconds		

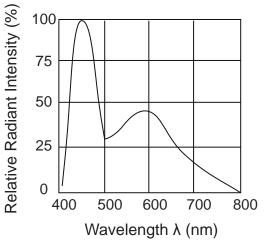
OPTICAL-ELECTRICAL CHARACTERISTICS

(Ta=25°C)

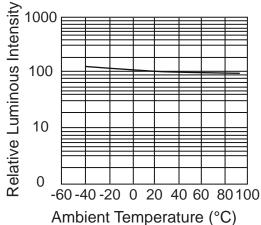
Parameter	Symbol	Test Condition	Min	Тур	Max	Unit
Luminous Intensity	lv	I _F =10mA	2200	5000	7300	mcd
Chromaticity Coordinates	Х			0.29		nm
	у			0.31		nm
Forward Voltage	VF		10	12	13	V
Viewing Angle	201/2			20		deg
Reverse Current	lR	V _R =5V			10	μA

Product Specifications

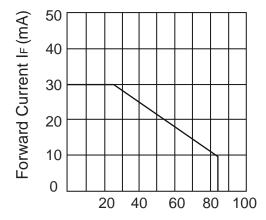
Typical Electrical-Optical Characteristic Curves



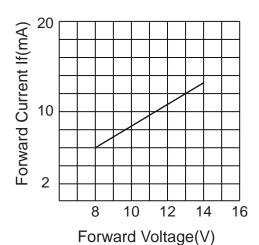
Relative Radient Intensity vs. Wavelength



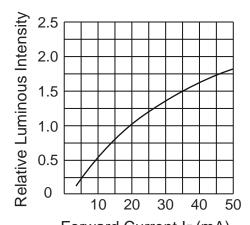
Relative Luminous Intensity vs. Ambient Temperature



Ambient Temperature (°C)
Forward Current Derating Curve



Forward Current vs. Forward Voltage



Forward Current IF (mA)
Relative Luminous Intensity
vs. Forward Current

Application Notes

1. Storage

The Storage Temperature and RH are: 5°C ~ 30°C, RH 60% or less.

We suggest our customers use our products within a year.

If the moisture absorbent material (silica gel) has faded away or the LEDs exceeded the storage time, bake treat more than 24 hours at 60°C ±5°C.

2. Electrostatic Discharge (ESD)

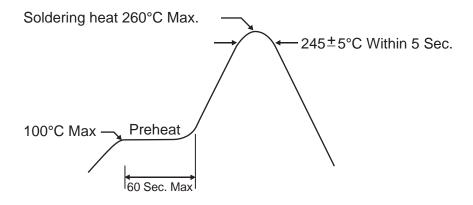
Static electricity or surge voltage will damage the LEDs.

Recommendations: Use a conductive wrist band or anti-electrostatic glove when handling these LEDs. All devices, equipment and machinery must be properly grounded.

Work tables, storage racks, etc. should be properly grounded. In the event of a manual working in process, make sure the devices are well protected from ESD at any time.

3. Recommended Soldering Condition

Soldering heat (DIP)

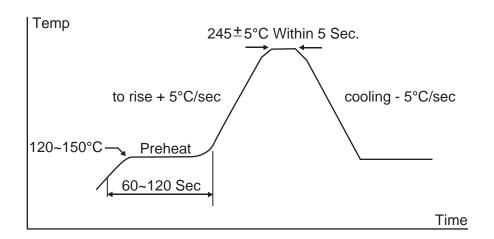


Temperature at tip of soldering iron: 350°C Max

Soldering time: $3 \sec \pm 1 \sec (\text{once only})$

Application Notes

4. Reflow Profile



Compliances and Approvals





X-ON Electronics

Largest Supplier of Electrical and Electronic Components

Click to view similar products for Standard LEDs - Through Hole category:

Click to view products by Visual Communications Company manufacturer:

Other Similar products are found below:

LTL-10254W LTL-1214A LTL-3251A LTL-4262N LTL-433P LTL-5234 LTL87HTBK LTW-87HD4B HLMP-EL30-PS0DD

1L0532V23G0TD001 NSPW500CS NTE30036 NTE30044 NTE30059 NTE3020 LD CQDP-1U3U-W5-1-K LO566UHR3-70G-A3

LP379PPG1C0G0300001 SLX-LX3044GD SLX-LX3044ID SLX-LX3044YD 1.90690.3330000 SSS-LX4673ID-410B 1L0532Y24I0TD001

264-7SYGD/S530-E2 HLMP-1301-G00FG HLMP1385 LTL-10224W LTL-1224A LTL-1234A LTL-2251AT LTL-403HR LTL-4222

LU7-E-B 4380H1 TLHY44K1L2 484-10SYGT/S530-E2 HLMP-3962-F0002 HLMP-GG15-R0000 323-2SURD/S530-A3 L53SRC/E-Z L-7679C1ZGC 4302T1-5V 4306D23 4363D1/5 WP1503SRC/J4 WP153GDT WP153YDT WP1543SGC WP1543SURC