

**<sup>120</sup> SERIES** 



The **120 Series** Silicone Oil-Based Thermal Joint Compound fills the minute air gap between mating surfaces with a grease-like material containing zinc oxide in a silicone oil carrier. It possesses an excellent thermal resistance of only 0.05°C/W for a 0.001 in. film with an area of one square inch. There is no measurable increase in case temperature of a mounted semiconductor on a heat sink after the 6-month stabilization period (Time versus Thermal Resistivity graph below).

CASE TO SINK (Ø <sub>CS</sub> ) WHEN THERMAL JOINT COMPOUNDS ARE USED						
	Mounting Torque in inch • pounds	Typical Thermal Resistance				
Case Style Characteristics	(N•M)	(°C/W)				
T0-3	8 (0.9)	0.09				
TO-66	9 (0.9)	0.14				
T0-220	8 (0.9)	0.50				
0.19 (4.8) stud x 0.44 (11.2) hex	15 (1.7)	0.16				
0.25 (6.4) stud x 0.69 (17.5) hex	30 (3.39)	0.10				
0.38 (9.7) stud x 1.06 (26.9) hex	75 (8.47)	0.07				
0.50 (12.7) stud x 1.06 (26.9) hex	125 (14.12)	0.07				
0.75 (19.1) stud x 1.25 (31.8) hex	600 (67.79)	0.052				

TYPICAL VALUES FOR THERMAL RESISTANCE,

C	}	1	2 П	2 IME Y	; EAR		4	1	5
0.04									
THERMAL RESISTANCE *CWATT CASE TO SINK 0.0 20 20 90	J								
ISTANCE 10 SINK 90'0	ſ					-			

120 SERIES - THERMAL JOINT COMPOUND					
Characteristic	Description				
Volume Resistivity	5 X 10e 14 ohm/cm				
Dielectric Strength	225 volts/mil				
Specific Gravity	2.1 min.				
Thermal Conductivity @ WC	0.735 W/(m)(K)				
	5.1(Btu) (in.)/(hr)(ft2)(°F)				
Thermal Resistivity (P)	56 (°C)(in.)/watt				
Bleed, % after 24 hrs @ 200°C	0.5				
Evaporation, % after 24 hrs @ 200°C	0.5				
Color	opaque white				
Shelf life	5 years				
Operating Temperature Range (°C)	-40/+200				

120 SERIES - ORDER GUIDE					
Series - P/N	Container Size				
120-SA 🔺	4 gram plastic pak				
120-2 🔺	2 oz (0.06 kg) jar				
120-5 🔺	5 oz (0.14 kg) tube				
120-8 🔺	8 oz (0.23 kg) jar				
120-80 🔺	5 lb (2.27 kg) can				
120-320	20 lb (9.08 kg) can				

## **126 SERIES**



The **126 Series** is a nontoxic, synthetic, ester-based (nonsilicone) Thermal Joint Compound with metal oxide fillers designed to enhance thermal performance characteristics of plastic and metal package devices exceeding that of silicone-based compounds. Solved are problems associated with contamination of wave solder baths and migration of silicone-based products.

Shelf life: 5 years.

126 SERIES THERMAL JOINT	126 SERIES THERMAL JOINT COMPOUND					
Characteristics	Description					
Appearance	Smooth, white homogeneous paste					
Solids Content, wt %	65% min					
Thermal Conductivity at 36°C = 4.8 (Btu)(in.)/(hr) (ft <sup>2</sup> ) (°F)	19.0 X 10e 4 cal/sec cm °C, min					
Interface Thermal Resistance	0.043°C/W TO-3 at 0.0008 thick film					
Bleed, 24 hrs at 200°C, wt%	0.09% max					
Evaporation, 24 hrs at 200°C, wt%	0.6 max					
Volume Resistivity	2.3 x 10e 12 ohms/cm					
Dielectric Strength	200 volts/mil					
Specific Gravity @ 60°F	2.93 (gm/cc)					
Penetration	280 to 320					
Operating Range	-40°C to 200°C					

126 SERIES - ORDER GUIDE					
Series - P/N Container Size					
126-2 🔺	2 oz (0.6 kg) jar				
126-4	4 oz (0.11 kg) tube				
126-4S	4 oz (0.11 kg) syringe				
126-5LB	5 lb (2.27 kg) can				



#### DeltaBond<sup>™</sup> 152



**DeltaBond<sup>™</sup> 152** adhesive is ideal for general cementing; thermally bonding semiconductors and components to chassis or heat sinks, while electrically isolating one from the other; fabricating heat sinks or thermal links; and for all permanent bonding of assemblies which require high thermally conductive interfaces. It produces a rigid, high strength bond to most materials when cured. **DeltaBond<sup>™</sup> 152** is available in bi-packs, kits, and quarts. Order one bottle of hardener A-4 or B-4 per one quart of **DeltaBond<sup>™</sup> 152** separately. Shelf life: 152KA 1 year, all others 2 years.

DELTABON	D™152		DELTA	30ND™152	
Characteristics	Harden	ier Type	Mixing Proportions and Working Properties		
Typical Properties Fully Cured	A4	B-4	Characteristics	A-4	B4
Thermal conductivity - W/(m) (°K)	0.836	0.908	Parts of hardener per 100 parts of resin by weight	7.5	3.5
(Btu) (in.)/(hr) (ft <sup>2</sup> ) (°F)	5.8	6.3	*Working Time - at 77°F	45 min	30 min
Thermal resistivity - (°C) (in.)watt	47	42	†Initial cure time 77°F	8 hrs	6 hrs
Bond shear strength 77°F 1 in. overlap - psi 125°F etched aluminum to	2,900 2,200	2,300 2,000	150°F 250°F	45 min 20 min	30 min 15 minn
etched aluminum 212°F	400	800	‡Post-cure time at a temp in °F	4 hrs @200°F	4 hrs @ 200°F
Heat distortion point - °F	130	225	‡Alternate room temp. aging	4 days	4 days
Minimum dielectric strength, v/mil, 0.125 in. sample	400	400	time at 77°F	,	- uujo
Max operation Continuous temp - °C Intermittent	65 100	150 190	Working consistency (77°F) Working viscosity (77°F) cps	viscous liquid 25,000	paste

	DELTABOND™152				
Madal		Ordering Guide - Resin a	and Hardener		
Model Number		Resin	Hardener		
Number	Part No.	Container	Part Number		
DeltaBond™ 152	152-1A 152-1B 152-KA 152-Q	Bi-Pack (1 oz) Bi-Pack (1 oz) Kit (7 oz Resin, 0.5 oz Hardener) 1 quart (4 lbs)	Included in PIN 152-1 A ("A-4") Type Included in P/N 152-1 B ("B-4") Type Included in P/N 152-KA A-4 (0.316 lb), B-4 (0.14 lb), (order 1 only)	All hardener part numbers A-4, B-4	

#### NOTES:

- \* Since the hardener/resin reaction is exothermic, it is important that batch size be matched to hardener speed. Working times given are for approximate batch sizes: A—200 gms, B—200 gms. Larger batch sizes will greatly reduce working time.
- \*\* For optimum electrical properties, dry parts for 15 minutes at 150°F (65°C) or 30 minutes at 75°F (24°C) to slowly evaporate the thinner and then final cure for 4 hours at 275°F (135°C).
- † After initial cure, material may be handled, removed from fixture, etc., but has not yet achieved full properties and should be room temperature aged or post-cured as shown to achieve full physical and electrical properties.
- + After initial cure, material may be brought to full physical and electrical properties during post-cure or may be room temperature aged for charted length of time to achieve same full properties.

The information contained herein is based on data believed to be reliable but we do not assume responsibility for accuracy. All such information is used at the customer's own risk, conditions of use being beyond our control.

# THERMAL INTERFACE MATERIAL DATA FOR T-SERIES AND S-SERIES

T-Series Thermal Tapes come double-sided, and can be attached at the factory. Clips or mechanical fasteners are not required when thermal tapes are used. Not to be used for electrical isolation.

Material	Thermal Resistivity Degc in. Watt	Thickness	Description	Manufacturer Reference
T-1	79	0.006	Thermal Tape	Chomerics T-405
T-2	55	0.0045	Thermal Tape	Adhesives Research Arclad 8223
T-3	28	0.009	Thermal Tape	Chomerics T-412
T-4	157	0.007	Thermal Tape	Chomerics T-410

#### S-Series Thermal Interface Material

come double-sided, and are applied at the factory only. They fill gaps due to surface roughness and flatness either under pressure or at temperature. These products also require mechanical fasteners. Not to be used for electrical isolation.

Material	Thermal Resistivity Degc in. Watt	Thickness	Description	Manufacturer Reference
S-3	25	0.005	Thermal Interface	Bergquist Q-pad 3
S-4	11	0.005	Thermal Interface	Bergquist softface
S-5	15	0.0055	Thermal Interface	Chomerics T-710
S-6	19	0.0052	Phase-Change Pad	Chomerics T-443
S-7	6	0.003	Tape a/Alum. Sub.	Power Devices AI-S (Thermstrate)
S-8	25	0.0065	Phase-Change Pad	Bergquist 2004



#### DeltaCast<sup>™</sup> 153



**DeltaCast™** 153 is a pourable casting resin having thermal expansion characteristics similar to aluminum and copper allowing assemblies to operate over a very wide temperature range. Ideal for encapsulating components and assemblies, this series' major advantages and uses include potted systems (virtually indestructible), protecting components and systems from moisture and contaminants, securing proprietary circuitry, mechanical support of devices, removal of heat from hot components and the assembly equalizing temperatures, and high voltage isolation. **DeltaCast™** 153 is available in quarts and gallons. Order one bottle of hardener A4 or B-4 per one quart of **DeltaCast™** 153 separately. Shelf life: 2 years.

DELTACAST	DELTACAST™153			ACAST™153		
Characteristics	Harder	ner Type	Mixing Proportions and Working Properties			
Typical Properties Fully Cured	A4	B-4	Characteristics	A-4	B4	
Thermal conductivity - W/(m) (°K)	0.836	0.908	Parts of hardener per 100 parts of resin by weight	7.5	3.5	
(Btu) (in.)/(hr) (ft <sup>2</sup> ) (°F)	5.8	6.3	*Working Time - at 77°F	45 min	30 min	
Thermal resistivity - (°C) (in.)watt	47	42	† Initial cure time 77°F	8 hrs	6 hrs	
Bond shear strength 77°F 1 in. overlap - psi 125°F etched aluminum to	2,500	1,900	150°F 250°F	45 min 20 min	30 min 15 minn	
etched aluminum 212°F	_	_	‡Post-cure time at a temp in °F	4 hrs @200°F	4 hrs @ 200°F	
Heat distortion point - °F	130	225	‡Alternate room temp. aging	4 days	4 days	
Minimum dielectric strength, v/mil. 0.125 in. sample	400	400	time at 77°F			
Max operation Continuous	65	150	Working consistency (77°F)	heavy liquid	viscous liquid	
temp - °C Intermittent	100	190	Working viscosity (77°F) cps	10,000	30,000	

		DELTACAST™153					
	Ordering Guide - Resin and Hardener						
Model		Resin	Hardener				
Number	Part No.	Container	Part Number	All hardener part			
DeltaCast™ 153	153-Q	1 quart (4 lbs)	A-4 (0.316 lb), B-4 (0.14 lb), (order 1 only)	numbers A-4, B-4			

## DeltaBond<sup>™</sup> 154



DeltaBond<sup>™</sup> 154 is a medium viscosity, aluminum-filled resin with the best thermal conductivity of this series. It is, however, neither a good electrical insulator nor conductor. Its principal application is that of a good thermal mechanical adhesive for applications such as bonding fins to base plates or structural mounting blocks or brackets to heat sinks. Shelf life: 2 years.

DELTABOND	DELTABOND™154			DELTABOND™154				
Characteristics	Harder	ner Type	Mixing Proportions and Working Properties					
Typical Properties Fully Cured	A4	B-4	Characteristics	A-4	B4			
Thermal conductivity - W/(m) (°K)	1.053	1.154	Parts of hardener per 100 parts of resin by weight	11.0	4.5			
(Btu) (in.)/(hr) (ft <sup>2</sup> ) (°F)	7.3	8.0	*Working Time - at 77°F	45 min	30 min			
Thermal resistivity - (°C) (in.)watt	37	34	† Initial cure time 77°F	8 hrs	6 hrs			
Bond shear strength 77°F 1 in. overlap - psi 125°F etched aluminum to	3,000 2,300	2,400 2,100	150°F 250°F	45 min 20 min	30 min 15 min			
etched aluminum 212°F	500	800	‡Post-cure time at a temp in °F	4 hrs @200°F	4 hrs @ 200°F			
Heat distortion point - °F	130	225	‡Alternate room temp. aging	4 days	4 days			
Minimum dielectric strength, v/mil, 0.125 in. sample	NA*	NA*	time at 77°F	, ,	,			
Max operation Continuous	65	150	Working consistency (77°F)	viscous liquid	paste			
temp - °C Intermittent	100	190	Working viscosity (77°F) cps	25,000				

	DELTABOND™154						
Madal		Ordering Guide - Resin and Hardener					
Model Number	Resin		Hardener				
Multiber	Part No.	Container	Part Number	All hardener part			
DeltaBond <sup>™</sup> 154	154-Q	1 quart (2.5 lbs)	A-4 (0.316 lb), B-4 (0.14 lb), (order 1 only)	numbers A-4, B-4			



#### DeltaBond<sup>™</sup> 155



DeltaBond<sup>™</sup> 155 is an epoxy adhesive formulated for use within the semiconductor industry. An easy to mix spread thixotropic paste, it offers high heat transfer, low shrinkage, and a coefficient of thermal expansion comparable to that of copper and aluminum. This adhesive is principally used to form thermally conductive joints in fabricated heat sinks and between heat sinks and power devices. When used to bond semiconductors to heat sinks, it also serves as an electrical insulator. Its strong bond to a wide variety of substrates resists severe temperature cycling. DeltaBond<sup>™</sup> 155 is only available in kit size. Simply squeeze out equal lengths and mix to uniform color. Shelf life: 1 year.

DELTABOND™1	DELTABOND™155						
Characteristics	Hardener Type	Mixing Proportions and Working Properties					
	DeltaBond <sup>™155</sup>	Parts of hardene	by volume 100				
Typical Properties Fully Cured		*Working Time - at 77°F			90 min		
Thermal conductivity - W/(m) (°K) (Btu) (in.)/(hr) (ft²) (°F)	0.836 5.8	†Initial cure time		8 hrs 45 min 20 min			
Thermal resistivity - (°C) (in.)watt	47	‡Post-cure time	in °F	4 hrs @ 200°F			
Bond shear strength 77°F	, , , , ,		‡Alternate room temp. aging time at 77°F				
1 in. overlap - psi 125°F	—	Working consiste	ency (77°F	)	paste		
etched aluminum to etched aluminum 212°F	_	Working viscosit	y (77°F) cj	ps	paste		
Heat distortion point - °F	130			DELTABOND™154			
Minimum dielectric strength, v/mil, 0.125 in. sample	400	Model Ordering Guide - Resin and Harden			-		
Max operation Continuous	65	Number		Resin	Hardener		
temp - °C Intermittent	100		Part No.	Container	Part Number		
		DeltaBond <sup>™</sup> 155	155	Kit (3 oz resin, 3 oz hardener)	Included in P/N 155		

#### DeltaBond<sup>™</sup> 156



**DeltaBond™ 156** Thermally Conductive Adhesive is a modified acrylic adhesive designed for permanent mounting on components where heat must be effectively transmitted. Recommended for electromechanical assemblies to bond components and dissipate heat, it replaces mechanical fasteners and compressible pads, silicone grease, and epoxies; eliminates air entrapment, and other variables related to epoxy mixing. This soft paste requires no mixing and flows easily to allow thin bond lines. Primer activated, cure begins upon assembly. DeltaBond<sup>™</sup> Activator fixtures at room temperature in less than 5 minutes. Full strength is developed in 4 to 12 hours and fillets become dry to the touch in 24 hours. It is not recommended to use this durable adhesive without the use of DeltaBond<sup>™</sup> Activator. **DeltaBond<sup>™</sup> 156** is available in kit size; order 156-K (25 ml Syringe and Activator Kit). Shelf life: 1 year.

DELTABOND™156						
Characteristics	Description					
Typical Properties Fully Cured						
Test	Results	ASTM				
Temperature Range	-65 to 300°F (-54 to 149°C) 300°F to (177°C) Intermittent					
Tensile Strength, at break Modulus Elongation, at break Outgassing	2360 psi 233,000 psi 7.75% 2.5% TLM 0.05% CVCM	D638 D638 D638 E595				
Coefficient of Thermal Expansion Tensile Shear Thermal Conductivity, K (absolute at 86°F (30°C)	7.1 x 10e -4 (cm/cm°C) 2500psi 3.47 Btu x in./hr ft² °F (0.50 W/m °C)	D1002				

Note: The absolute thermal conductivity test was developed

specifically for measuring thermal properties of thin film adhesive bonds.

DELTABOND™156						
Typical Electrical Properties						
Test	ASTM					
Dielectric Strength	220 volts/mil	D149				
Dielectric Constant, 77°F (25°C)		D150				
100 Hz	14.92					
1000 Hz	14.26					
1MM Hz	12.34					
Dissipaton Factor, 77°F (25°C)		D150				
100 Hz	0.05					
1000 Hz	0.03					
1MM Hz	0.06					
Volume Resistivity	5.2x10e 11 (ohms-cm)	D257				
Surface Resistivity	8.6 x 10e 13 (ohms)	D257				

Note: DeltaBond<sup>™</sup> Thermally Conductive Adhesive-High Strength contains a metallic filler which, in certain applications, may have an effect on electrical properties. Therefore, test each particular application to ensure that electrical properties are as required.

Model	DELTABOND™156							
Number		Ordering Guide - Resin and Hardener						
		Resin Hardener						
	Part No.	Container	Part Number					
DeltaBond <sup>™</sup> 156	156-K	Resin Kit Hardener Syringe - 0.85 fl oz - 25 ml - 2 oz net/0.44 oz fl contents bottle -12ml	Included in kit hardener with brush applicator - 4.2 oz total wt/kt					

\* Since the hardener/resin reaction is exothermic, it is important that batch size be matched to hardener speed. Working times given are for approximate batch sizes: A—200 gms, B—200 gms. Larger batch sizes will greatly reduce working time.

After initial cure, material may be handled, removed from fixture, etc., but has not yet achieved full properties and should be room temperature aged or post-cured as shown to achieve full physical and electrical properties.

‡ After initial cure, material may be brought to full physical and electrical properties during post-cure or may be room temperature aged for charted length of time to achieve same full properties.

The information contained herein is based on data believed to be reliable but we do not assume responsibility for accuracy. All such information is used at the customer's own risk, conditions of use being beyond our control.



175 SERIES

### THERMAL COMPOUNDS, ADHESIVES AND INTERFACE MATERIALS 173/174 SERIES DeltaPads™ Thermally Conductive Insulators



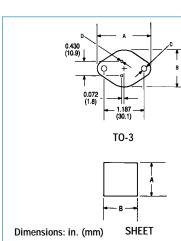
The 173, 174, and 175 Series are highly efficient thermally conductive insulators designed for semi conductor interface to heat sinks. Their properties eliminate messy concerns associated with thermal greases. DeltaPads™ Thermally Conductive Insulators Greaseless Thermally Conductive Kapton® Reinforced Insulators

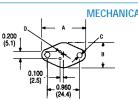
TO-3, TO-66, TO-220,DO-4, DO-5 SHEET

Characteristics	DeltaPads™ 173-7 Series	DeltaPads™ 173-9 Series	DeltaPads™ 174-9 Series	Kapton <sup>®</sup> 175-6 Series	Test Method
Material Thickness	0.007 in.	0.009 in.	0.009 in.	0.006 in.	Micrometer
Color	Gray	Gray	Tan	Gray	Visual
Tear Strength, Ib/in. Typical	100	100	100	100	ASTM 0624
Volume Resistivity, megohm-cm, Minimum Normal	1.0 x 10e 9	1.0 x 10e 9	1.0 x 10e 13	1 x 10e 13	ASTM D257
Breakdown Voltage, Minimum	4,000	5,000	5,000	6,000	ASTM 0149
Dielectric Constant at 60 Hz and 100 V Maximum	2.70	2.40	2.50	5.5 @ 1,000 Hz	ASTM D 150
Continuous Use Temperature, °C	-60/+200	-60/+200	-60/+200	-60/+200	-
Thermal Conductivity, cal/cm sec. °C, Minimum	3 x 10e -3	3 x 10e -3	1 x 10e -2	1.2 x 10e -3	-
Thermal Resistance (TO-3), 1 in. <sup>2</sup> °C/W	0.33	0.50	0.25	0.40	-
Recommended Mounting Pressure, lb/in. <sup>2</sup>	350/550	350/550	350/550	350/550	Formula*

\*P (pressure in psi) = T (torque [in.-lb] x N (number of fasteners) 0.2 x D (Thread Dia) x A (contact surface area square inches)

173 Ser	-	173-9 Series	174-9 Series	175-6 Series	Mechanical Dimensions in. (mm)				
No Adhesive	Adhesive Backing	No Adhesive	No Adhesive	Greaseless	А	В	С	D	Case Style
173-7-210P	-	173-9-210P	174-9-210P	175-6-210P	0.687 (17.4)	0.562 (14.3)	0.218 (5.5)	0.125 (3.2)	TO-220
173-7-220P	-	173-9-220P	174-9-220P	175-6-220P	0.710 (18-0)	0.500 (12.7)	0.160 (4.1)	0.141 (3.6)	TO-220
173-7-230P	-	173-9-230P	174-9-230P	175-6-230P	0.750 (19.1)	0.500 (12.7)	0.187 (4.8)	0.125 (3.2)	TO-220
173-7-240P	173-7-240A	173-9-240P	174-9-240P	175-6-240P	0.750 (19.1)	0.500 (12.7)	0.187 (4.8)	0.147 (3.7)	TO-220
173-7-250P	-	173-9-250P	174-9-250P	175-6-250P	0.865 (22.0)	0.650 (16.5)	0.205 (5.2)	0.140 (3.6)	TO-220
_	-	-	-	175-6-260P	1.000 (25.4)	0.750 (19.1)	0.320 (8.1)	0.141 (3.6)	TO-220
_	-	173-9-280P	-	175-6-280P	0.860 (21.8)	0.740 (18.8)	0.200 (5.1)	0.160 (4.1)	TO-220
173-7-290P	-	173-9-290P	-	-	0.855 (21.7)	0.630 (16.0)	0.230 (5.8)	0.093 (2.4)	TO-220
173-7-310P	-	173-9-310P	174-9-310P	175-6-310P	1.593 (40.5)	1.100 (27.9)	0.156 (4.0)	0.062 (1.6)	TO-3
173-7-320P	173-7-320A	173-9-320P	174-9-320P	175-6-320P	1.650 (41.9)	1.140 (29.0)	0.122 (3.1)	0.062 (1.6)	TO-3
173-7-330P		173-9-330P	174-9-330P	175-6-330P	1.650 (41.9)	1.140 (29.0)	0.140 (3.6)	0.093 (3.4)	TO-3
173-7-340P	-	173-9-340P	-	175-6-340P	1.780 (45.2)	1.250 (31.8)	0.140 (3.6)	0.093 (3.4)	TO-3
173-7-350P	-	173-9-350P	-	-	1.563 (39.7)	1.050 (26.7)	0.140 (3.6)	0.080 (2.0)	TO-3
173-7-410P	-	173-9-410P	174-9-410P	175-6-410P	0.625 (15.9)OD	0.200 (5.1)ID	N/A	N/A	DO-4, DO-5
173-7-510P	-	173-9-510P	174-9-510P	175-6-510P	0.800 (20.3)OD	0.260 (6.6)ID	N/A	N/A	D0-4, D0-5
173-7-520P	-	173-9-520P	174-9-520P	175-6-520P	1.000 (25.4)OD	0.260 (6.6)ID	N/A	N/A	DO-4, DO-5
173-7-610P	-	173-9-610P	174-9-610P	175-6-610P	1.312 (33.3)	0.762 (19.4)	0.140 (3.6)	0.062(1.6)	TO-66
173-7-710P	-	173-9-710P	-	175-6-710P	0.360 (9.14)OD	0.200 (5.1)ID	0.040 (1.0)	-	TO-5
_	-	173-9-810P	-	175-6-810P	2.000 (50.8)	0.750 (19.1)	0.187 (4.3)	0. 125 (3.8)DIA	TO-220
_	-	173-9-820P	-	175-6-820P	4.000 (101.6)	0.750 (19.1)	0.187 (4.3)	0. 125 (3.8)DIA	TO-220
	_	173-9-910P	-	-	1.000 (25.4)	0.500 (12.7)	0.200 (5.1)	0.141 (3.6)	TO-66
173-7-66P	173-7-66A	173-9-66P	174-9-66P	175-6-66P	6.000 (152.4)	6.000 (152.4)	N/A	N/A	SHEET
173-7-1212P	173-7-1212A	173-9-1212P	174-9-1212P	-	12.000 (304.8)	12.000 (304.8)	N/A	N/A	SHEET
-	-	-	-	175-6-1311P	13.000 (330.2)	11.000 (279.4)	N/A	N/A	SHEET





TO-66

C (4 PLCS)

TO-5

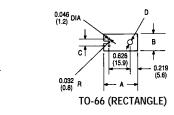


0.250 R (5.2) TYPE 250 ONLY

TO-220







▲ Normally stocked

**DUAL TO-220** 

0.25

# **X-ON Electronics**

Largest Supplier of Electrical and Electronic Components

Click to view similar products for Thermal Interface Products category:

Click to view products by Wakefield manufacturer:

Other Similar products are found below :

 63072-2-4013
 64442-1-7612
 FGN80-2
 PFM-172-60
 95778-1-5171
 A-40
 ACDIN4001-01-S
 APA502-80-001
 188761F00000G
 95779-1 

 5171
 9601-7
 9614-2-4013
 189790F00000
 189951F00000G
 2103-4-7320
 CN9565-000
 31570-2-4013
 LZ24-1
 4103G
 450-20-0025

 5300AC
 1.500G
 53-77-13ACG
 450-20-0017
 4949G
 08121
 08133
 08151
 08188
 08196
 10637-4-1040
 54476-2-4013
 71883-2-4053

 188651F00000G
 64445-1-7612
 66786-4-7320
 TP0001
 4952G
 4860
 450-20-0148
 88601-2-2929
 SC80-W2
 09450-M45
 09362-M45

 V6516C
 A17713-05
 A17690-06
 A17690-05
 A17690-03
 A17775-05